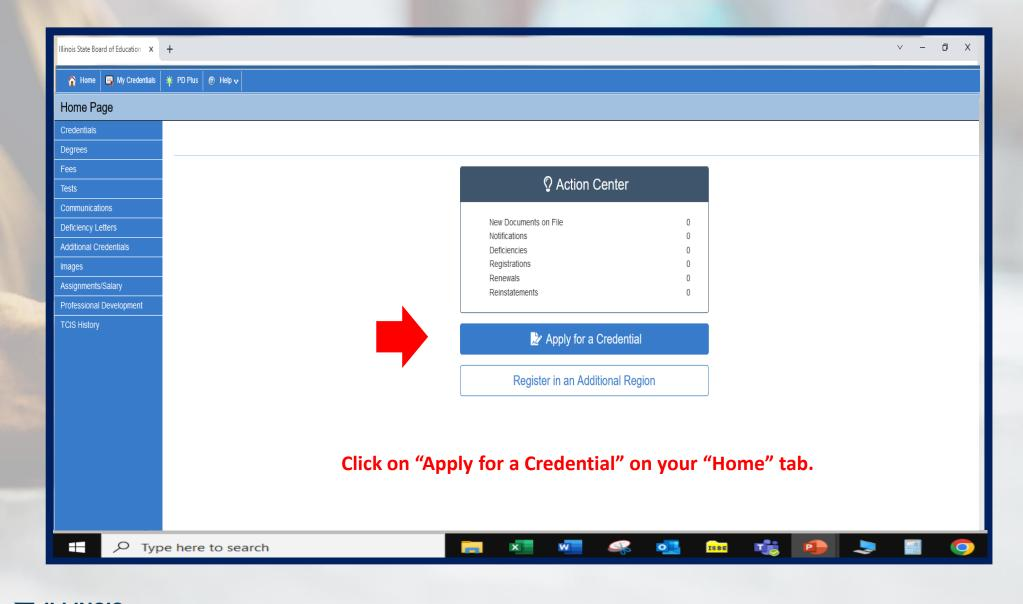
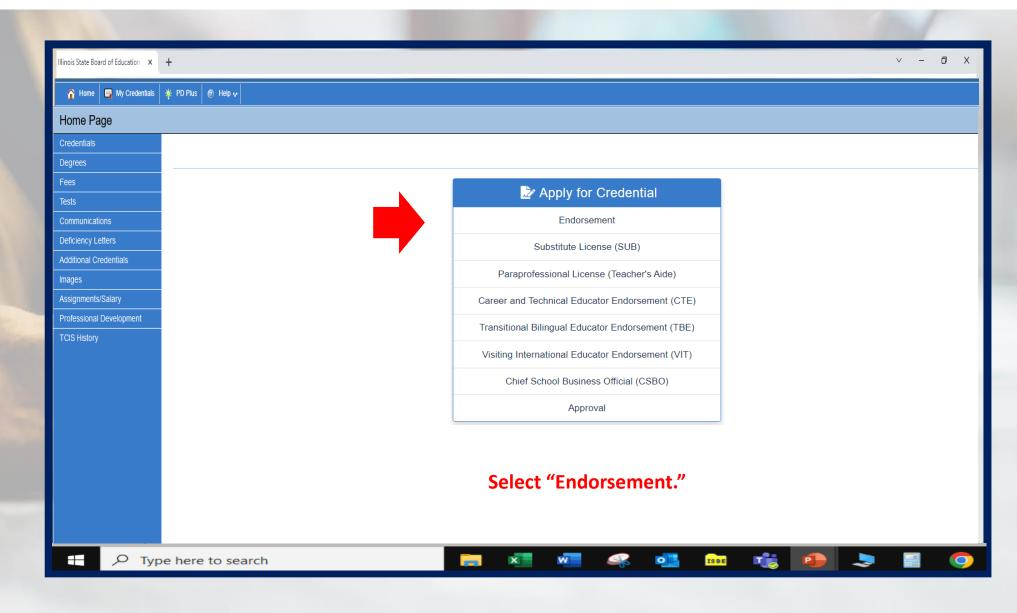


How to Apply for a Subsequent Endorsement on an ELS-TBE

> Handheld devices, tablets and Macs are not compatible with our system. Please make sure you are using a desktop or laptop computer for the most optimal experience.









## Illinois State Board of Education 🗙 🕂

#### ∨ – ₫ X

-

9

## 🏠 Home 🛛 📮 My Credentials 🛛 🌴 PD Plus 🖉 😥 Help 💀

## Educator Licenses Eligible for Endorsements

## Licenses Eligible for Endorsements

License Code	License	Status Code	Status Desc	Application Date	Orig Issued	Expires	Action
TBE	Transitional Bilingual Educator Endorsement	I	Issued				Add Endorsement

# Click on "Add Endorsement" on the right side of your screen under the "Action" column.



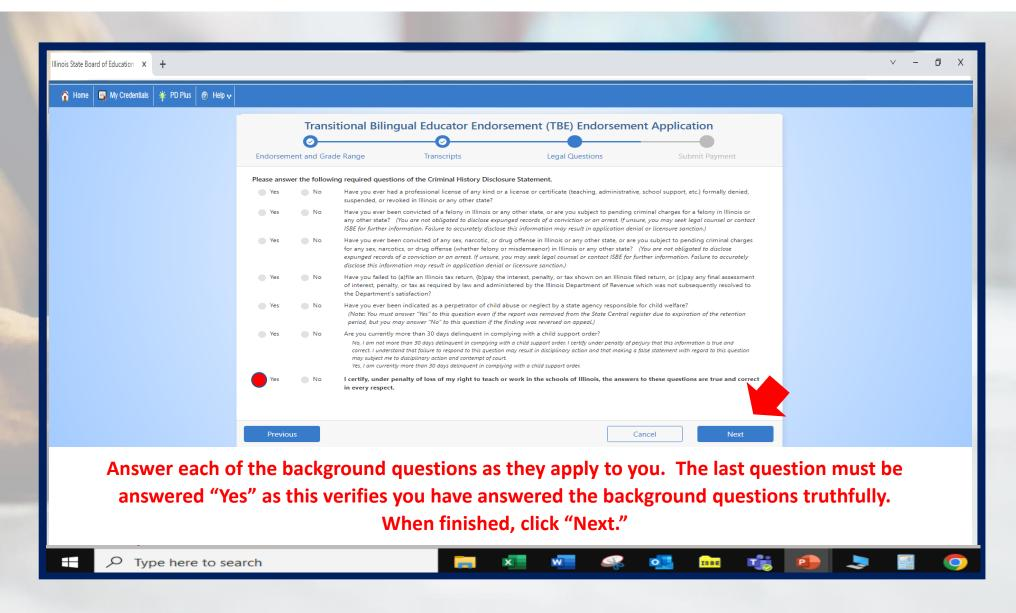
## 📻 🗷 🐖 🤐 🕵 🖬 📑



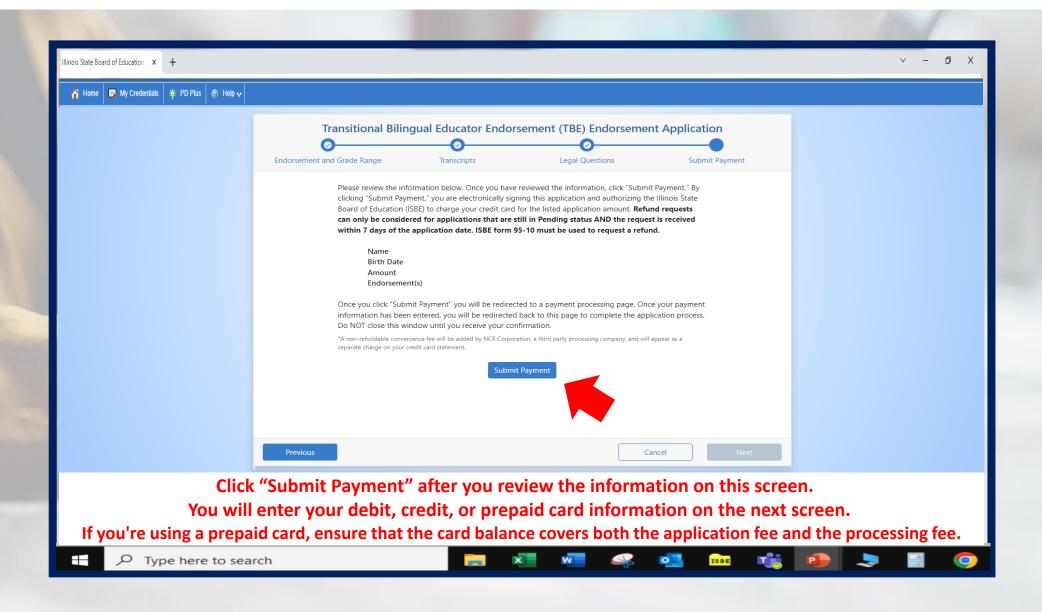
	Transitional Bilingual Educator Endorsement (TBE) Endorsement Applica	tion
		-
	Endorsement and Grade Range Transcripts Legal Questions Sub-	mit Payment
	Please select an endorsement and grade range.	
	Bilingual Education Teacher - Amharic	
	PreKindergarten through Grade 12	
	Bilingual Education Teacher - Arabic PreKindergarten through Grade 12	
	Bilingual Education Teacher - Assyrian PreKindergarten through Grade 12	
	Bilingual Education Teacher - Bengali PreKindergarten through Grade 12	
	Bilingual Education Teacher - Bulgarian PreKindergarten through Grade 12	
	Bilingual Education Teacher - Burmese PreKindergarten through Grade 12	
	Bilingual Education Teacher - Cantonese/Chinese         PreKindergarten through Grade 12	
	Previous	Next
Scroll thr	ough the list and select the endorsement(s) for which y	ou would like to apply.
🛨 🔎 Type here t	search 📻 💌 🚅	🖮 🤹 🗿 🤜 🗐 🧿

	Endorsement Ty Transcripts Out	Professional Educator License (PEL Pre Endorsement and Grade Range t of State Certificates	Legal Questions	Submit Payment	
		Enter Transcript Info Illinois State University, Illinois Heartland Community College, Illinois	mation On Record On Record		
Country United States  Institution Other Degree Bachelors Heartland Community College, Illinois	State Illinois Institution Name Previous	• • Cancel + Add On Record	Cancel	Next	
However, if you do <u>r</u>	<u>iot</u> have any t	dy on file, they will be listed ranscripts on file, you will r t Information" and enter yo Click "Next" wher	eed to add the trans ur institution's inforr	cript information c	on this screen.











	Print this page for your records	
	You have successfully applied for the following TBE <i>Endorsement(s)</i> :	
	All materials should be sent to: Illinois State Board of Education Educator Licensure Department 100 North First Street, E:240 Springfield, Illinois 62777-0001 or Your local Region Office of Education (ROE), Find your local RoEC here.	
	Your application will not be evaluated until all required supplemental documents (e.g. transcripts, forms) have been received. Visit www.isbe.net/Pages/Educator-Licensure-Requirements to view requirements for your application. To check the status of this application, please sign into your ELIS account and click <i>My Credentials</i> . Once the review is complete, you will receive an e-mail indicating your status. All evaluations are valid for two fiscal years.	
	🖨 Print 🥻 Home	
You can print th	his page for your records after you complete the application pr	ocess.



Contact your nearest <u>Regional Office of Education or Intermediate Service Center</u>. Visit our <u>ISBE License Renewal</u> page for additional information regarding renewal requirements.