

Percent 8th Graders Taking Algebra I

SIS School Year at a Glance

- August 13, 2022 by 4:00 p.m. Deadline
 - Adjusted Cohort Graduation Rates due
 - Advanced Coursework data Finalized
 - Chronic Absenteeism data Finalized
 - Chronic Truancy data Finalized
 - 9th Grade on Track data Finalized
 - Percent 8th Graders Taking Algebra I data Finalized
 - Student Attendance data Finalized
 - Student Mobility data Finalized





- This metric is the percentage of 8th graders who have passed Algebra I or an equivalent math class. (This data will reflect the 2021 School Report Card)
 - A student enrolled at any Illinois public school on or before 9/30/2020 and on or after 5/1/2021 is assigned to the last district enrolled for the school year.
 - The source for this metric is from the student enrollment and student course assignment data found in the Student Information System.
 - High School credit is available for Math courses that are identified as Secondary Courses
 - Please note that math courses taken during the summer session following 8th grade are NOT included in this calculation.





If student is assigned to one of the following State Courses they are classified as passing Algebra I, regardless of the Final Letter Grade. (This is because these classes require Algebra I as a prerequisite.)

State Course ID	State Course Title
02056A000	Algebra II
02072A000	Geometry
02103A000	Trigonometry
02105A000	Trigonometry/Math Analysis
02106A000	Trigonometry/Algebra
02107A000	Trigonometry/Analytic Geometry
02108A000	Math Analysis/Analytic Geometry
02109A000	Elementary Functions
02110A000	Pre-Calculus
52072A000	Geometry





If an 8th grade student enrolls and passes these Algebra I - equivalent classes, they are considered passing Algebra I

State Course ID	State Course Title
02052A000	Algebra I (Secondary Course with high school credit)
02054A000	Algebra I/Part 2
02055A000	Transition Algebra
02061A000	Integrated Math-multi-year equivalent
52038A000	Mathematics (grade 8) with Course Level as "Enriched" or "Honors"
52052A000	Algebra I (Prior to Secondary)
52061A000	Integrated Math/Multiyear Equivalent
52069A000	Algebra/Other



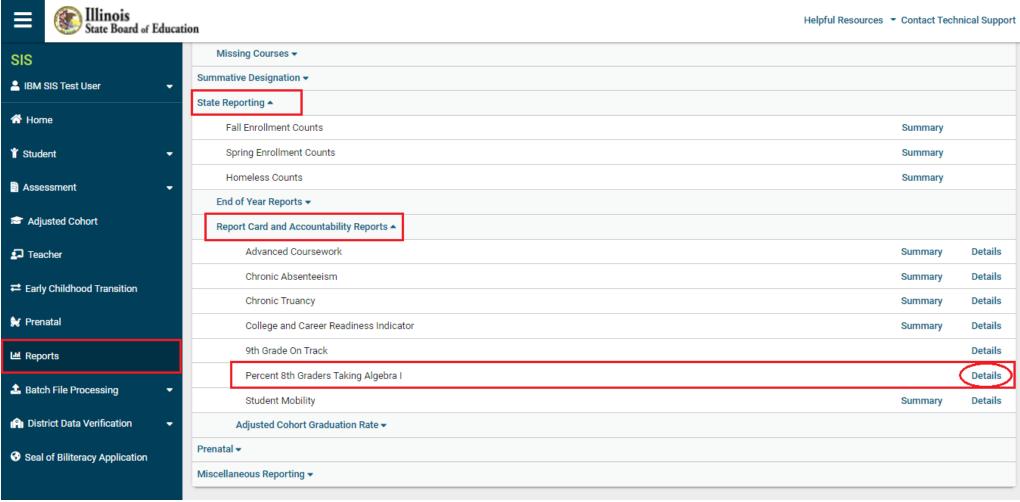


Final Letter Grade	Description
A+	Student received course term credit.
Α	Student received course term credit.
А-	Student received course term credit.
B+	Student received course term credit.
В	Student received course term credit.
B-	Student received course term credit.
C+	Student received course term credit.
С	Student received course term credit.
C-	Student received course term credit.
D+	Student received course term credit.
D	Student received course term credit.
D-	Student received course term credit.
S	Satisfactory or Pass. Student received course term credit.
Above Average	Students performance exceeds standards. (Grades K-8 only)
Average	Students performance meets expectations. (Grades K-8 only)
Р	Student was promoted at end of term. (Grades K-8 only)
Exceptional (Exceeds Expectations)	Student demonstrates the skill or understands the concepts at a level exceeding expectations for the reporting period.
Meets Standard (Developing Appropriately)	Student usually demonstrates the skill or understands the concepts and meets expectations for the reporting period.





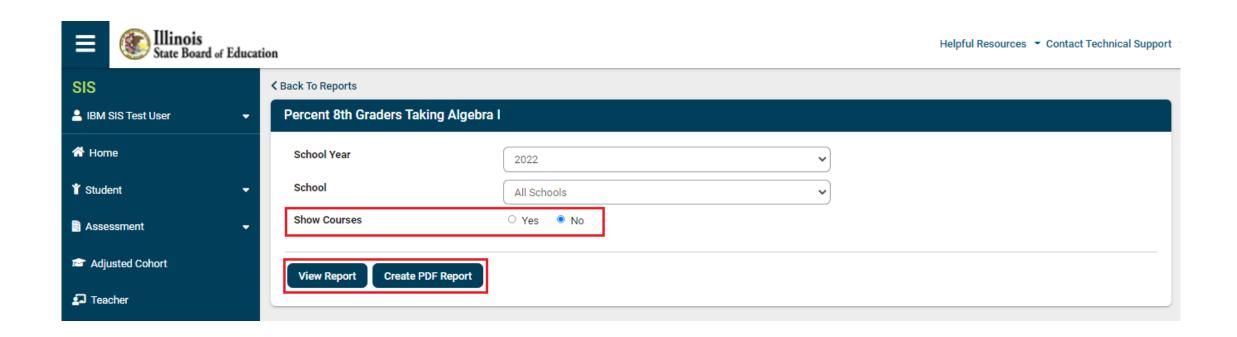
Percent of 8th Graders Passing Algebra I - Report







Percent of 8th Graders Passing Algebra I – Report Criteria Screen







Percent of 8th Grades Passing Algebra I - Report (Without Courses)

Illinois State Board of Education Student Information System

2020 Percent 8th Graders Taking Algebra I Report (Detail)

SIS Serving District: 12345678901 ISBE Test District

Selection Criteria: Course Details Hidden * Course In Subject Areas 52 + 02

Total Students: 336	8th Grade Passing Algebra 1: 49	Did Not Pass/Take Algebra 1: 287	Percent Passing Algebra 1: 14.58

Home School: 123456789012345 ISBE Test Middle School

Total Students: 194 8th Grade Passing Algebra I: 22 Did Not Pass/Take Algebra 1: 172 Percent Passing Algebra 1: 11.34

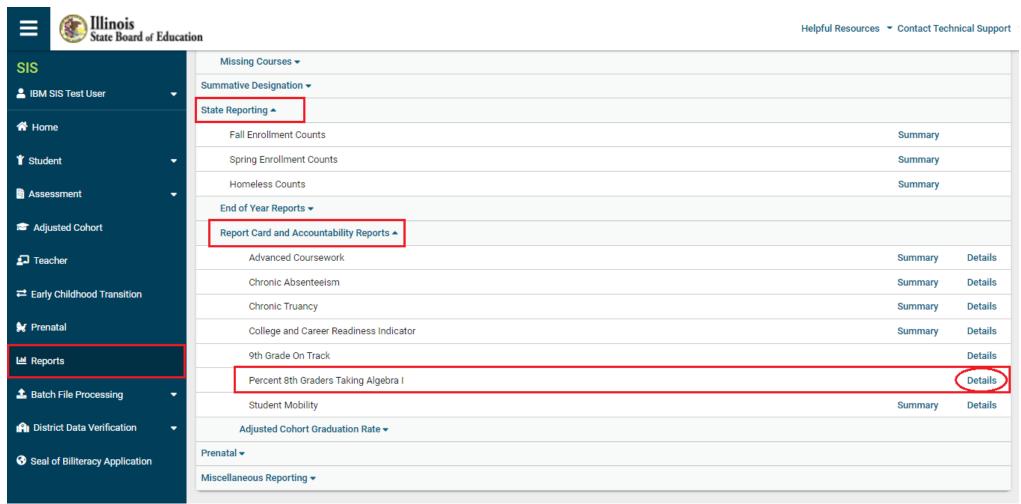
Did Not Pass Algebra I

Student ID	Student Name	Date of Birth	Student on Track
123456789	Student, Test	07/10/2006	Did Not Pass Algebra I
123456789	Student, Test2	10/12/2005	Did Not Pass Algebra I
123456789	Student, Test3	03/14/2006	Did Not Pass Algebra I





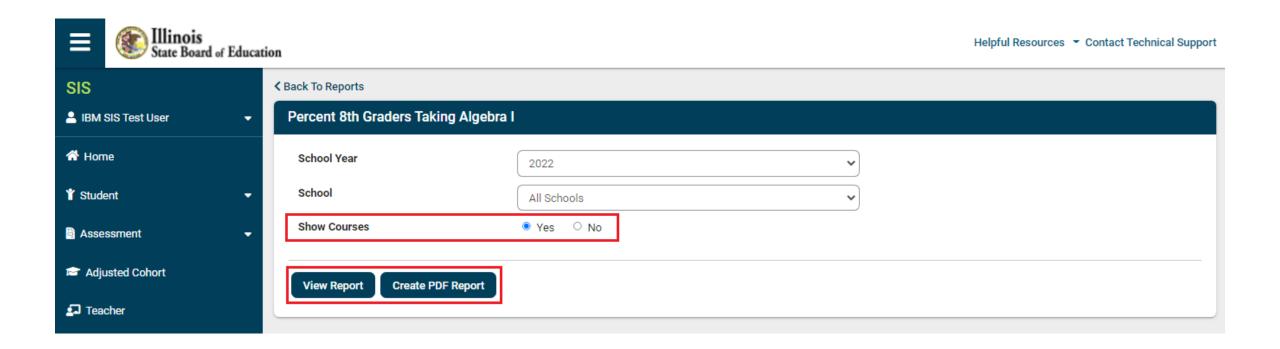
Percent of 8th Grades Passing Algebra I - Report







Percent of 8th Grades Passing Algebra I – Report Criteria Screen







Percent of 8th Grades Passing Algebra I - Report (With Courses)

Illinois State Board of Education Student Information System

2020 Percent 8th Graders Taking Algebra I Report (Detail)

SIS Serving District: 12345678901 ISBE Test District

* Courses in Subject Areas 52 + 02

Total Stude	Total Students: 336 8th Grade Passing Algebra 1: 49 Did Not Pass/Take Algebra 1: 287 Percent Passing Algebr						₹
Total Stude		our Grade Fassing Angelora 11 17	Did Not I ass Take Higebra 11 207	Teretit Fassing Aigebra 1. 14			,
Home Schoo	ol: 12345678901234	5 ISBE Test Middle School					
Total Studer	nts: 194	8th Grade Passing Algebra I: 22	Did Not Pass/Take Algebra 1: 172	Percent Passing Algebra 1: 11.34			
Did Not Pass	Algebra I						
Student ID	Student ID Student Name Date of Birth			Stud	ent on Track		
123456789	Student, Test		07/10/2006	Did No		ot Pass Algebra I	
Term	State Course ID	State Course Title	Section Start I	Date End Date	Credit	Grade	Course On Track

Student ID	Student Name		Date of Birth			Stude	ent on Track
123456789	Student, Test		07/10/2006	07/10/2006			t Pass Algebra I
Term	State Course ID	State Course Title	Section Start	Date End Date	Credit	Grade	Course On Track
S3	52038A000	Mathematics (grade 8)	8497301 06/16	2020 07/23/2020	0.25	U	Not Included
Y1	52038A000	Mathematics (grade 8)	820438EE 08/15	2019 06/01/2020	1.00	D+	Not Included
Student ID	Student Name		Date of Birth			Stude	ent on Track

Term	State Course ID	State Course Title	Section	Start Date	End Date	Credit	Grade	Course On Track
Y1	52038A000	Mathematics (grade 8)	820388B	08/15/2019	06/01/2020	1.00	A	Not Included

10/12/2005



123456789



Did Not Pass Algebra I

Student, Test2