

# Reading your School's Report Card

2023

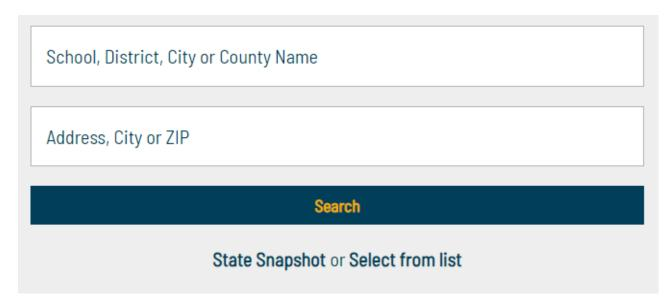
#### Overview

- Finding your school's report card
- Understanding the snapshot
- Determining your school's designation
- What are indicators
- Disaggregating data
- 5 Essentials



# Where to find the report card

- https://www.illinoisreportcard.com/
- Insert all or some of the following information

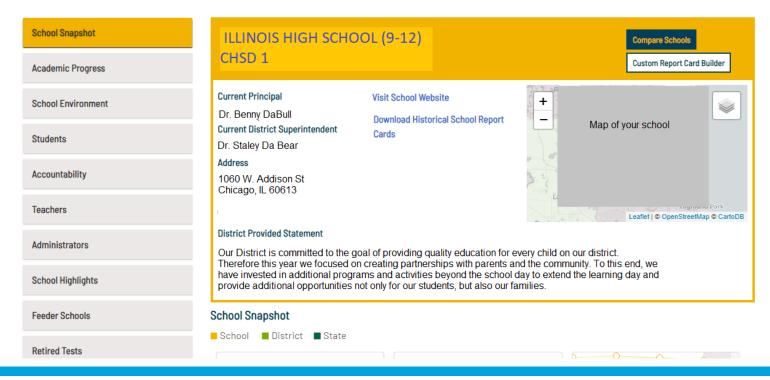


You may have to select your school from a list if there is not enough information provided.



# Snapshot

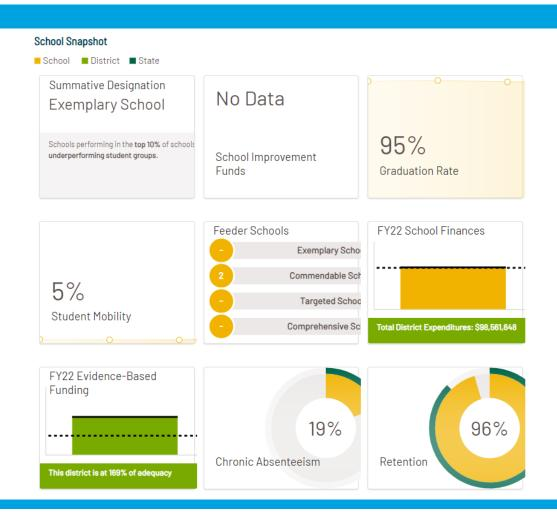
 The top half of the snapshot will include your school's basic information, a list of indicators and your district's provided statement.





# Snapshot

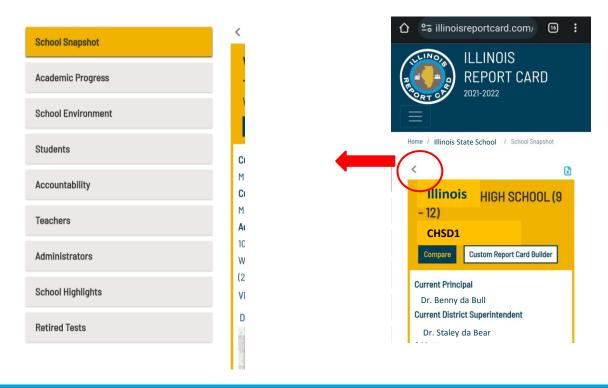
- Scroll down to the bottom half to see some of your school's indicators.
- If it does not apply to your school, you will see "No Data"





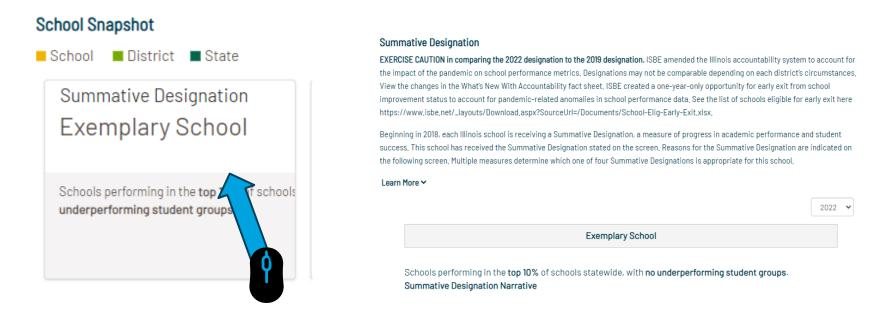
## Snapshot

 If using a cell phone, the display will be vertical. You will need to click on the arrow to see the dropdown menu.



#### **Summative Designation**

The Snapshot will show the Summative Designation in the first square. Click on the box with the designation to learn more about designations and read your school's narrative.





# **Summative Designation**

#### There are five possible designations.

Exemplary	<ul> <li>Overall performance in the top 10% of all schools</li> <li>Must have no targeted student groups at or below the "all students" group of the lowest-performing 5% of schools</li> <li>High schools must have a graduation rate higher than 67%</li> </ul>
Commendable	<ul> <li>Overall performance not in the top 10% of all schools</li> <li>Must have no targeted student groups at or below the "all students" group of the lowest-performing 5% of schools</li> <li>High schools must have a graduation rate higher than 67%</li> </ul>
Targeted Support	One or more student groups performing at or below the "all students" group of the lowest performing 5 percent of schools; groups must have at least 20 students in at least five of eight indicators, one of which must be non-academic      STUDENT GROUPS     Demographics
Comprehensive Support	<ul> <li>Overall performance in the bottom 5 percent of Title I-eligible schools statewide AND</li> <li>All high schools with a graduation rate below 67 percent AND</li> <li>All schools that have completed a full four-year Targeted Support school improvement cycle, where the performance of one or more of the originally Targeted student groups remains at or below the level of the "all students" group in the lowest-performing 5 percent of Title I eligible schools at the end of the cycle</li> </ul> A Comprehensive Support designation initiates comprehensive school improvement status and the school begins a four-year cycle of school improvement.
Intensive Support	<ul> <li>A school that has completed a full four-year Comprehensive Support school improvement cycle, but whose performance remains in the lowest-performing 5 percent Title I eligible schools in Illinois or is a high school that has a graduation rate of less than 67 percent or less at the end of the four-year improvement cycle.</li> <li>An Intensive Support designation initiates Intensive school improvement status and the school is subject to more rigorous state-determined action.</li> </ul>



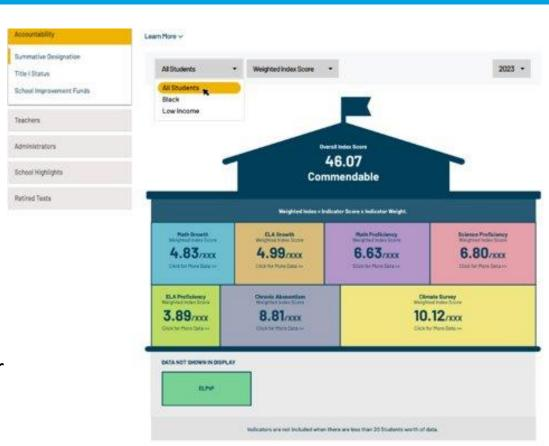
## **Accountability Indicators**

Summative Designations are calculated by assigning each school points for every accountability indicator.

The indicators are weighted, meaning, each indicator is worth a different number of total possible points.

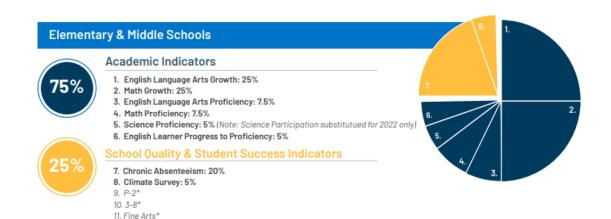
On your online Report Card, click Accountability, then click Summative Designation.

This new visual on the Report Card shows you the points your school earned for each of the accountability indicators.





## **Accountability Indicators**



For elementary and middle schools, student growth on the Illinois Assessment of Readiness is the biggest category at 50% of the total points.



For high schools, graduation rate is the biggest category at 50% of the total points.



- 8. 9th-Graders on Track to Graduate: 8.33%
- College and Career Readiness\*
- 10. Fine Arts\*



#### Summative Designation Descriptive Statistics

By design, there will always be Exemplary and Comprehensive schools, as these are the top performing 10% and lowest performing 5% of schools.

Most schools will be in the middle and will be Commendable – or Targeted, if they have a low performing student group.

This new visual on the Report Card shows you the points threshold for that year for the bottom 5% (Comprehensive) and the top 10% (Exemplary). These points threshold changes every year according to the statewide data.

It also shows your school's total points in comparison.

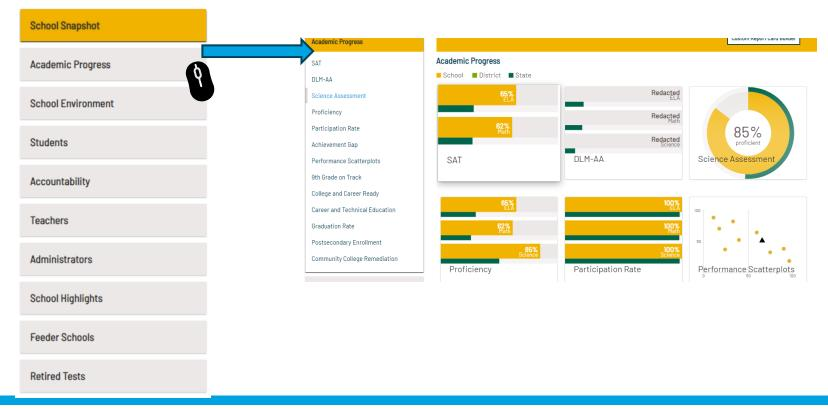




#### Indicators and Other Data

Click on each for a detailed explanation

Graphs and another list will open





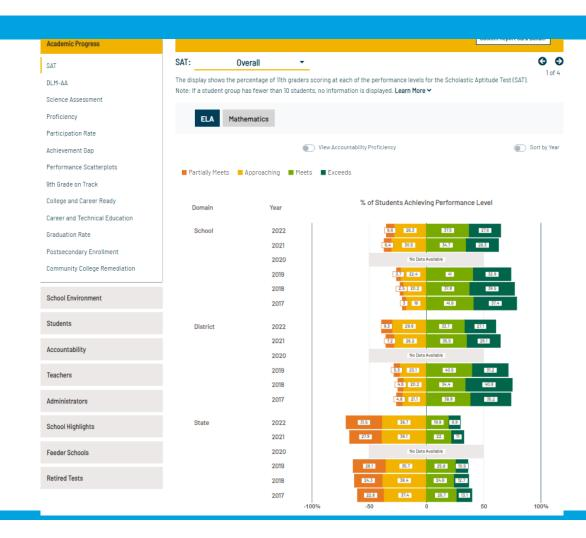
#### Indicators and Other Data

The Report Card has more than just accountability indicators.

As you click on each section, data sets will appear.

Compare by District, State, or year.

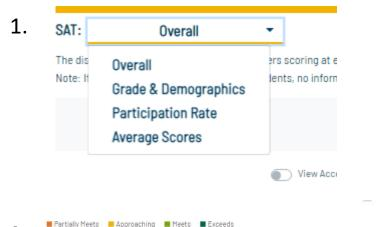
Click "Learn More" at the top for an explanation of what that indicator measures.





# Disaggregating Data

Click on the dropdown labeled "Overall" to disaggregate the data to a specific grade or demographic as shown below.



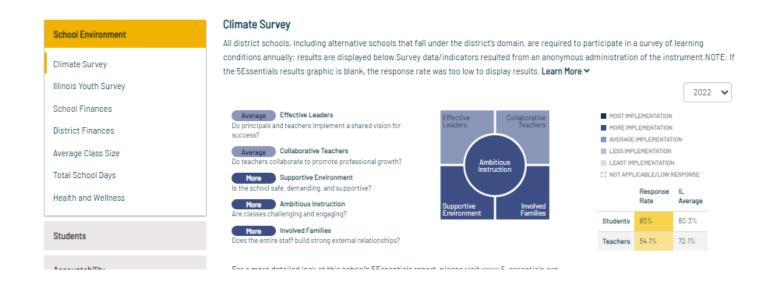
Demographics \* Select All ΔΙΙ GENDER Other ETHNICITY/ RACE ☐ Low Income White Black Female English Learners Hispanic Non Binary ○ With IEPs ☐ With Disabilities Asian ☐ Youth In Care Am. Indian Pacific Islander Migrant Two or More Military Homeless Add Demographics



3.

#### 5 Essentials

Every year, parents/guardians are asked to participate in the 5 Essentials survey. Your school might also use another approved climate survey. The results are showcased under "School Environment."



#### Learn More

- Find your school's Report Card at www.illinoisreportcard.com.
- Visit <u>www.isbe.net/reportcard</u> for more fact sheets.
- Visit <u>www.isbe.net/summative</u> for more information about the summative designation.
- Visit the Report Card Data Library for a glossary of terms and downloadable statewide data: <u>www.isbe.net/Pages/Illinois-State-Report-Card-Data.aspx</u>

