

SIS School Year at a Glance

- April, 2021 T.B.A.
 - First Day of IAR Correction Window (No Test Results)
- May 4, 2021
 - School Year 2021 Spring Enrollment Counts Deadline
- May 5, 2021
 - DLM-AA Testing Latest End Date
- May 6, 2021
 - First Day of DLM-AA Correction Window (No Test Results)
- May, 2021 T.B.A.
 - ACCESS Preliminary Scores Posted in SIS
 - Last Day of ACCESS Preliminary Data Review
- June 30, 2021, by 4:00 p.m.
 - Seal of Biliteracy Award for SY 2020 due





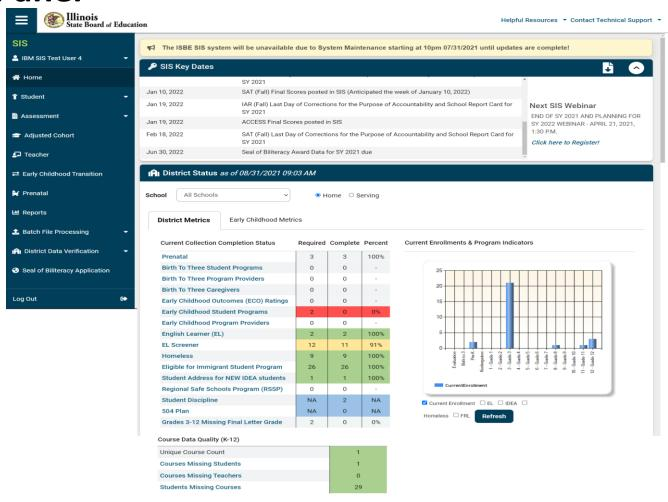
Enrollment Guidelines

- Submit Enrollment as soon as possible
 - Enrollment Date: The month, day, and year of the first FULL day the student was scheduled to receive educational services for a continuous period during the CURRENT school year, regardless of whether the student was in attendance or absent that day.
- Exit Students as soon as they leave your district
 - Exit Date: The month, day, and year of the last FULL day the student was scheduled to receive educational services during the CURRENT school year, regardless of whether the student was in attendance or absent that day.
- What reports should I review?
 - Student Demographic (Summary/Detail)





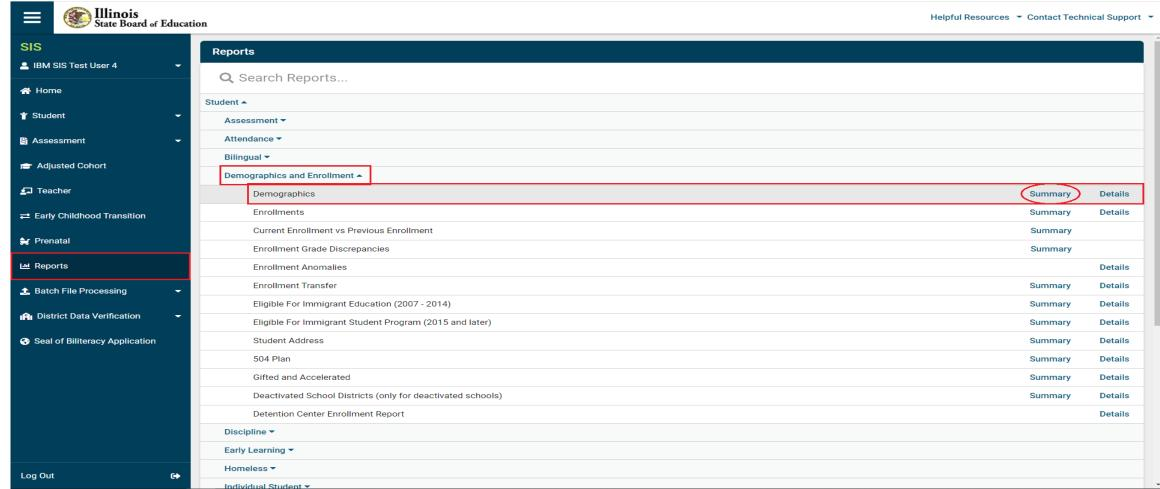
SIS Status Panel



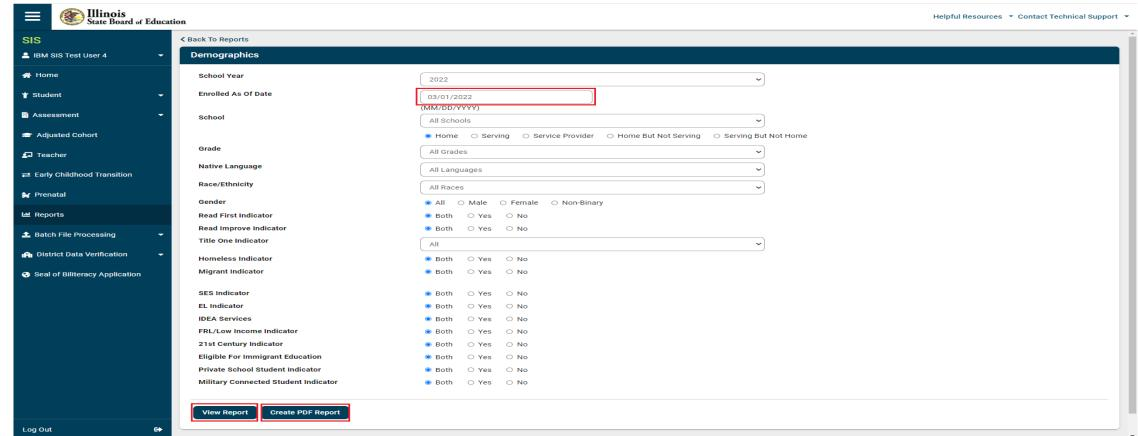




SIS Reports - Demographics (Summary)



- Demographics (Summary) Criteria
 - Enrolled As Of Date = 03/01/2022







Demographics Summary Report

2022 Demographics (Summary)

10/5/2021 8:18 am

SIS Home District: 12345678901 ISBE SD 101

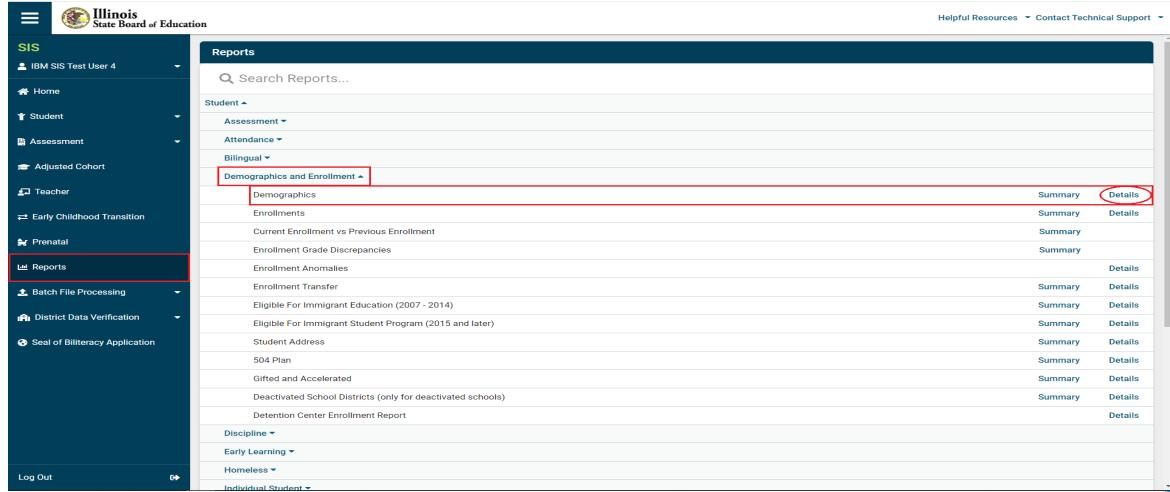
Selection Criteria: Student Demographics = Current, Enrollments As Of = 03/01/2022

Grade Level: All	Total
Total Students:	4532
Race: American Indian or Alaska Native	7
Race: Asian	2
Race: Black or African American	4218
Race: Hispanic or Latino	82
Race: Native Hawaiian or Other Pacific Islander	4
Race: Two or More Races	168
Race: White	51
Native Language: Afrikaans (Taal)	2
Native Language: Albanian/Gheg(Kosovo/Macedon)	1
Native Language: Apache	35
Native Language: Arabic	1
Native Language: Chuj	1
Native Language: English	4422
Native Language: Gujarati	1
Native Language: Polish	1
Native Language: Spanish	66
Native Language: Swahili	2
Home Language: Chuj	1



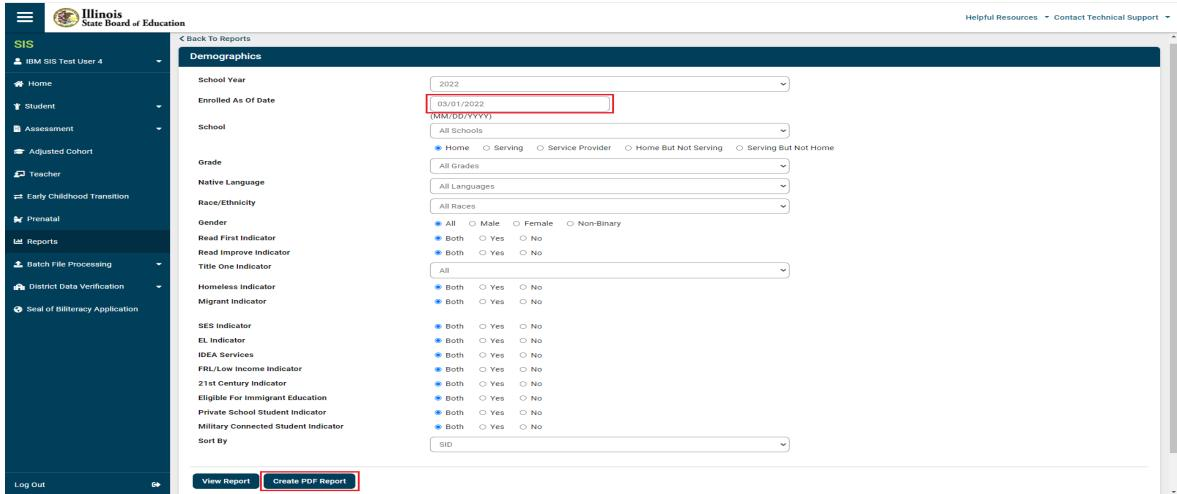


SIS Reports - Demographics (Detail)



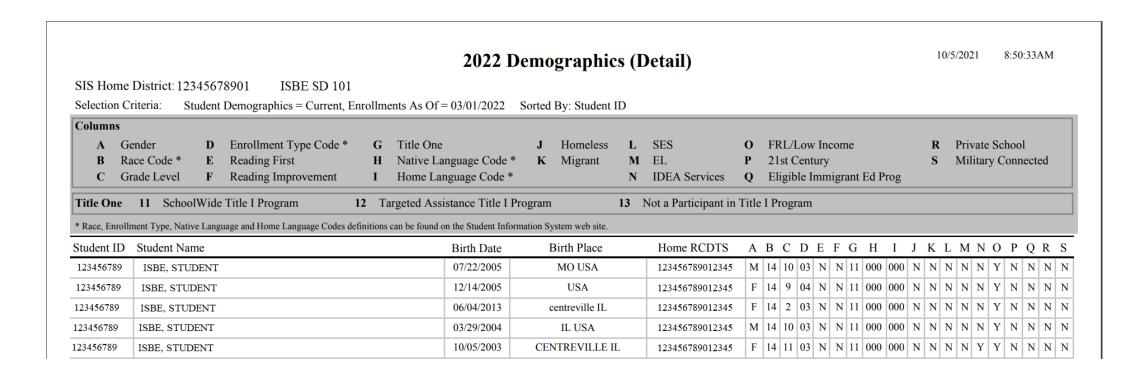


- Demographics (Detail) - Criteria





Demographics Detail Report





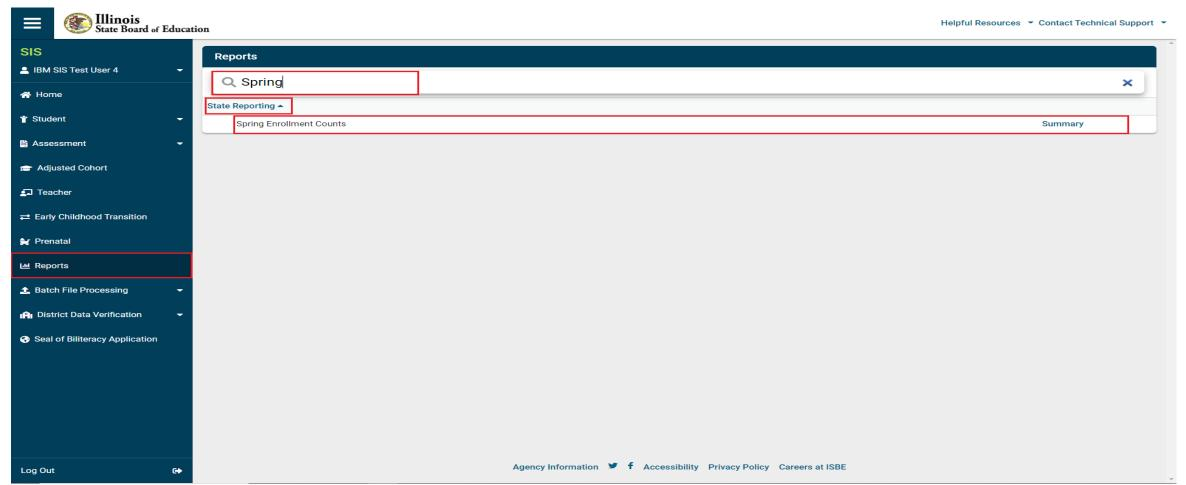


- What reports to review before the May 4, 2021 Spring Enrollment deadline?
 - Spring Enrollment Counts (Summary)
- What are Spring Enrollment Counts used for?
 - Evidence Based Funding (EBF)
 - School Report Card
 - Ed 360





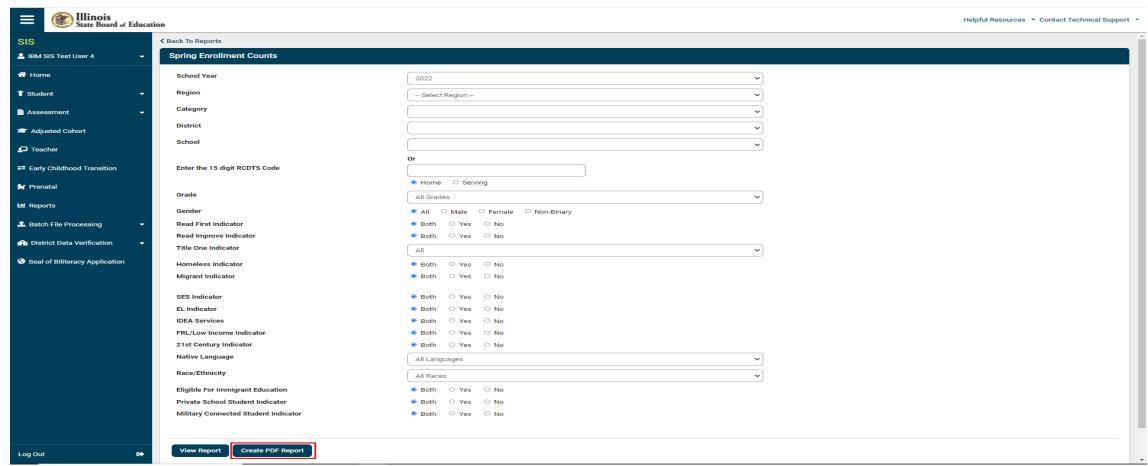
SIS Reports – Spring Enrollment Counts







Spring Enrollment Counts Criteria







Spring Enrollment Counts Report

Spring Enrollment Counts for 2022 School Year

10/5/2021 12:34 pm

SIS Home District: 12345678901 ISBE SD 101 Selection Criteria: Enrolled As Of = 03/01/2022

Grade Level: All	Total
Total Students:	4532
Race: American Indian or Alaska Native	7
Race: Asian	2
Race: Black or African American	4218
Race: Hispanic or Latino	82
Race: Native Hawaiian or Other Pacific Islander	4
Race: Two or More Races	168
Race: White	51
Native Language: Afrikaans (Taal)	2
Native Language: Albanian/Gheg(Kosovo/Macedon)	1
Native Language: Apache	35
Native Language: Arabic	1
Native Language: Chuj	1
Native Language: English	4422
Native Language: Gujarati	1
Native Language: Polish	1





Superintendent Verification for Spring Enrollment Counts Confirmation Page

