

State and federal laws require public school districts to release report cards to the public each year.

Starting in 2009, charter school information is included in district statistics.

STUDENTS

RACIAL/	RACIAL/ETHNIC BACKGROUND AND OTHER INFORMATION												
	White	Black	Hispanic	Asian/ Pacific Islander	Native American	Multi racial /Ethnic	Low- Income Rate	Limited- English- Proficient Rate	High Sch. Dropout Rate	Chronic Truancy Rate	Mobility Rate	Attendance Rate	Total Enrollment
	53.3	19.1	20.8	4.1	0.2	2.5	42.9	8.0	3.5	3.7	13.5	93.7	2,070,125

Low-income students come from families receiving public aid; live in institutions for neglected or delinquent children; are supported in foster homes with public funds; or are eligible to receive free or reduced-price lunches.

Limited-English-proficient students are those students eligible for transitional bilingual programs. Mobility rate is based on the number of times students enroll in or leave a school during the school year. Chronic truants are students who are absent from school without valid cause for 18 or more of the last 180 school days.

INSTRUCTIONAL SETTING

PARENTAL	CONTACT*		STAFF-TO-ST			
	Percent 96.7		Pupil- Teacher Elementary	Pupil- Teacher Secondary	Pupil- Certified Staff	Pupil- Administrator
			18.4	18.0	13.3	201.8

* Parental contact includes parent-teacher conferences, parental visits to school, school visits to home, telephone conversations, and written correspondence.

AVERAGE	AVERAGE CLASS SIZE (as of the first school day in May)												
Grades	К	1	2	3	4	5	6	7	8	9-12			
	20.5	20.9	21.3	21.8	22.2	22.6	22.0	21.1	21.4	19.2			

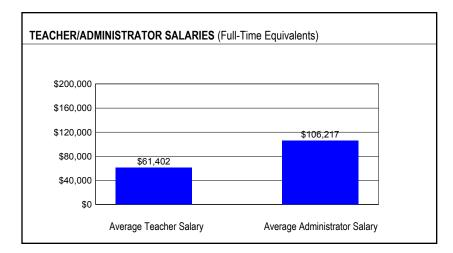
TIME DEVO	TED TO T	TIME DEVOTED TO TEACHING CORE SUBJECTS (Minutes Per Day)														
	Ma	athematio	cs	Science English/Language Ar		ge Arts	Social Science									
Grades	3	6	8	3	6	8	3	6	8	3	6	8				
	59	54	51	30	43	44	145	104	92	30	43	44				

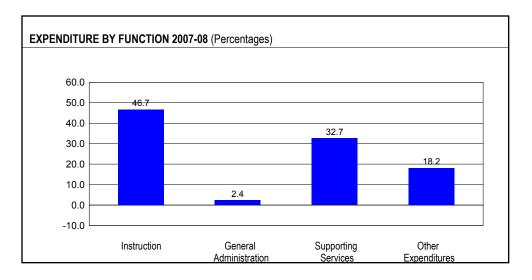
TEACHER	TEACHER INFORMATION (Full-Time Equivalents)												
	White	Black	Hispanic	Asian/ Pacific Islander	Native American	Male	Female	Total Number					
	85.1	8.3	5.0	1.4	0.2	22.9	77.1	133,017					

TEACHER INFORMATION	(Continued)				
	Average Teaching Experience (Years)	% of Teachers with Bachelor's Degrees	% of Teachers with Master's & Above	% of Teachers with Emergency or Provisional Credentials	% of Classes Not Taught by Highly Qualified Teachers
All Schools	12.5	44.1	55.8	0.6	1.2
High Poverty Schools	12.2	45.1	54.6	1.1	4.7
Low Poverty Schools	12.2	36.8	63.1	0.3	0.1

The No Child Left Behind Act requires that information for certain data elements be disaggregated by high- and low-poverty schools. Poverty (low-income) is defined on page 1 of all report cards. High- and low-poverty schools include those in the top and bottom quarters of the poverty distribution of schools in the state.

SCHOOL DISTRICT FINANCES





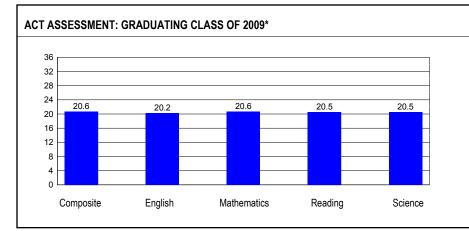
REVENUE BY SOURCE 2007	-08	EXPENDITURE BY FUND 2007	-08
	Percent		Perc
Local Property Taxes	58.7	Education	71
		Operations & Maintenance	8
Other Local Funding	6.3	Transportation	3
		Bond and Interest	6
General State Aid	18.6	Rent	0
Other State Funding	9.0	Municipal Retirement/ Social Security	1
		Fire Prevention & Safety	0
Federal Funding	7.4	Site & Construction/	
		Capital Improvement	6

OTHER FIN	ANCIAL INDICATORS	
	2007-08 Instructional	2007-08 Operating
	Expenditure	Expenditure
	per Pupil	per Pupil
	\$6,103	\$10,417

Instructional expenditure per pupil includes the direct costs of teaching pupils or the interaction between teachers and pupils.

Operating expenditure per pupil includes the gross operating cost of a school district excluding summer school, adult education, bond principal retired, and capital expenditures.

ACADEMIC PERFORMANCE



The number and percent of students taking the ACT are no longer reported since virtually every eleventh grade student takes the ACT as part of the PSAE.

* Includes graduating students' most recent ACT Assessment scores from an ACT national test date or PSAE testing. Excludes the scores of students who took the test with special accommodations. State averages for ACT data are based on regular public schools and do not include private and special purpose schools.

HIGH SCH	HIGH SCHOOL GRADUATION RATE												
	Ge	nder	Race / Ethnicity									Econo-	
All	Male	Female	White	Black	Hispanic	Asian/ Pacific Islander	Native American	Multi racial /Ethnic	LEP	Migrant	Students with Disabilities	mically Disad- vantaged	
87.1	84.5	89.7	92.3	76.7	76.8	94.0	79.4	88.9	63.1	27.8	78.1	76.6	

2007 NATIONAL ASSESSMENT OF EDUCATIONAL PROGRESS (NAEP)

NAEP is sponsored by the U.S. Department of Education and administered to students in grade 4, 8, and 12. Only grade 4 and 8 results are required to be reported.

Achievement levels reflect what students should know and be able to do. Based on recommendations from policymakers, educators, and members of the general public, the Governing Board sets specific achievement levels for each subject area and grade. To provide a context for interpreting student performance, NAEP results are reported as percentages of students performing below the *Basic* level, at or above the *Basic* and *Proficient* levels, and at the *Advanced* level.

Basic denotes partial mastery of prerequisite knowledge and skills that are fundamental for proficient work at a given grade.

Proficient represents solid academic performance. Students reaching this level have demonstrated competency over challenging subject matter.

Advanced represents superior performance.

The four achievement levels (below basic, basic, proficient, and advanced) are reported as level 1 through level 4, respectively.

Grade 4

Grade 4 - All

		Read	ding		Mathematics				
Levels	1	2	3	4	1	2	3	4	
	35.0	32.9	24.2	8.0	21.4	42.3	30.7	5.6	

Grade 4 - Racial/Ethnic Background

		Rea	ding		Mathematics				
Levels	1	2	3	4	1	2	3	4	
White	23.3	34.3	30.9	11.5	8.9	40.8	42.1	8.1	
Black	56.3	29.5	12.5	1.7	46.0	44.6	9.0	0.4	
Hispanic	50.1	32.2	14.7	3.0	35.8	45.2	17.6	1.3	
Asian/Pacific Islander	13.1	33.0	37.5	16.4	5.1	32.4	45.0	17.5	
Native American									

Grade 4 - Limited-English-Proficient

		Rea	ding		Mathematics				
Levels	1	2	3	4	1	2	3	4	
	76.6	20.0	3.1	0.3	49.8	41.5	7.9	0.8	

Grade 4 - Students with Disabilities

		Rea	ding		Mathematics					
Levels	1	2	3	4	1	2	3	4		
	63.2	22.5	10.5	3.8	41.4	36.3	17.9	4.4		

Grade 4 - Economically Disadvantaged

		Rea	ding		Mathematics					
Levels	1	2	3	4	1	2	3	4		
	52.4	31.6	13.5	2.4	36.2	46.9	16.1	0.8		

Grade 4

NAEP PARTICIPATION RATES	Reading	Mathematics
Limited English Proficient Students	72.4	84.2
Student with Disabilities	64.9	76.9

Grade 8

Grade 8 - All

		Read	ding		Mathematics					
Levels	1	2	3	4	1	2	3	4		
	25.1	45.1	27.5	2.3	29.7	39.5	23.8	7.0		

Grade 8 - Racial/Ethnic Background

		Rea	ding		Mathematics					
Levels	1	2	3	4	1	2	3	4		
White	17.2	44.6	34.9	3.3	18.5	40.8	31.3	9.4		
Black	45.7	44.4	9.7	0.2	59.3	34.0	6.3	0.4		
Hispanic	35.9	48.6	15.2	0.4	44.9	42.3	11.8	1.0		
Asian/Pacific Islander	13.1	40.9	41.6	4.4	12.8	32.0	32.1	23.0		
Native American										

Grade 8 - Limited-English-Proficient

		Rea	ding		Mathematics				
Levels	1	2	3	4	1	2	3	4	
	75.1	22.3	2.6	0.0	56.3	31.6	9.1	3.0	

Grade 8 - Students with Disabilities

		Rea	ding		Mathematics					
Levels	1	2	3	4	1	2	3	4		
	64.6	27.0	7.4	0.9	67.7	25.3	6.8	0.2		

Grade 8 - Economically Disadvantaged

			0								
Γ			Rea	ding		Mathematics					
	Levels	1	2	3	4	1	2	3	4		
Γ		39.2	46.0	14.2	0.6	48.7	38.4	11.3	1.6		

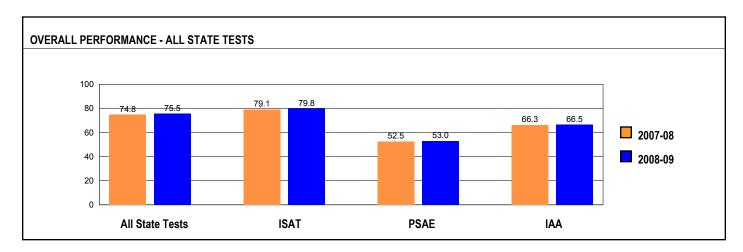
Grade 8

NAEP PARTICIPATION RATES	Reading	Mathematics
Limited English Proficient Students	64.3	75.9
Student with Disabilities	71.0	64.9

OVERALL STUDENT PERFORMANCE

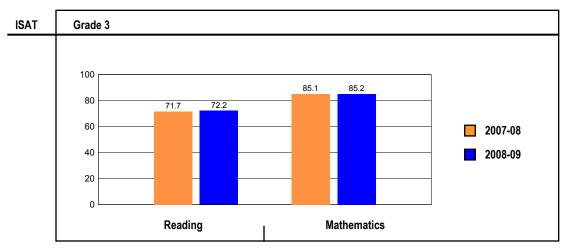
These charts present the overall percentages of state test scores categorized as meeting or exceeding the Illinois Learning Standards for the state. They represent performance in reading, mathematics and science.

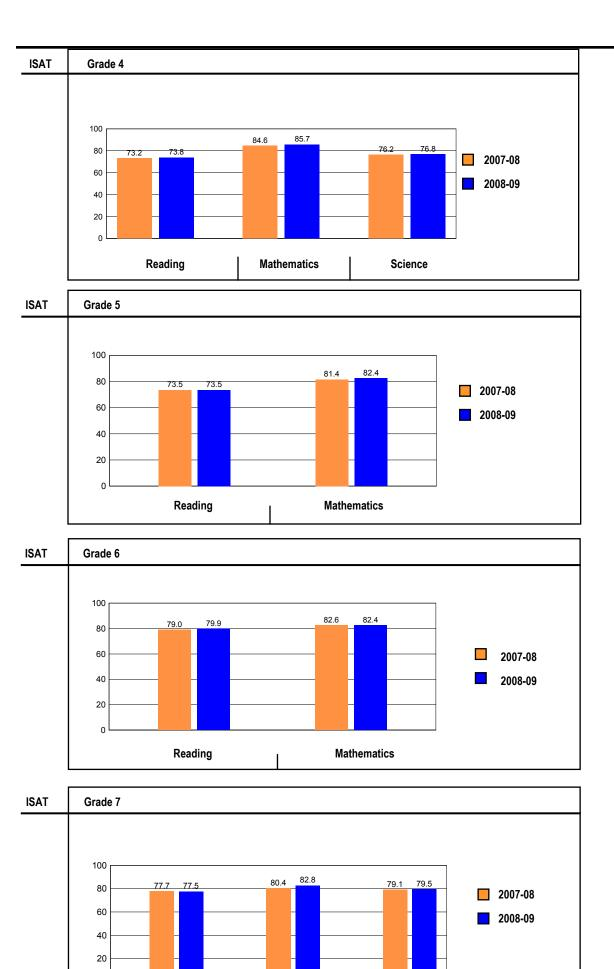
The 2007-08 school year was the first time that Limited English Proficient (LEP) students took the ISAT or PSAE (with accommodations) instead of the IMAGE test. Therefore, any comparisons with prior year's achievement levels for LEP students should be made with appropriate caution.



ILLINOIS STANDARDS ACHIEVEMENT TEST (ISAT) PERFORMANCE

These charts provide information on attainment of the Illinois Learning Standards. They show the percents of student scores meeting or exceeding Standards for the grades and subjects tested on ISAT.

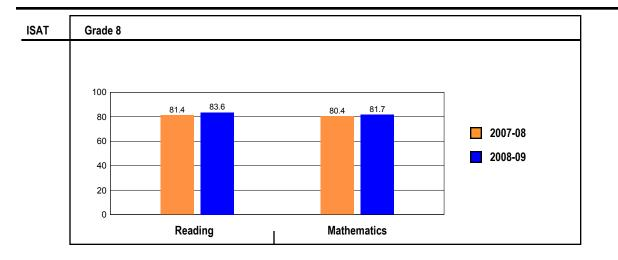




Reading

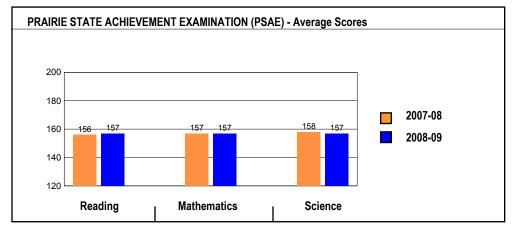
Mathematics

Science

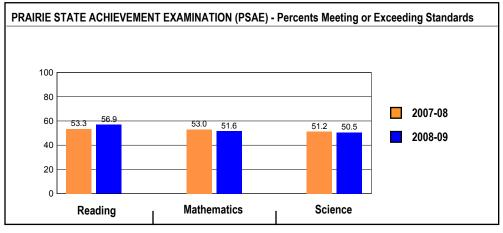


PRAIRIE STATE ACHIEVEMENT EXAMINATION (PSAE) PERFORMANCE

These charts provide information on attainment of the Illinois Learning Standards. They show the average scores and also the percents of student scores meeting or exceeding standards in reading, mathematics, and science on PSAE.



PSAE scores range from 120 to 200.



Number of students in the State with PSAE scores in 2009: 133,438

PERFORMANCE ON STATE ASSESSMENTS

Federal law requires that student achievement results for reading, mathematics, and science for schools providing Title I services be reported to the general public.

The Illinois Standards Achievement Test (ISAT) is administered to students in grades 3 through 8. The Prairie State Achievement Examination (PSAE) is administered to students in grade 11. The Illinois Alternate Assessment (IAA) is administered to students with disabilities whose Individualized Education Programs (IEPs) indicate that participation in the ISAT or PSAE would not be appropriate.

Students with disabilities have an IEP (No Child Left Behind Act). An IEP is a written plan for a child with a disability who is eligible to receive special education services under the Individuals with Disabilities Education Act.

Reading and Mathematics are tested in grades 3 through 8 and 11. Science is tested in grades 4, 7, and 11.

In order to protect students' identities, test data for groups of fewer than ten students are not reported.

PERCE	PERCENTAGE OF STUDENTS NOT TESTED IN STATE TESTING PROGRAMS FOR READING AND MATHEMATICS													
	Gender			ıder	Racial/Ethnic Background									Econo-
		All	Male	Female	White	Black	Hispanic	Asian/ Pacific Islander	Native American	Multi racial /Ethnic	LEP	Migrant	Students with Disabilities	mically Disady-
	*Enrollment	1,073,392	548,452	524,651	574,717	203,366	215,934	43,962	1,676	32,799	72,638	258	152,593	473,876
	Reading Mathematics	0.3 0.3	0.3 0.3	0.2 0.2	0.1 0.1	0.6 0.6	0.3 0.3	0.1 0.1	0.2 0.2	0.3 0.3	0.2 0.2	0.8 0.8	0.4 0.4	0.4 0.4

* Enrollment as reported during the testing windows for grades 3 - 8 and 11.

PERC	PERCENTAGE OF STUDENTS NOT TESTED IN STATE TESTING PROGRAMS FOR SCIENCE ONLY													
		Ge	nder	Racial/Ethnic Background									Econo-	
		All	Male	Female	White	Black	Hispanic	Asian/ Pacific Islander	Native American	Multi racial /Ethnic	LEP	Migrant	Students with Disabilities	mically Disadv-
	*Enrollment	448,699	228,285	220,300	248,119	82,562	85,745	18,385	751	12,734	25,035	120	62,799	186,799
	Science	0.5	0.6	0.4	0.2	1.2	0.6	0.1	0.5	0.5	0.4	0.0	0.8	0.8

* Enrollment as reported during the testing windows for grades 4, 7, and 11.

ILLINOIS STANDARDS ACHIEVEMENT TEST (ISAT)

The following tables show the percentages of student scores in each of four performance levels. These levels were established with the help of Illinois educators who teach the grade levels and learning areas tested. Due to rounding, the sum of the percentages in the four performance levels may not always equal 100.

Level 1 Academic Warning -	Student work demonstrates limited knowledge and skills in the subject. Because of major gaps in learning, students apply knowledge and skills ineffectively.
Level 2 Below Standards -	Student work demonstrates basic knowledge and skills in the subject. However, because of gaps in learning, students apply knowledge and skills in limited ways.
Level 3 Meets Standards -	Student work demonstrates proficient knowledge and skills in the subject. Students effectively apply knowledge and skills to solve problems.
Level 4 Exceeds Standards -	Student work demonstrates advanced knowledge and skills in the subject. Students creatively apply knowledge and skills to solve problems and evaluate the results.

Grade 3

Grade 3 - All

		Read	ding		Mathematics					
Levels	1	2	3	4	1	2	3	4		
	4.7	23.2	46.2	26.0	3.3	11.4	44.2	41.0		

Grade 3 - Gender

		Rea	ding		Mathematics					
Leve	els 1	2	3	4	1	2	3	4		
Male	6.0	25.4	45.4	23.2	3.7	11.3	42.4	42.6		
Female	3.3	20.8	47.0	28.9	3.0	11.6	46.0	39.4		

Grade 3 - Racial/Ethnic Background

		Rea	ding			Mather	natics	
Levels	1	2	3	4	1	2	3	4
White	2.2	13.9	47.1	36.8	1.0	5.7	39.4	53.9
Black	8.4	34.7	45.1	11.8	8.6	21.5	49.6	20.3
Hispanic	7.8	37.3	44.9	10.0	4.7	17.6	53.0	24.8
Asian/Pacific Islander	1.3	11.0	45.3	42.4	0.9	3.6	29.1	66.4
Native American	3.8	19.1	50.0	27.1	1.3	10.9	45.8	42.0
Multiracial/Ethnic	3.5	19.3	48.7	28.5	2.3	9.8	45.9	42.0

Grade 3 - Limited-English-Proficient

		Rea	ding			Mathematics						
Levels	1	2	3	4	1	2	3	4				
	10.4	46.2	38.4	5.0	6.0	20.8	53.3	19.9				

Grade 3 - Migrant

		Rea	ding	•		Mather	natics	
Levels	1	2	3	4	1	2	3	4
	14.3	23.8	40.5	21.4	4.5	15.9	47.7	31.8

Grade 3 - Students with Disabilities

		Rea	ding		Mathematics					
Levels	1	2	3	4	1	2	3	4		
IEP	17.0	41.2	31.8	10.0	10.4	23.4	44.8	21.4		
Non-IEP	2.8	20.5	48.3	28.3	2.3	9.7	44.1	43.9		

Grade 3 - Economically Disadvantaged

		Rea	ding			Mather	natics	
Levels	1	2	3	4	1	2	3	4
Free/Reduced Price Lunch Not Eligible	7.8 1.7	34.6 12.4	45.9 46.5	11.8 39.3	5.9 0.9	18.2 5.1	51.6 37.2	24.4 56.8

Grade 4

Grade 4 - All

		Rea	ding			Mathe	ematics		Science				
Level	s 1	2	3	4	1	2	3	4	1	2	3	4	
	1.4	24.8	45.9	27.9	1.1	13.1	58.2	27.6	3.1	20.1	59.2	17.6	

Grade 4 - Gender

			Reading 2 3 4 3 27.8 44.9 25.4				Mathematics				Science				
	Levels	1	2	3	4	1	2	3	4	1	2	3	4		
Male		1.8	27.8	44.9	25.4	1.4	13.6	56.5	28.5	3.4	19.9	57.0	19.6		
Female		0.9	21.6	47.0	30.4	0.9	12.6	59.9	26.6	2.7	20.3	61.5	15.6		

Grade 4 - Racial/Ethnic Background

		Rea	ding			Mather	natics			Scie	ence	
Levels	1	2	3	4	1	2	3	4	1	2	3	4
White	0.6	15.0	46.3	38.1	0.5	6.8	54.8	38.0	0.8	9.8	62.7	26.6
Black	3.0	41.2	44.4	11.5	2.8	26.2	61.5	9.5	7.8	39.1	49.5	3.6
Hispanic	2.4	37.5	46.9	13.2	1.5	19.0	66.2	13.3	4.8	31.3	58.4	5.5
Asian/Pacific Islander	0.2	10.5	41.0	48.3	0.3	4.1	42.4	53.1	1.2	8.8	59.5	30.5
Native American	0.4	19.9	50.8	28.8	0.0	9.7	64.4	25.8	0.8	14.4	65.3	19.5
Multiracial/Ethnic	1.0	22.5	48.1	28.5	0.7	12.5	60.2	26.5	2.4	17.1	63.1	17.5

Grade 4 - Limited-English-Proficient

		Rea	ading			Mather	natics		Science				
Levels	1	2	3	4	1	2	3	4	1	2	3	4	
	4.4	56.3	34.7	4.6	2.6	29.1	60.8	7.5	8.8	43.2	45.9	2.2	

Grade 4 - Migrant

		Rea	ding			Mathe	ematics		Science				
Levels	1	2	3	4	1	2	3	4	1	2	3	4	
	0.0	46.2	43.6	10.3	0.0	12.8	84.6	2.6	2.6	30.8	61.5	5.1	

Grade 4 - Students with Disabilities

		Rea	ading			Mathe	matics		Science			
Levels	1	2	3	4	1	2	3	4	1	2	3	4
IEP	6.2	53.3	30.7	9.7	4.8	31.2	52.0	12.0	8.2	34.3	49.3	8.2
Non-IEP	0.6	20.3	48.3	30.7	0.6	10.3	59.1	30.0	2.3	17.9	60.7	19.1

Grade 4 - Economically Disadvantaged

		Reading				Mathe	matics		Science			
Levels	1	2	3	4	1	2	3	4	1	2	3	4
Free/Reduced Price Lunch	2.5	38.2	46.3	12.9	2.0	21.3	64.0	12.6	5.6	32.4	56.1	5.9
Not Eligible	0.4	12.9	45.6	41.1	0.4	5.8	52.9	40.9	0.8	9.2	61.9	28.1

Grade 5

Grade 5 - All Reading Т

			Read	ding		Mathematics				
Lev	vels [1	2	3	4	1	2	3	4	
		0.4	26.0	47.6	25.9	0.3	17.3	66.2	16.3	

Grade 5 - Gender

		Rea	ding		Mathematics				
Levels	1	2	3	4	1	2	3	4	
Male	0.6	29.2	46.5	23.7	0.3	18.3	64.2	17.1	
Female	0.2	22.7	48.8	28.3	0.2	16.2	68.2	15.4	

Grade 5 - Racial/Ethnic Background

		Reading				Mathematics				
Levels	1	2	3	4	1	2	3	4		
White	0.2	15.6	48.8	35.4	0.1	9.6	67.9	22.4		
Black	1.0	43.4	44.4	11.2	0.7	33.6	60.9	4.7		
Hispanic	0.6	39.6	47.8	12.1	0.3	24.2	68.3	7.3		
Asian/Pacific Islander	0.2	11.9	44.5	43.4	0.1	5.8	54.6	39.4		
Native American	0.0	21.0	53.3	25.7	0.9	14.2	70.6	14.2		
Multiracial/Ethnic	0.4	23.3	49.7	26.7	0.3	16.3	68.5	14.9		

Grade 5 - Limited-English-Proficient

		Rea	ding		Mathematics				
Levels	1	2	3	4	1	2	3	4	
	1.4	65.2	30.4	3.0	0.6	41.2	55.1	3.1	

Grade 5 - Migrant

		Rea	ding		Mathematics				
Levels	1	2	3	4	1	2	3	4	
	0.0	50.0	34.4	15.6	0.0	31.4	65.7	2.9	

Grade 5 - Students with Disabilities

		Rea	ding		Mathematics				
Levels	1	2	3	4	1	2	3	4	
IEP	2.3	60.1	29.9	7.7	1.4	43.7	49.9	5.0	
Non-IEP	0.1	20.6	50.4	28.8	0.1	13.1	68.7	18.0	

Grade 5 - Economically Disadvantaged

		Reading				Mathematics				
Levels	1	2	3	4	1	2	3	4		
Free/Reduced Price Lunch Not Eligible	0.8 0.1	40.6 13.6	46.7 48.4	11.9 37.8	0.5 0.1	27.5 8.6	65.5 66.7	6.4 24.7		

Grade 6

Grade 6 - All

		Read	ding		Mathematics				
Levels	1	2	3	4	1	2	3	4	
	0.2	19.9	52.7	27.2	0.6	17.1	58.9	23.5	

Grade 6 - Gender

		Rea	ding	-	Mathematics				
Levels	1	2	3	4	1	2	3	4	
Male	0.3	22.9	51.1	25.7	0.7	18.5	57.2	23.6	
Female	0.1	16.8	54.3	28.8	0.4	15.5	60.8	23.3	

Grade 6 - Racial/Ethnic Background

		Rea	ding			Mathe	matics	
Levels	1	2	3	4	1	2	3	4
White	0.1	11.5	51.5	36.9	0.2	9.6	58.9	31.3
Black	0.4	34.7	54.4	10.5	1.5	33.2	57.1	8.3
Hispanic	0.2	30.3	55.6	13.8	0.6	23.5	63.7	12.2
Asian/Pacific Islander	0.0	8.0	44.8	47.1	0.3	5.2	43.2	51.3
Native American	0.0	20.2	53.1	26.8	1.8	16.7	59.9	21.6
Multiracial/Ethnic	0.2	18.9	52.7	28.2	0.4	17.7	59.3	22.6

Grade 6 - Limited-English-Proficient

		Reading 1 2 3 4 0.5 58.4 37.6 3.4				Mather	natics	
Levels	1	2	3	4	1	2	3	4
	0.5	58.4	37.6	3.4	1.6	42.6	51.0	4.8

Grade 6 - Migrant

		Rea	ding		Mathematics				
Levels	1	2	3	4	1	2	3	4	
	0.0	56.0	36.0	8.0	0.0	44.4	44.4	11.1	

		Rea	ding			Mathe	matics	
Levels	1	2	3	4	1	2	3	4
IEP	1.0	55.1	37.0	6.9	2.7	46.6	44.8	5.8
Non-IEP	0.1	14.5	55.1	30.3	0.2	12.5	61.1	26.2

Grade 6 - Economically Disadvantaged

		Rea	ding			Mather	natics	
Levels	1	2	3	4	1	2	3	4
Free/Reduced Price Lunch	0.3	31.7	55.2	12.7	1.0	27.1	61.1	10.8
Not Eligible	0.1	10.2	50.5	39.3	0.2	8.6	57.2	34.0

Grade 7

Grade 7 - All

		Rea	ading			Mathe	matics			Scie	ence	
Levels	1	2	3	4	1	2	3	4	1	2	3	4
	0.5	22.0	56.8	20.7	1.6	15.6	55.0	27.7	7.0	13.6	55.7	23.8

Grade 7 - Gender

		Rea	ading			Mathe	matics			Sci	ence	
Levels	1	2	3	4	1	2	3	4	1	2	3	4
Male	0.7	26.1	55.4	17.9	2.1	17.1	52.8	28.0	7.9	13.0	52.8	26.4
Female	0.3	17.8	58.2	23.7	1.2	14.0	57.4	27.4	6.0	14.2	58.7	21.1

Grade 7 - Racial/Ethnic Background

		Rea	ding			Mathe	matics	_		Sci	ence	
Levels	1	2	3	4	1	2	3	4	1	2	3	4
White	0.2	14.2	57.6	28.0	0.7	9.1	53.4	36.7	2.9	7.1	55.2	34.8
Black	1.0	35.9	54.7	8.4	4.1	31.3	55.4	9.3	15.3	25.4	54.1	5.3
Hispanic	0.8	32.4	57.5	9.3	1.9	20.0	62.4	15.7	10.8	21.4	59.0	8.7
Asian/Pacific Islander	0.2	9.4	51.3	39.2	0.5	4.9	37.8	56.8	2.8	5.4	51.0	40.8
Native American	0.0	19.1	56.4	24.5	0.8	12.8	60.3	26.0	5.0	11.2	55.6	28.2
Multiracial/Ethnic	0.5	19.6	57.3	22.6	1.8	14.9	55.5	27.8	6.2	12.0	58.4	23.4

Grade 7 - Limited-English-Proficient

		Rea	lding			Mathe	matics			Sci	ence	
Levels	1	2	3	4	1	2	3	4	1	2	3	4
	2.3	64.0	32.0	1.7	4.7	38.5	51.0	5.8	25.6	35.2	37.3	1.9

Grade 7 - Migrant

Γ			Rea	ding			Mathe	matics			Sci	ence	
L	Levels	1	2	3	4	1	2	3	4	1	2	3	4
		0.0	46.2	48.7	5.1	9.3	20.9	62.8	7.0	14.3	21.4	61.9	2.4

Grade 7 - Students with Disabilities

		Rea	ading			Mathe	matics			Sci	ence	
Levels	1	2	3	4	1	2	3	4	1	2	3	4
IEP	2.7	59.0	34.6	3.7	8.3	44.0	42.0	5.7	24.1	26.5	42.5	6.8
Non-IEP	0.2	16.4	60.1	23.3	0.6	11.3	57.0	31.1	4.4	11.6	57.7	26.3

		Rea	ading			Mather	natics			Sci	ence	
Levels	1	2	3	4	1	2	3	4	1	2	3	4
Free/Reduced Price Lunch	0.9	34.1	56.3	8.8	2.9	24.7	59.3	13.1	12.2	21.9	57.1	8.7
Not Eligible	0.2	12.6	57.1	30.1	0.7	8.4	51.7	39.3	2.9	7.0	54.6	35.6

Grade 8

Grade 8 - All

		Reading 1 2 3 4				Mather	natics	
Levels	1	2	3	4	1	2	3	4
	0.4	16.0	74.6	9.0	0.8	17.5	54.5	27.2

Grade 8 - Gender

		Rea	ding			Mather	natics	
Levels	1	2	3	4	1	2	3	4
Male	0.5	19.0	72.5	7.9	0.9	18.6	53.1	27.4
Female	0.2	12.9	76.7	10.2	0.6	16.4	56.0	27.0

Grade 8 - Racial/Ethnic Background

		Rea	ding			Mather	natics	
Levels	1	2	3	4	1	2	3	4
White	0.2	10.0	77.2	12.6	0.4	10.3	53.4	35.9
Black	0.7	28.6	68.7	2.1	1.9	34.5	54.4	9.2
Hispanic	0.5	22.2	73.6	3.7	0.8	22.9	61.3	15.0
Asian/Pacific Islander	0.2	6.3	72.5	21.0	0.4	5.7	36.0	57.9
Native American	0.0	17.9	75.3	6.8	1.3	16.6	58.3	23.8
Multiracial/Ethnic	0.2	14.6	75.5	9.6	0.5	16.7	56.0	26.7

Grade 8 - Limited-English-Proficient

		Rea	ding		Mathematics					
Levels	1	2	3	4	1	2	3	4		
	1.4	51.9	46.3	0.5	2.3	43.3	48.8	5.6		

Grade 8 - Migrant

		Rea	ding		Mathematics					
Levels	1	2	3	4	1	2	3	4		
	0.0	46.4	53.6	0.0	0.0	46.4	50.0	3.6		

Grade 8 - Students with Disabilities

		Rea	ding			Mather	Mathematics					
Levels	1	2	3	4	1	2	3	4				
IEP	2.0	51.8	44.9	1.3	4.0	51.3	40.0	4.7				
Non-IEP	0.1	10.6	79.1	10.2	0.3	12.4	56.7	30.6				

Grade 8 - Economically Disadvantaged

		Rea	ding		Mathematics					
Levels	1	2	3	4	1	2	3	4		
Free/Reduced Price Lunch	0.6	25.8	70.5	3.0	1.3	28.1	58.1	12.4		
Not Eligible	0.1	8.6	77.7	13.6	0.4	9.4	51.8	38.4		

PRAIRIE STATE ACHIEVEMENT EXAMINATION (PSAE)

The following tables show the percentages of student scores in each of four performance levels. These levels were established with the help of Illinois educators who teach the grade levels and learning areas tested. Due to rounding, the sum of the percentages in the four performance levels may not always equal 100.

Level 1 Academic Warning -	Student work demonstrates limited knowledge and skills in the subject. Because of major gaps in learning, students apply knowledge and skills ineffectively.
Level 2 Below Standards -	Student work demonstrates basic knowledge and skills in the subject. However, because of gaps in learning, students apply knowledge and skills in limited ways.
Level 3 Meets Standards -	Student work demonstrates proficient knowledge and skills in the subject. Students effectively apply knowledge and skills to solve problems.
Level 4 Exceeds Standards -	Student work demonstrates advanced knowledge and skills in the subject. Students creatively apply knowledge and skills to solve problems and evaluate the results.

Grade 11

Grade 11 - All

		Reading				Mathe	ematics		Science			
Levels	1	2	3	4	1	2	3	4	1	2	3	4
	8.5	34.6	45.0	11.9	11.0	37.4	42.2	9.4	8.9	40.7	40.3	10.2

Grade 11 - Gender

		Rea	ading			Mathe	matics		Science				
Levels	1	2	3	4	1	2	3	4	1	2	3	4	
Male	10.6	34.8	42.8	11.8	11.2	34.5	42.7	11.6	9.2	36.8	40.8	13.2	
Female	6.3	34.5	47.1	12.1	10.8	40.2	41.8	7.3	8.5	44.4	39.8	7.2	

Grade 11 - Racial/Ethnic Background

		Rea	ding			Mathe	matics		Science			
Levels	1	2	3	4	1	2	3	4	1	2	3	4
White	5.0	26.5	52.5	15.9	5.9	30.6	51.0	12.4	4.5	32.1	49.5	13.9
Black	16.9	55.1	26.0	2.0	26.9	54.5	18.0	0.6	21.3	61.4	16.5	0.7
Hispanic	14.7	48.9	32.9	3.6	17.1	51.3	29.7	1.9	15.1	57.3	25.6	2.0
Asian/Pacific Islander	5.0	26.3	48.7	20.0	3.7	20.5	50.1	25.7	3.9	28.4	47.1	20.6
Native American	6.8	32.7	50.2	10.4	9.6	42.6	39.4	8.4	8.0	39.4	42.6	10.0
Multiracial/Ethnic	6.3	32.5	47.6	13.6	9.6	38.5	43.5	8.5	7.4	39.8	43.2	9.6

Grade 11 - Limited-English-Proficient

Γ			Reading				Mathe	matics		Science			
	Levels	1	2	3	4	1	2	3	4	1	2	3	4
		45.3	46.6	7.9	0.2	37.6	44.6	15.6	2.2	36.5	55.4	7.7	0.5

Grade 11 - Migrant

		Reading				Mathe	ematics		Science			
Levels	1	2	3	4	1	2	3	4	1	2	3	4
	38.9	33.3	27.8	0.0	30.6	61.1	8.3	0.0	33.3	61.1	5.6	0.0

Grade 11 - Students with Disabilities

		Reading				Mathe	matics		Science				
Levels	1	2	3	4	1	2	3	4	1	2	3	4	
IEP	40.3	42.8	14.7	2.1	46.7	41.2	10.9	1.2	40.0	46.1	12.1	1.8	
Non-IEP	4.5	33.6	48.7	13.1	6.6	36.9	46.1	10.4	5.0	40.0	43.8	11.2	

Grade 11 - Economicali	Srade 11 - Economically Disadvantaged														
		Rea	ading			Mathe	ematics		Science						
Levels	1	2	3	4	1	2	3	4	1	2	3	4			
Free/Reduced Price Lunch	16.3	50.4	30.2	3.0	21.6	52.1	24.8	1.5	18.0	58.2	22.1	1.7			
Not Eligible	4.8	27.3	51.8	16.0	6.1	30.5	50.3	13.1	4.6	32.6	48.7	14.1			

ILLINOIS ALTERNATE ASSESSMENT (IAA)

The Illinois Alternate Assessment (IAA) is administered to students with disabilities whose Individualized Education Programs (IEPs) indicate that participation in the ISAT or PSAE would not be appropriate. The table below presents the percentages of student scores in each of four performance levels.

Level 1 Entry -	Students do not demonstrate knowledge and skills in the subject through links to the Illinois Learning Standards.
Level 2Foundational -	Students demonstrate emerging knowledge and skills in the subject as linked to the Illinois Learning Standards. Students exhibit an ability to reproduce knowledge and skills.
Level 3 Satisfactory -	Students demonstrate basic knowledge and skills in the subject through links to the Illinois Learning Standards. Students exhibit an ability to associate their knowledge and skills.
Level 4 Mastery -	Students demonstrate knowledge and skills in the subject through links to the Illinois Learning Standards. Students exhibit the ability to apply their knowledge and skills.

Grade 3

Grade 3 - All												
		Read		Mathematics								
Levels	1	2	3	4	1	2	3	4				
	19.8	24.0	32.5	23.8	22.4	17.3	34.8	25.5				

Grade 3 - Gender

		Read	ding		Mathematics						
Levels	1	2	3	4	1	2	3	4			
Male	19.9	22.8	33.2	24.1	21.3	16.7	35.3	26.7			
Female	19.6	25.9	31.0	23.5	24.6	18.4	33.7	23.2			

Grade 3 - Racial/Ethnic Background

		Read	ding			Mathen	natics	
Levels	1	2	3	4	1	2	3	4
White	17.5	24.6	32.5	25.4	20.2	18.0	33.6	28.3
Black	24.9	21.3	30.8	23.0	25.9	18.9	33.9	21.3
Hispanic	17.8	26.1	33.7	22.5	22.5	14.4	39.9	23.2
Asian/Pacific Islander	30.8	26.9	26.9	15.4	33.3	17.9	25.6	23.1
Native American Multiracial/Ethnic	17.5	12.7	44.4	25.4	17.5	11.1	38.1	33.3
	17.5	12.1		20.4	17.5	11.1	50.1	00.0

Grade 3 - Limited-English-Proficient

		Read	ding			Mathen	natics	
Levels	1	2	3	4	1	2	3	4
	14.3	26.9	35.4	23.4	21.7	14.9	37.7	25.7

Grade 3 - Economically Disadvantaged

		Readi	ng			Mathem	natics	
Levels	1	2	3	4	1	2	3	4
Free/Reduced Price Lunch	17.2	20.9	33.9	28.0	20.4	15.6	36.3	27.7
Not Eligible	22.5	27.2	31.0	19.4	24.5	19.1	33.4	23.1

Grade 4

Grade 4 - All

			Rea	ding			Mathe	matics		Science				
Le	evels	1	2	3	4	1	2	3	4	1	2	3	4	
		20.7	20.0	34.7	24.6	16.9	17.9	35.5	29.7	15.3	17.8	26.1	40.8	

Grade 4 - Gender

			Rea	ding			Mather	matics		Science				
	Levels	1	2	3	4	1	2	3	4	1	2	3	4	
Male		21.5	20.1	33.8	24.6	17.4	17.6	33.6	31.5	15.8	18.3	24.4	41.4	
Female		19.0	19.9	36.7	24.5	16.0	18.7	39.0	26.4	14.3	16.7	29.3	39.6	

Grade 4 - Racial/Ethnic Background

		Rea	ding			Mathe	ematics		Science				
Levels	1	2	3	4	1	2	3	4	1	2	3	4	
White	18.3	19.3	35.1	27.3	14.0	17.6	37.3	31.1	12.4	17.7	26.4	43.5	
Black	23.3	21.6	33.7	21.4	21.8	18.1	33.7	26.4	20.0	19.2	24.7	36.1	
Hispanic	22.8	19.6	34.0	23.6	18.6	18.4	33.0	30.1	17.0	16.5	25.3	41.2	
Asian/Pacific Islander	33.8	20.0	30.8	15.4	26.2	16.9	32.3	24.6	23.1	21.5	29.2	26.2	
Native American													
Multiracial/Ethnic	14.1	21.2	42.4	22.2	9.1	20.2	37.4	33.3	9.2	15.3	31.6	43.9	

Grade 4 - Limited-English-Proficient

		Rea	ding			Mathe	ematics		Science				
Levels	1	2	3	4	1	2	3	4	1	2	3	4	
	22.4	19.9	34.2	23.6	19.3	17.4	39.1	24.2	17.4	18.6	26.1	37.9	

Grade 4 - Economically Disadvantaged

		Reading				Mathematics				Science			
Levels	1	2	3	4	1	2	3	4	1	2	3	4	
Free/Reduced Price Lunch	17.0	20.0	35.3	27.7	14.9	16.5	37.1	31.6	13.6	15.7	26.2	44.5	
Not Eligible	24.6	20.1	34.1	21.3	19.0	19.4	33.8	27.8	17.2	20.1	25.9	36.9	

Grade 5

Grade 5 - All Reading Mathematics Levels 1 2 3 4 1 2 4 3 23.4 18.0 23.0 35.6 15.5 19.8 41.4 23.3

Grade 5 - Gender

		Read	ding		Mathematics				
Levels	1	2	3	4	1	2	3	4	
Male	23.2	17.4	22.6	36.8	15.4	19.1	41.9	23.6	
Female	23.6	19.1	23.9	33.5	15.7	21.1	40.3	22.9	

Grade 5 - Racial/Ethnic Background

		Rea	ding	_	Mathematics					
Levels	1	2	3	4	1	2	3	4		
White	22.0	17.4	23.7	37.0	14.1	19.1	41.6	25.2		
Black	23.2	17.9	23.8	35.1	15.8	18.8	42.6	22.8		
Hispanic	25.4	19.9	20.5	34.1	17.9	24.0	37.9	20.2		
Asian/Pacific Islander	39.7	13.8	24.1	22.4	22.4	19.0	41.4	17.2		
Native American										
Multiracial/Ethnic	17.9	21.4	21.4	39.3	14.3	16.1	46.4	23.2		

Grade 5 - Limited-English-Proficient

		Read	ding		Mathematics				
Levels	1	2	3	4	1	2	3	4	
	23.7	20.9	23.7	31.7	13.7	28.8	37.4	20.1	

Grade 5 - Economically Disadvantaged

		Readi	ng		Mathematics				
Levels	1	2	3	4	1	2	3	4	
Free/Reduced Price Lunch	16.9	17.3	24.9	40.8	11.1	18.8	43.9	26.1	
Not Eligible	30.0	18.6	21.1	30.3	20.0	20.8	38.8	20.5	

Grade 6

Grade 6 - All

		Read	ding		Mathematics				
Levels	1	2	3	4	1	2	3	4	
	14.1	18.2	35.7	32.0	13.7	15.2	32.8	38.3	

Grade 6 - Gender

		Read	ding		Mathematics				
Levels	1	2	3	4	1	2	3	4	
Male	13.6	19.4	36.4	30.7	12.3	16.7	33.3	37.6	
Female	14.8	16.1	34.3	34.8	15.9	12.8	31.5	39.8	

Grade 6 - Racial/Ethnic Background

		Read	ding		Mathematics					
Levels	1	2	3	4	1	2	3	4		
White	12.4	17.5	35.9	34.2	11.5	14.3	34.2	40.0		
Black	14.8	17.9	35.6	31.7	16.8	14.7	32.7	35.8		
Hispanic	14.8	18.8	35.5	30.9	13.4	17.1	27.6	41.9		
Asian/Pacific Islander	29.9	22.4	31.3	16.4	24.2	22.7	31.8	21.2		
Native American										
Multiracial/Ethnic	12.5	23.2	37.5	26.8	12.7	20.0	36.4	30.9		

Grade 6 - Limited-English-Proficient

		Read	ding	-	Mathematics				
Levels	1	2	2 3 4		1	2	3	4	
	20.9	12.7	33.6	32.7	20.0	13.6	25.5	40.9	

Grade 6 - Economically Disadvantaged

		Readi	ng		Mathematics				
Levels	1	2	3	4	1	2	3	4	
Free/Reduced Price Lunch	11.6	15.6	37.2	35.5	12.5	12.6	32.6	42.3	
Not Eligible	16.9	21.2	33.8	28.1	15.1	18.2	32.9	33.8	

Grade 7

			Rea	ading			Mathen	natics		Science			
Le	evels	1	2	3	4	1	2	3	4	1	2	3	4
		15.1	19.6	41.5	23.9	15.5	14.5	41.3	28.6	11.3	16.6	28.6	43.5

Grade 7 - Gender

		Reading				Mathem	natics		Science				
Levels	1	2	3	4	1	2	3	4	1	2	3	4	
Male	14.6	20.5	40.0	24.9	15.4	14.7	39.6	30.4	10.8	17.3	27.9	44.0	
Female	16.0	18.0	43.8	22.2	15.9	14.2	44.5	25.4	12.2	15.3	30.1	42.4	

Grade 7 - Racial/Ethnic Background

		Reading				Mathen	natics		Science			
Levels	1	2	3	4	1	2	3	4	1	2	3	4
White	13.1	18.8	43.1	25.0	13.8	15.0	42.6	28.6	9.6	15.2	27.6	47.6
Black	16.4	20.6	37.7	25.4	17.5	14.9	37.1	30.5	13.6	16.4	27.4	42.6
Hispanic	18.8	18.8	40.9	21.5	18.0	11.6	42.8	27.6	13.0	19.3	32.9	34.8
Asian/Pacific Islander	20.0	33.3	35.0	11.7	18.3	25.0	41.7	15.0	13.3	25.0	33.3	28.3
Native American												
Multiracial/Ethnic	4.2	16.7	56.3	22.9	4.2	12.5	45.8	37.5	2.1	14.6	29.2	54.2

Grade 7- Limited-English-Proficient

ĺ			Reading				Matherr	natics		Science				
	Levels	1	2	3	4	1	2	3	4	1	2	3	4	
		22.1	16.4	41.4	20.0	20.7	10.0	40.0	29.3	13.6	22.9	28.6	35.0	

Grade 7 - Economically Disadvantaged

		Reading				Mathematics				Science				
Levels	1	2	3	4	1	2	3	4	1	2	3	4		
Free/Reduced Price Lunch	14.0	17.9	41.8	26.4	14.9	12.4	41.1	31.6	11.2	14.4	30.2	44.2		
Not Eligible	16.3	21.5	41.1	21.1	25.3	16.2	16.9	41.5	11.4	18.9	26.8	42.8		

Grade 8

Grade 8 - All Reading **Mathematics** Levels 1 2 3 4 1 2 3 4 17.9 13.9 36.6 31.6 12.3 19.2 37.4 31.1

Grade 8 - Gender

		Rea	ding			Mather	natics	
Levels	1	2	3	4	1	2	3	4
Male	18.0	13.7	38.4	30.0	12.5	19.2	37.3	31.1
Female	17.6	14.4	33.6	34.5	11.9	19.2	37.6	31.3

Grade 8 - Racial/Ethnic Background

		Rea	ding			Mathen	natics	
Levels	1	2	3	4	1	2	3	4
White	16.3	13.3	38.1	32.4	11.0	18.9	38.3	31.8
Black	21.1	14.7	32.5	31.7	15.1	19.8	37.0	28.2
Hispanic	17.0	14.4	38.8	29.8	9.6	19.9	37.2	33.2
Asian/Pacific Islander	24.6	13.8	33.8	27.7	23.1	21.5	30.8	24.6
Native American								
Multiracial/Ethnic	11.8	15.7	35.3	37.3	13.7	7.8	37.3	41.2

Grade 8 - Limited-English-Proficient

		Rea	ding		Mathematics					
Levels	1	2	3	4	1	2	3	4		
	23.7	22.0	34.7	19.5	15.3	27.1	34.7	22.9		

Grade 8 - Economically Disadvantaged

		Read	ing			Mathem	natics	
Levels	1	2	3	4	1	2	3	4
Free/Reduced Price Lunch	16.0	12.7	36.2	35.1	10.2	17.3	37.5	35.1
Not Eligible	19.8	15.1	37.0	28.1	14.5	21.1	37.4	27.0

Grade 11

Grade 11 - All

		Reading				Mather	matics		Science				
Levels	1	2	3	4	1	2	3	4	1	2	3	4	
	13.1	17.4	30.8	38.8	15.8	13.9	43.7	26.7	11.4	13.2	28.4	47.0	

Grade 11 - Gender

		Reading				Mather	natics		Science				
Levels	1	2	3	4	1	2	3	4	1	2	3	4	
Male	13.7	17.8	29.7	38.8	16.3	14.0	41.7	28.1	11.0	13.8	29.0	46.2	
Female	11.5	16.4	32.5	39.7	14.2	13.4	47.2	25.2	11.2	11.7	28.0	49.0	

Grade 11 - Racial/Ethnic Background

		Reading				Mathen	natics		Science				
Levels	1	2	3	4	1	2	3	4	1	2	3	4	
White	11.0	16.6	28.9	43.6	13.5	13.4	45.1	28.0	9.7	11.9	28.1	50.3	
Black	15.4	18.0	33.2	33.4	18.8	13.8	43.5	23.8	13.3	13.7	30.8	42.3	
Hispanic	14.6	19.2	34.1	32.1	17.2	15.8	40.0	27.0	11.6	16.8	28.4	43.2	
Asian/Pacific Islander	14.9	12.8	34.0	38.3	19.1	4.3	46.8	29.8	19.1	6.4	25.5	48.9	
Native American													
Multiracial/Ethnic	9.7	19.4	19.4	51.6	3.2	22.6	38.7	35.5	6.5	12.9	19.4	61.3	

Grade 11 - Limited-English-Proficient

		Reading				Mather	natics		Science				
Levels	1	2	3	4	1	2	3	4	1	2	3	4	
	9.6	23.1	40.4	26.9	9.8	19.6	49.0	21.6	7.8	17.6	27.5	47.1	

Grade 11 - Economically Disadvantaged

	Reading			Mathematics			Science					
Levels	1	2	3	4	1	2	3	4	1	2	3	4
Free/Reduced Price Lunch	8.4	15.5	34.8	41.3	11.3	12.2	47.1	29.3	7.3	10.4	28.7	53.6
Not Eligible	16.7	18.8	27.7	36.8	19.3	15.1	41.0	24.6	14.5	15.3	28.3	41.9

2009 ADEQUATE YEARLY PROGRESS (AYP) STATUS REPORT - STATE

Is the state making Adequate Yearly Progress (AYP)?	No
Is the state making AYP in Reading?	No
Is the state making AYP in Mathematics?	No

	Percent Tested on State Tests				Percent Meeting/Exceeding Standards *				Other Indicators					
	Read	ding	Mathe	matics	Reading Math			lathematic	athematics		Attendance Rate		Graduation Rate	
	%	Met AYP	%	Met AYP	%	Safe Harbor Target **	Met AYP	%	Safe Harbor Target **	Met AYP	%	Met AYP	%	Met AYP
State AYP Minimum Target	95.0		95.0		70.0			70.0			90.0		78.0	
All	99.7	Yes	99.7	Yes	75.4		Yes	80.4		Yes	93.7	Yes	87.1	Yes
White	99.9	Yes	99.9	Yes	83.9		Yes	87.1		Yes				
Black	99.4	Yes	99.4	Yes	59.2	62.7	No	62.7	65.0	No	93.4		76.7	
Hispanic	99.7	Yes	99.7	Yes	62.6	65.3	No	73.5		Yes	95.4		76.8	
Asian/Pacific Islander	99.9	Yes	99.9	Yes	87.6		Yes	92.6		Yes				
Native American	99.8	Yes	99.8	Yes	78.3		Yes	80.0		Yes				
Multiracial /Ethnic	99.7	Yes	99.7	Yes	78.4		Yes	82.7		Yes				
LEP	99.8	Yes	99.8	Yes	50.1	53.6	No	69.7		Yes	95.6		63.1	
Students with Disabilities	99.6	Yes	99.6	Yes	42.3	47.8	No	53.0	57.6	No	93.9		78.1	
Economically Disadvantaged	99.6	Yes	99.6	Yes	61.9	64.7	No	70.1		Yes	94.2		76.6	

Four Conditions Are Required For Making Adequate Yearly Progress (AYP):

1. At least 95% tested in reading and mathematics for every student group. If the current year participation rate is less than 95%, this condition may be met if the average of the current and preceding year rates is at least 95%, or if the average of the current and two preceding years is at least 95%. Only actual participation rates are printed. If the participation rate printed is less than 95% and yet this school makes AYP, it means that the 95% condition was met by averaging.

2. At least 70.0% meeting/exceeding standards in reading and mathematics for every group. For any group with less than 70.0% meeting/exceeding standards, a 95% confidence interval was applied. Subgroups may meet this condition through Safe Harbor provisions.***

3. If State did not make AYP solely because the IEP group fails to have 70.0% meeting/exceeding standards, 14% may be added to this variable in accordance with the federal 2% flexibility provision.

4. At least 90% attendance rate and at least 78% graduation rate.

* The Full Academic Year provision does not apply at the state level.

** Safe Harbor Targets of 70.0% or above are not printed.

***Subgroups with fewer than 45 students are not reported. Safe Harbor only applies to subgroups of 45 or more. In order for Safe Harbor to apply, a subgroup must decrease by 10% the percentage of scores that did not meet standards from the previous year plus meet the other indicators (attendance rate for non-high schools and graduation rate for high schools) for the subgroup. For subgroups that do not meet their Safe Harbor Targets, a 75% confidence interval is applied. Safe Harbor allows schools an alternate method to meet subgroup minimum targets on achievement.

FEDERAL SCHOOL IMPROVEMENT STATUS

Below is a list of the Title I funded schools in the State that are in Federal School Improvement Status as defined by the federal No Child Left Behind Act of 2001. Out of 3,910 schools statewide, 2,526 are Title I schools of which 721 schools or 18.4 percent (of all the schools) are in Federal School Improvement Status.

District Name	School ID	School Name	Years in School Improvement
Addison SD 4	190220040022002	Army Trail Elem School	1
Alton CUSD 11	410570110261006	Alton Middle School	2
Anna Jonesboro CHSD 81	020910810160001	Anna-Jonesboro High School	2
Arbor Park SD 145	140161450022003	Scarlet Oak Elem School	1
Argo CHSD 217	140162170160001	Argo Community High School	2
Armstrong Twp HSD 225	540922250170001	Armstrong High School	2
Aurora East USD 131	310451310220001 310451310221002 310451310221003 310451310221004 310451310222004 310451310222005 310451310222006 310451310222007 310451310222009 310451310222010 310451310222011 310451310222011 310451310222014 310451310222014	East High School C F Simmons Middle School K D Waldo Middle School Henry W Cowherd Middle School Olney C Allen Elem School C M Bardwell Elem School W S Beaupre Elem School L D Brady Elem School G N Dieterich Elem School John Gates Elem School Nicholas A Hermes Elem School C I Johnson Elem School Oak Park Elem School Mabel O Donnell Elem School Edna Rollins Elem School	7 9 9 2 2 1 1 1 1 1 1 1 1 1 1 1
Aurora West USD 129	310451290222007 310451290222008 310451290222009 310451290222015	Greenman Elem School Hall Elem School Hill Elem School Smith Elem School	1 1 1 1
Barrington CUSD 220	340492200262003	Sunny Hill Elem School	1
Beardstown CUSD 15	460090150262003	Gard Elementary School	1
Belleville Twp HSD 201	500822010170001 500822010170002	Belleville High School-East Belleville High School-West	1 2

Bellwood SD 88	4404000000004		
	140160880022001	Grant Elem School	1
Belvidere CUSD 100			
	040041000262005	Lincoln Elem School	1
	040041000262008	Washington Elem School	1
Benton CCSD 47			
	210280470041002	Benton Grade Sch 5-8	1
	210280470042001	Benton Grade Sch K-4	1
Benton Cons HSD 103			
	210281030130001	Benton Cons High School	1
Berkeley SD 87			
	140160870022007	J W Riley Elem School	1
Berwyn North SD 98			
	140160980021004	Lincoln Middle School	3
	140160980022001	Prairie Oak School	1
	140160980022002	Karel Havlicek Elem School	1
Berwyn South SD 100			
	140161000021002	Heritage Middle School	1
	140161000021003	Freedom Middle School	1
	140161000022006	Pershing Elem School	1
Bloom Twp HSD 206	1101000001-0001		_
	140162060170001 140162060170002	Bloom High School Bloom Trail High School	7 7
	140102000170002	Bloom Trail High School	I
Bradley Bourbonnais CHSD 307	200402070400004	Dradley Doughors and Ollight Only at	4
	320463070160001	Bradley-Bourbonnais C High School	1
Bremen CHSD 228	10100000100000		-
	140162280160003	Hillcrest High School	7
Brooklyn UD 188			
	500821880220001	Lovejoy Technology Academy	7
	500821880221001	Lovejoy Middle School	9 1
	500821880222001	Lovejoy Elementary School	1
Bushnell Prairie City CUSD 170	00000470000004	Duckerell Desire Otto Uttob Och	L
	260621700260001	Bushnell-Prairie City High Sch	1
Cahokia CUSD 187			
	500821870260011	Cahokia High School	5
	500821870261012 500821870262002	Wirth Middle School Centerville Elem School	6
	200021070202002		1
Cairo USD 1	0000004000004	Cairo Ir/Cr Llick Cohool	-
	020020010220001	Cairo Jr/Sr High School	7
Calumet City SD 155			-
	140161550021001	Wentworth Jr High School	9
	140161550022004	Wentworth Intermediate School	1
Calumet Public SD 132			
	140161320022001	Burr Oak Elem School	4
	140161320022002 140161320022003	Calumet Elem School Burr Oak Academy	1 2
	140101320022003	Duit Oak Acauelly	Z

	300391650160001	Carbondale Comm H S	6
Carbondale ESD 95	00000050004004		<u>^</u>
	300390950021004	Carbondale Middle School	6
Cartula CLICD 1			
Carlyle CUSD 1	120140010201001	Carlula Juniar Llink Cabaal	0
	130140010261001	Carlyle Junior High School	2
Carrier Mills-Stonefort CUSD 2			
Carrier Millis-Stonelon COSD 2	200830020262002	Carrier Mills-Stonefort Elem Sch	1
	2000300202020202		I
CCSD 168			
	140161680042002	Wagoner Elem	2
CCSD 62			
	140160620042011	South Elem School	1
Centralia HSD 200			
	130582000170001	Centralia High School	6
Champaign CUSD 4			
	090100040262020	Washington Elem School	1
Chester CUSD 139	4505040000000		2
	450791390262002	Chester Elem School	2
Chicago Heighte SD 170			
Chicago Heights SD 170	140161700021001	Washington Junior High	0
	140161700021001	Washington Junior High	9
		McKinley Elementary School	2
	140161700022005	Wilson Elem School	9
	140161700022006	Dr Charles E Gavin Elem School	3
	140161700022013	Lincoln Elem School	8
CHSD 117	240404470400004	Antiach Comm Llink Cohool	4
	340491170160001	Antioch Comm High School	1
CHSD 218			
	140162180160001	DD Eisenhower High Sch (Campus)	7
	140102100100001		1
CHSD 94			
	190220940160001	Community High School	2
		, ,	
Cicero SD 99			
	140160990021002	Unity Jr High School	3
	140160990022001	Daniel Burnham Elem School	9
	140160990022002	Cicero East Elem School	9
	140160990022003	Columbus East Elem School	1
	140160990022004	Drexel Elem School	4
	140160990022005	Goodwin Elementary School	1
	140160990022006	Abe Lincoln Elem School	1
	140160990022008	T Roosevelt Elem School	9
	140160990022010	Woodrow Wilson Elem School	1
	140160990022013	Liberty Elem School	9
	140160990022013	Cicero West Elementary School	9
	140160990022014	Columbus West Elementary School	9
	140100330022013	Solumbus west Liementary SCI001	9
City of Chicago SD 299			
	150162990250001	Amundsen High School	7
	150162990250003	Bogan High School	4
	150162990250006	Carver Military Academy HS	10
	150162990250008	Crane Technical Prep High School	10
	150162990250011	Farragut Career Academy HS	10
	100102000011	, anagut barbor / badoniy no	10

150162990250012	Fenger Academy High School	7
150162990250013	Foreman High School	7
150162990250015	Gage Park High School	7
150162990250016	Harlan Community Academy HS	7
150162990250017	Harper High School	10
150162990250019	Hirsch Metropolitan High School	7
150162990250020	Hubbard High School	7
150162990250021	Hyde Park Academy High School	7
150162990250022	Kelly High School	7
150162990250023	Kelvyn Park High School	7
150162990250024	Kennedy High School	4
150162990250026	Lake View High School	7
150162990250029	Marshall Metropolitan High School	10
15016299025002C	Acad Of Comm & Tech Charter HS	7
150162990250030	Mather High School	4
150162990250034	Phillips Academy High School	7
150162990250035	Roosevelt High School	4
150162990250036	Schurz High School	7
	-	-
150162990250037	Senn High School	7
15016299025003C	Perspectives Charter High School	1
150162990250041	Steinmetz Academic Centre HS	4
150162990250042	Sullivan High School	7
150162990250044	Tilden Career Communty Academy HS	10
150162990250048	Washington, G High School	4
150162990250049	Wells Community Academy HS	10
15016299025004C	Youth Connections Charter HS	7
15016299025005C	North Lawndale Charter HS	7
15016299025006C	Noble Street Charter High School	2
15016299025007C	Young Womens Leadership Chrtr HS	3
15016299025008C	ASPIRA Charter High School	3
	-	
15016299025009C	Ace Technical Charter High School	2
150162990250526	Chicago Vocational Career Acad HS	7
150162990250529	Best Practice High School	7
150162990250531	Dunbar Vocational Career Acad HS	4
150162990250534	Prosser Career Academy HS	7
150162990250536	Richards Career Academy HS	10
150162990250537	Simeon Career Academy High School	7
150162990250543	Corliss High School	6
150162990250545	Clemente Community Academy HS	7
150162990250616	Manley Career Academy High School	10
150162990250617	Curie Metropolitan High School	7
150162990250763	Julian High School	7
150162990250766	Robeson High School	7
150162990250767	Juarez Community Academy HS	7
150162990250779		7
	Hancock College Preparatory HS	
150162990250795	Chicago Military Academy HS	3
150162990250798	Dyett High School	6
150162990250799	Hope College Prep High School	4
150162990250800	Bowen Environmental Studies HS	4
150162990250801	Chicago Discovery Academy HS	5
150162990250802	Entrepreneurshp High School	4
150162990250803	Phoenix Military Academy HS	5
150162990250804	School Of The Arts High School	4
150162990250805	School Of Technology High School	3
150162990250806	School Of Leadership High School	4
150162990250809	Global Visions High School	3
150162990250820	Chicago Academy High School	2
150162990250820		2
	New Millenium Health High School	2
150162990250825	North-Grand High School	Z

150162990250826	Raby High School	2
150162990250827	Clark Acad Prep Magnet High Schl	1
150162990250828	Rickover Naval Academy High Schl	1
150162990250829	Uplift Community High School	2
150162990250830	World Language High School	1
150162990250831	Douglass Academy High School	2
150162990250834	Bronzeville Scholastic HS	1
150162990250835	School Of Social Justice HS	1
150162990250836	Multicultural Arts High School	1
150162990250837	Infinity Math, Science & Tech HS	1
15016299025201C	Chicago International Charter	7
150162990252046	Jackson, M Elem School	9
150162990252047	Morgan Elem School	9
15016299025204C	University of Chicago Chrtr Schl	1
150162990252051	Addams Elem School	3
150162990252055	Altgeld Elem School	9
150162990252056	Andersen, H C Elem Community Acad	9
150162990252058	Armour Elem School	9
150162990252059	Armstrong, G Elem Intl Studies	6
15016299025205C	UNO Network Flem Charter School	1
150162990252061	Attucks Elem School	10
150162990252063	Avalon Park Elem School	6
150162990252063	Avaion Park Elem School	0 1
	Banneker Elem School	-
150162990252065		9
150162990252067	Barry Elem School	3
150162990252068	Barton Elem School	9
150162990252069	Bass Elem School	9
150162990252070	Bateman Elem School	1
150162990252072	Nicholson Elem Math & Science	9
150162990252080	Beidler Elem School	9
150162990252084	Bethune Elem School	10
150162990252088	Bond Elem School	9
150162990252089	Boone Elem School	3
150162990252090	Bradwell Comm Arts & Sci Elem Sch	9
150162990252092	Haley Elem Academy	9
150162990252095	Bridge Elem School	2
150162990252097	Brown, W Elem School	1
150162990252098	Brownell Elem School	9
150162990252100	Bouchet Elem Math & Science Acad	9
150162990252102	Burbank Elem School	9
150162990252103	Burke Elem School	9
150162990252106	Castellanos Elem School	9
150162990252107	Burnside Elem Scholastic Academy	1
150162990252110	Brunson Math & Sci Specialty Elem	6
150162990252118	Cameron Elem School	9
150162990252122	Carroll Elem School	4
150162990252123	Carter Elem School	1
150162990252127	Cather Elem School	10
150162990252128	Chalmers Elem Specialty School	9
150162990252130	Chase Elem School	9
150162990252132	Clay Elem School	2
150162990252134	Clinton Elem School	3
150162990252139	Cook Elem School	9
150162990252142	Cooper Elem Dual Language Academy	1
150162990252145	Corkery Elem School	7
150162990252147	Crown Elem Comm Acd Fine Arts Ctr	9
150162990252148	Darwin Elem School	9
150162990252149	Davis, N Elem School	9
150162990252150	Dawes Elem School	6
		v

150162990252152	Delano Elem School	9
150162990252153	Deneen Elem School	9
150162990252160	Disney Elem Magnet School	3
150162990252175	Dulles Elem School	9
150162990252176	Dumas Elem School	9
150162990252179	Dvorak Elem Specialty Academy	5
	Earle Elem School	
150162990252180		9
150162990252181	Eberhart Elem School	9
150162990252185	Edwards Elem School	3
150162990252187	Ellington Elem School	9
150162990252188	Armstrong, L Elem Math & Sci	2
150162990252189	Emmet Elem School	9
150162990252191	Esmond Elem School	9
150162990252194	Falconer Elem School	6
150162990252195	Faraday Elem School	10
150162990252201	Fermi Elem School	9
150162990252203	Field Elem School	9
150162990252203	Fiske Elem School	9
150162990252209	Fuller Elem School	9
150162990252210	Fulton Elem School	9
150162990252211	Funston Elem School	1
150162990252212	Gale Elem Community Academy	9
150162990252213	Gallistel Elem Language Academy	9
150162990252215	Gary Elem School	9
150162990252216	Woods Elem Math & Science Academy	9
150162990252221	Goldblatt Elem School	9
150162990252222	Gompers Elem Fine Arts Opt School	9
150162990252224	Graham, A Elem School	9
150162990252226	Gray Elem School	2
150162990252229	Greene, N Elem School	2
		1
15016299025222C	Bronzeville Lighthouse Elem Chrtr	-
150162990252230	Gregory Math & Sci Elem Academy	9
150162990252231	Gresham Elem School	9
150162990252233	Guggenheim Elem School	9
150162990252235	Haines Elem School	1
150162990252236	Gillespie Elem School	9
150162990252239	Hale Elem School	1
15016299025223C	Catalyst Elem Charter School	1
150162990252241	Hamline Elem School	10
150162990252242	Hammond Elem School	1
150162990252246	Harvard Elem School	9
150162990252247	Haugan Elem School	2
150162990252252	Hayt Elem School	4
150162990252254	Healy Elem School	3
150162990252255	Hearst Elem School	9
150162990252256	Hedges Elem School	9
	5	9
150162990252258	Henderson Elem School	
150162990252260	Henry Elem School	9
150162990252261	Henson Elem School	9
150162990252262	Herbert Elem School	9
150162990252263	Herzl Elem School	9
150162990252265	Hibbard Elem School	3
150162990252267	Hinton Elem School	9
150162990252269	Holden Elem School	1
150162990252270	Holmes Elem School	9
150162990252273	Howe Elem School	9
150162990252280	Hurley Elem School	4
150162990252287	Jenner Elem Academy Of The Arts	9
150162990252289	Pilsen Elem Community Academy	1
100102000202203	noon Lion Community Adduciny	1

1601629025229 Jungman Elem School 9 150162900252294 Kershaw Elem School 9 150162900252295 Key Elem School 9 150162900252297 King Elem School 9 150162900252297 King Elem School 9 15016290025207 Laflword Elem School 9 15016290025207 Laflword Elem School 9 15016290025207 Laflword Elem School 9 15016290025201 Laflword Elem School 9 15016290025213 Linby Elem School 9 15016290025216 Lloyd Elem School 9 15016290025221 Lowett Elem School 9 15016290025224 Mariene Elem School 9 15016290025225 Mariene Elem School 9 15016290025226 Mariene Elem School 9 15016290025230 Maruette Elem School 9			
16016299025224Kershaw Elem School916016299025226Kilme Elem School916016299025226Kilme Elem School916016299025205Lafaytel Elem School916016299025205Lafaytel Elem School916016299025205Lafaytel Elem School916016299025205Lafaytel Elem School916016299025211Lewick Elem School916016299025211Lewick Elem School916016299025216Lipot Elem School916016299025216Lipot Elem School9160162990252216Lipot Elem School9160162990252216Lipot Elem School9160162990252216Lovet Elem School916016299025222Lawerece Elem School916016299025223Marion Elem School916016299025234Marion Elem School916016299025235Marconi Elem School916016299025236Marconi Elem School916016299025237May Elem School916016299025234Mason Elem School916016299025234Mason Elem School916016299025235Marconi Elem School916016299025234Mason Elem School916016299025234Macornick Elem School916016299025234Macornick Elem School916016299025235Morick Elem School916016299025236More Elem School916016299025237More Elem School916016299025238	150162990252290	Johnson Elem School	9
150162990252295 Key Elem School 9 15016299025297 Kimer Elem School 9 15016299025207 King Elem School 9 15016299025207 Latayette Elem School 9 15016299025207 Lathyop Elem School 9 15016299025207 Lathyop Elem School 9 15016299025213 Liby Elem School 9 15016299025214 Lewis Elem School 9 15016299025215 Linne Elem School 9 15016299025216 Loyd Elem School 9 15016299025221 Lovett Elem School 9 15016299025222 Marence Elem School 9 15016299025232 Marence Elem School 9 15016299025232 Marence Elem School 9 15016299025233 Marayet Elem School 9 15016299025234 Maron Elem School 9 15016299025233 Maray Elem School 9 15016299025234 Marayet Elem School 9 15016299025234 McCorrkie Elem School 9 150162990	150162990252292	Jungman Elem School	1
150162990252295 Key Elem School 9 15016299025297 Kimer Elem School 9 15016299025207 King Elem School 9 15016299025207 Latayette Elem School 9 15016299025207 Lathyop Elem School 9 15016299025207 Lathyop Elem School 9 15016299025213 Liby Elem School 9 15016299025214 Lewis Elem School 9 15016299025215 Linne Elem School 9 15016299025216 Loyd Elem School 9 15016299025221 Lovett Elem School 9 15016299025222 Marence Elem School 9 15016299025232 Marence Elem School 9 15016299025232 Marence Elem School 9 15016299025233 Marayet Elem School 9 15016299025234 Maron Elem School 9 15016299025233 Maray Elem School 9 15016299025234 Marayet Elem School 9 15016299025234 McCorrkie Elem School 9 150162990	150162990252294	-	9
150162990252296 Kime Elem School 9 150162990252301 Kohn Elem School 9 150162990252305 Lafayetle Elem School 9 150162990252309 Lathrop Elem School 9 150162990252311 Lewis Elem School 9 150162990252315 Libby Elem School 9 150162990252316 Libby Elem School 9 150162990252317 Locke, J Elem School 9 150162990252316 Liovel Elem School 9 150162990252317 Lovekl Elem School 9 150162990252321 Lowell Elem School 9 150162990252324 Maaione Elem School 9 150162990252326 Manerre Elem School 9 150162990252330 Marou Elem School 9 150162990252331 Marson Elem School 9 150162990252334 Marson Elem School 9 15016299025234 Marson Elem School 9 15016299025234 Marcori Elem School 9 15016299025234 McCayt Elem School 9		Key Flem School	
150162990252297 King Elem School 9 150162990252305 Lafayette Elem School 9 150162990252307 Lathrop Elem School 9 150162990252313 Libty Elem School 9 150162990252313 Libty Elem School 9 150162990252315 Linne Elem School 9 150162990252315 Linne Elem School 9 150162990252316 Lovett Elem School 9 150162990252317 Lovett Elem School 9 150162990252321 Lovett Elem School 9 150162990252324 Mariere Elem School 9 150162990252324 Mariere Elem School 9 150162990252326 Mariere Elem School 9 150162990252330 Marguette Elem School 9 150162990252334 Mason Elem School 9 15016299025234 Mason Elem School 9 15016299025234 Mason Elem School 9 15016299025234 McCarnick Elem School 9 15016299025234 McCarnick Elem School 9		•	
150162990252301 Kon Elem School 9 150162990252307 Laftwap Elem School 9 150162990252301 Lawndale Elem Community Academy 9 150162990252313 Lewis Elem School 9 150162990252314 Lewis Elem School 9 150162990252315 Line Elem School 9 150162990252317 Lovet Elem School 9 150162990252317 Lovet Elem School 9 150162990252314 Lovet Elem School 9 150162990252324 Madison Elem School 9 150162990252330 Maroni Elem School 9 15016299025234 Mason Elem School 9 15016299025234 Mason Elem School 9 15016299025234 Macornick Elem School 9 15016299025234 McCornick Elem School 9 15016299025234 McCornick Elem School 9			
150162990252305Lafayette Elem School9150162990252307Lawnale Elem School9150162990252311Lewis Elem School9150162990252315Linne Elem School9150162990252316Linde Elem School9150162990252317Locke, J Elem School9150162990252316Linde Elem School9150162990252317Locke, J Elem School9150162990252316Lovett Elem School9150162990252321Lovett Elem School9150162990252324Madison Elem School9150162990252325Manierre Elem School9150162990252326Manierre Elem School9150162990252329Marconi Elem Community Academy9150162990252330Marconi Elem School9150162990252331Marconi Elem School9150162990252331Marconi Elem School9150162990252334Mason Elem School9150162990252340McCarkle Elem School9150162990252340McCarkle Elem School9150162990252340McCarkle Elem School9150162990252340McCarkle Elem School9150162990252340Mollison Elem School9150162990252340Mollison Elem School9150162990252340Moore Elem School9150162990252340Moore Elem School9150162990252340Moore Elem School9150162990252340Moore Elem School9150162990252340Moore Elem Scho		•	
150162990252307 Lathrop Elem School 9 150162990252313 Liewis Elem School 9 150162990252313 Lieby Elem School 9 150162990252315 Linne Elem School 9 150162990252316 Loyd Elem School 9 150162990252317 Locke, J Elem School 9 150162990252319 Lovett Elem School 9 150162990252321 Lovett Elem School 9 150162990252324 Madison Elem School 9 150162990252326 Manierre Elem School 9 150162990252329 Maroni Elem Community Academy 9 150162990252330 Marguette Elem School 9 150162990252331 Marsh Elem School 9 150162990252334 Marsh Elem School 9 150162990252340 McCarkle Elem School 9 150162990252340 McCarkle Elem School 9 150162990252344 McKay Elem School 9 150162990252345 Moroe Elem School 9 150162990252344 Molison Elem School 9			
150162990252309 Lawndale Elem Community Academy 9 150162990252313 Lewis Elem School 9 150162990252315 Linne Elem School 9 150162990252315 Loyd Elem School 9 150162990252317 Locke, J Elem School 9 150162990252311 Lowell Elem School 9 150162990252321 Lowell Elem School 9 150162990252324 Madison Elem School 9 150162990252326 Manierre Elem School 9 150162990252326 Manierre Elem School 9 150162990252330 Marconi Elem Community Academy 9 150162990252330 Marconi Elem School 9 150162990252331 Marsh Elem School 9 150162990252330 Maryer Elem School 9 150162990252337 Mayer Elem School 9 150162990252340 McCorkike Elem School 9 150162990252340 McCorkike Elem School 9 150162990252344 McCorkike Elem School 9 150162990252355 Moore Elem School 9 150162990252356 Moore Elem School <		•	
150162990252311 Lewis Elem School 9 150162990252315 Libby Elem School 9 150162990252316 Lingd Elem School 9 150162990252316 Lovek, JElem School 4 150162990252311 Lovek, JElem School 9 150162990252321 Lovek Elem School 9 150162990252324 Marione Elem School 9 150162990252325 Marierre Elem School 9 150162990252326 Marierre Elem School 9 150162990252328 Maroni Elem School 2 150162990252330 Marquette Elem School 2 150162990252331 Marso Elem School 2 150162990252334 Mason Elem School 9 150162990252340 McCornick Elem School 9 150162990252350 Moore Elem School 9 150162990252351 Moore Elem School 9 <td>150162990252307</td> <td>•</td> <td></td>	150162990252307	•	
150162990252313 Libby Elem School 9 150162990252316 Lioyd Elem School 9 150162990252317 Lovelt Elem School 9 150162990252319 Lovett Elem School 9 150162990252321 Lovelt Elem School 9 150162990252324 Marison Elem School 9 150162990252325 Mariere Elem School 9 150162990252326 Mariere Elem School 9 150162990252326 Mariere Elem School 9 150162990252330 Marconi Elem Community Academy 9 150162990252331 Marsh Elem School 2 150162990252331 Marsh Elem School 9 150162990252334 Mason Elem School 9 150162990252340 McCorkle Elem School 1 150162990252340 McCorkle Elem School 1 150162990252341 McCorkle Elem School 1 150162990252345 Molison Elem School 9 150162990252355 Morae Elem School 9 150162990252356 Morae Elem School 9 150162990252356 Morae Elem School 9	150162990252309	Lawndale Elem Community Academy	
150162990252315 Linne Elem School 9 150162990252317 Lovet, J Elem School 4 150162990252317 Lovet Elem School 9 150162990252321 Lowel Elem School 9 150162990252322 Lawrence Elem School 9 150162990252326 Manierre Elem School 9 150162990252326 Manierre Elem School 9 150162990252326 Marioni Elem Community Academy 9 150162990252330 Marquette Elem School 2 150162990252331 Marson Elem School 2 150162990252331 Marson Elem School 9 150162990252334 Mason Elem School 9 150162990252336 Mayer Elem School 4 150162990252340 McCorkle Elem School 9 150162990252340 McCorkle Elem School 9 150162990252340 McCarkle Elem School 9 150162990252354 Moldy Elem School 9 150162990252355 Morroe Elem School 9 150162990252364 Molison Elem School 9 <td>150162990252311</td> <td>Lewis Elem School</td> <td>9</td>	150162990252311	Lewis Elem School	9
150162990252316Lloyd Elem School9150162990252317Loxek, Jelem School9150162990252321Lovett Elem School9150162990252322Lawrence Elem School9150162990252324Marierne Elem School9150162990252325Manierne Elem School9150162990252326Man Elem School9150162990252329Marconi Elem School9150162990252330Marquette Elem School9150162990252331Marsh Elem School2150162990252334Mason Elem School9150162990252335Marsh Elem School9150162990252336Mayer Elem School9150162990252337Mayer Elem School9150162990252336Mayer Elem School9150162990252340McCorreik Elem School9150162990252341McCorreik Elem School9150162990252354Molison Elem School9150162990252354Molison Elem School9150162990252355Moore Elem School9150162990252356Moore Elem School9150162990252357Morril Elem School9150162990252358Moore Elem School9150162990252359Nairt Elem School9150162990252373Nightingale Elem School9150162990252374Nixon Elem School9150162990252375Nobel Elem School9150162990252375Nobel Elem School9150162990252374Nixon Elem School9 <t< td=""><td>150162990252313</td><td>Libby Elem School</td><td>9</td></t<>	150162990252313	Libby Elem School	9
150162990252317 Locke, J Elem School 9 150162990252321 Lowell Elem School 9 150162990252322 Lawrence Elem School 9 150162990252324 Madison Elem School 9 150162990252326 Manierre Elem School 9 150162990252320 Marconi Elem Community Academy 9 150162990252330 Marquette Elem School 9 150162990252331 Mars Elem School 9 150162990252331 Marson Elem School 9 150162990252337 Mayer Elem School 4 150162990252337 Mayer Elem School 9 150162990252340 McCorkle Elem School 9 150162990252340 McCorkle Elem School 9 150162990252340 McCorkle Elem School 9 150162990252354 Moldy Elem School 9 150162990252355 Morron Elem School 9 150162990252364 Moos Elem School 9 150162990252365 Moort Elem School 9 150162990252364 Moos Elem School 9	150162990252315	Linne Elem School	9
150162990252317 Locke, J Elem School 9 150162990252321 Lowell Elem School 9 150162990252322 Lawrence Elem School 9 150162990252324 Madison Elem School 9 150162990252326 Manierre Elem School 9 150162990252320 Marconi Elem Community Academy 9 150162990252330 Marquette Elem School 9 150162990252331 Mars Elem School 9 150162990252331 Marson Elem School 9 150162990252337 Mayer Elem School 4 150162990252337 Mayer Elem School 9 150162990252340 McCorkle Elem School 9 150162990252340 McCorkle Elem School 9 150162990252340 McCorkle Elem School 9 150162990252354 Moldy Elem School 9 150162990252355 Morron Elem School 9 150162990252364 Moos Elem School 9 150162990252365 Moort Elem School 9 150162990252364 Moos Elem School 9	150162990252316	Llovd Elem School	9
150162990252319 Lovett Elem School 9 150162990252324 Lawrence Elem School 9 150162990252324 Madison Elem School 9 150162990252326 Marierre Elem School 9 150162990252328 Man Elem School 9 150162990252330 Marquette Elem School 2 150162990252331 Marsh Elem School 2 150162990252334 Mason Elem School 9 150162990252334 Mason Elem School 9 150162990252334 Mason Elem School 9 150162990252340 McCorkle Elem School 9 150162990252355 Moros Elem School 9 150162990252354 Molison Elem School 9 150162990252355 Moros Elem School 9 15016299025236 Moas Elem School 9 15016299025236 Moaset Elem School 9 <tr< td=""><td>150162990252317</td><td></td><td>4</td></tr<>	150162990252317		4
150162990252321 Lowell Elem School 9 150162990252322 Lawrence Elem School 9 150162990252324 Madison Elem School 9 150162990252328 Manierre Elem School 9 150162990252329 Marconi Elem School 9 150162990252330 Marquette Elem School 9 150162990252331 Marson Elem School 9 150162990252334 Mason Elem School 9 150162990252334 Mason Elem School 9 150162990252334 Mason Elem School 9 150162990252344 McCornick Elem School 9 150162990252344 McCornick Elem School 9 150162990252345 McCornick Elem School 9 150162990252345 Moclor Elem School 9 150162990252355 Moros Elem School 9 150162990252356 Moros Elem School 9 150162990252365 Moros Elem School 9 150162990252365 Moras Elem School 9 150162990252364 Noart Elem School 9			9
15016299025232Lawrence Elem School9150162990252326Manison Elem School9150162990252328Mann Elem School9150162990252329Marconi Elem Community Academy9150162990252330Marquette Elem School9150162990252331Marson Elem School2150162990252334Mason Elem School9150162990252335May Elem Community Academy9150162990252334Mason Elem School9150162990252337May Elem Community Academy9150162990252340McCorkie Elem School9150162990252341McCorkie Elem School9150162990252345McCorkie Elem School9150162990252345McCorkie Elem School9150162990252355Moroe Elem School9150162990252356Moora Elem School9150162990252356Moora Elem School9150162990252356Moora Elem School9150162990252368Nash Elem School9150162990252364Mozart Elem School9150162990252365Moora Elem School9150162990252364Neart Elem School9150162990252375Nobel Elem School9150162990252381Oglesby Elem School9150162990252382Okeeffe Elem School9150162990252384Okeeffe Elem School9150162990252384Okeeffe Elem School9150162990252384Okeeffe Elem School9150162990252384Okeeffe Elem			
15016299025232 Madison Elem School 9 150162990252328 Mann Eren School 9 150162990252329 Marconi Elem Community Academy 9 150162990252330 Marconi Elem School 9 150162990252331 Marsh Elem School 9 150162990252334 Mason Elem School 9 150162990252334 Mason Elem School 9 150162990252340 McCorkle Elem School 9 150162990252340 McCorkle Elem School 9 150162990252340 McCormick Elem School 9 150162990252340 McCormick Elem School 9 150162990252340 McCormick Elem School 9 150162990252352 Melody Elem School 1 150162990252354 Mollison Elem School 9 150162990252355 Monroe Elem School 9 150162990252364 Mount Vernon Elem School 9 150162990252365 Mozart Elem School 9 150162990252368 Nash Elem School 9 150162990252374 Nixon Elem School 9<			
150162990252326 Manierre Elem School 9 150162990252328 Mano Elem School 9 150162990252330 Marquette Elem School 2 150162990252331 Marsh Elem School 2 150162990252334 Mason Elem School 9 150162990252334 Mason Elem School 9 150162990252337 May Elem Community Academy 9 150162990252340 McCorkie Elem School 4 150162990252341 McCorkie Elem School 9 150162990252340 McKay Elem School 9 150162990252341 McCornick Elem School 9 150162990252345 Melody Elem School 9 150162990252354 Molison Elem School 9 150162990252355 Monroe Elem School 9 150162990252364 Mosta K Sci School 9 150162990252355 Moorat Elem School 9 150162990252362 Mount Vernon Elem School 9 150162990252363 Mozat Elem School 9 150162990252374 Nixon Elem School 9			
150162990252328 Mann Elem School 9 150162990252330 Marconi Elem Community Academy 9 150162990252331 Marsh Elem School 9 150162990252334 Mason Elem School 9 150162990252336 May Elem Community Academy 9 150162990252337 Mayer Elem School 4 150162990252337 Mayer Elem School 9 150162990252340 McCorrlke Elem School 9 150162990252340 McCorrlke Elem School 9 150162990252340 McCorrlke Elem School 9 150162990252352 Melody Elem School 9 150162990252354 Mollison Elem School 9 150162990252355 Moore Elem School 9 150162990252356 Mooral Elem School 9 150162990252361 Mourt Vernon Elem School 9 150162990252363 Mozart Elem School 9 150162990252364 Nash Elem School 9 150162990252375 Nobel Elem School 9 150162990252374 Nixon Elem School 9 150162990252380 Peicelem School 9			
150162990252329 Marconi Elem Community Academy 9 150162990252330 Marquette Elem School 2 150162990252331 Marsh Elem School 9 150162990252334 Mason Elem School 9 150162990252334 Mayen Elem School 4 150162990252337 Mayer Elem School 9 150162990252334 McCorkle Elem School 9 150162990252340 McCorkle Elem School 9 150162990252340 McCormick Elem School 9 150162990252340 McCherson Elem School 1 150162990252352 Melody Elem School 1 150162990252354 Mollison Elem School 9 150162990252355 Monroe Elem School 9 150162990252364 Moulison Elem School 9 150162990252365 Moorat Elem School 9 150162990252364 Mount Vernon Elem School 9 150162990252365 Nobal Elem School 9 150162990252373 Nightingale Elem School 9 150162990252381 Oglesby Elem School			
150162990252330 Marquette Elem School 9 150162990252334 Mason Elem School 9 150162990252334 Mason Elem School 9 150162990252336 May Elem Community Academy 9 150162990252337 Mayer Elem School 4 150162990252340 McCortike Elem School 9 150162990252341 McCornick Elem School 9 150162990252344 McCornick Elem School 9 150162990252354 Meldy Elem School 9 150162990252355 Meldy Elem School 9 150162990252356 Moos Elem School 9 150162990252356 Moos Elem School 9 150162990252362 Mount Vernon Elem School 9 150162990252363 Mozart Elem School 9 150162990252364 Naint Elem School 9 150162990252365 Nash Elem School 9 150162990252374 Nixon Elem School 1 150162990252375 Nobel Elem School 9 150162990252384 Oyles fle Elem School 9 150162990252385 Piccolo Elem School 9 <td>150162990252328</td> <td></td> <td></td>	150162990252328		
150162990252331 Marsh Elem School 2 150162990252334 Mason Elem School 9 150162990252336 May Elem Community Academy 9 150162990252337 Mayer Elem School 4 150162990252340 McCorrike Elem School 9 150162990252341 McCorrike Elem School 1 150162990252344 McKay Elem School 9 150162990252352 Melody Elem School 9 150162990252354 Mollison Elem School 9 150162990252355 Morore Elem School 9 150162990252356 Moore Elem School 9 150162990252356 Moore Elem School 9 15016299025236 Mount Vernon Elem School 9 15016299025236 Mozart Elem School 9 15016299025236 Nash Elem School 9 150162990252374 Nixon Elem School 9 150162990252375 Nobel Elem School 9 150162990252374 Nixon Elem School 9 150162990252385 Piccolo Elem School 9	150162990252329	Marconi Elem Community Academy	
150162990252334 Mason Elem School 9 150162990252336 May Elem Community Academy 9 150162990252340 McCorkle Elem School 4 150162990252340 McCorkle Elem School 1 150162990252341 McCorrike Elem School 9 150162990252345 McKay Elem School 9 150162990252352 Meldy Elem School 9 150162990252354 Molison Elem School 9 150162990252355 Moore Elem School 9 150162990252356 Moos Elem School 9 150162990252356 Moore Elem School 9 150162990252365 Moorat Elem School 9 150162990252363 Mozart Elem School 9 150162990252364 Naint Vernon Elem School 9 150162990252365 Nash Elem School 9 150162990252368 Nash Elem School 9 150162990252374 Nixon Elem School 9 150162990252381 Oglesby Elem School 9 150162990252381 Oglesby Elem School 9 150162990252385 Piccolo Elem School 9	150162990252330	Marquette Elem School	9
150162990252336 May Elem Community Academy 9 150162990252340 McCorkle Elem School 4 150162990252340 McCorkle Elem School 1 150162990252341 McCormick Elem School 9 150162990252340 McKay Elem School 9 150162990252340 McKay Elem School 9 150162990252352 Melody Elem School 1 150162990252354 Mollison Elem School 1 150162990252355 Monroe Elem School 9 150162990252356 Moore Elem School 9 150162990252357 Morrill Elem Math & Sci School 9 150162990252362 Mount Vernon Elem School 9 150162990252363 Mozart Elem School 9 150162990252363 Nash Elem School 9 15016299025237 Nightingale Elem School 9 15016299025237 Nobel Elem School 9 15016299025237 Nobel Elem School 9 150162990252381 Oglesby Elem School 9 150162990252385 Piccolo Elem Specialty School 9 150162990252384 Overton Elem School <td>150162990252331</td> <td>Marsh Elem School</td> <td>2</td>	150162990252331	Marsh Elem School	2
150162990252337 Mayer Elem School 4 150162990252340 McCorkle Elem School 9 150162990252341 McCormick Elem School 9 150162990252346 McKay Elem School 9 150162990252354 McPherson Elem School 9 150162990252355 Molison Elem School 1 150162990252355 Monroe Elem School 9 150162990252356 Moroe Elem School 9 150162990252356 Moroe Elem School 9 150162990252356 Moroe Elem School 9 150162990252360 Moert Elem School 9 150162990252361 Moorat Elem School 9 150162990252363 Mozart Elem School 9 150162990252364 Nash Elem School 9 150162990252375 Nobel Elem School 1 150162990252374 Nixon Elem School 9 150162990252381 Oglesby Elem School 9 150162990252381 Oglesby Elem School 9 150162990252385 Piccolo Elem School 9 150162990252385 Piccolo Elem School 9	150162990252334	Mason Elem School	9
150162990252337 Mayer Elem School 4 150162990252340 McCorkle Elem School 9 150162990252341 McCormick Elem School 9 150162990252340 McKay Elem School 9 150162990252340 McPherson Elem School 9 150162990252352 Melody Elem School 9 150162990252354 Mollison Elem School 9 150162990252355 Monroe Elem School 9 150162990252356 Moors Elem School 9 150162990252356 Moors Elem School 9 150162990252362 Mount Vernon Elem School 9 150162990252363 Mozart Elem School 9 150162990252364 Naish Elem School 9 150162990252365 Noiel Elem School 9 150162990252373 Nightingale Elem School 1 150162990252374 Nixon Elem School 9 150162990252381 Oglesby Elem School 9 150162990252381 Oglesby Elem School 9 150162990252385 Piccolo Elem School 9 150162990252384 Overton Elem School 9 </td <td>150162990252336</td> <td>May Elem Community Academy</td> <td>9</td>	150162990252336	May Elem Community Academy	9
150162990252340 McCorkle Elem School 9 150162990252341 McCormick Elem School 1 150162990252346 McKay Elem School 9 150162990252352 Melody Elem School 9 150162990252352 Melody Elem School 9 150162990252355 Mooroe Elem School 9 150162990252356 Mooroe Elem School 9 150162990252356 Moore Elem School 9 150162990252356 Moore Elem School 9 150162990252356 Mooral Elem School 9 150162990252360 Moural Elem School 9 150162990252363 Mozart Elem School 9 150162990252363 Mozart Elem School 9 150162990252374 Nixon Elem School 9 150162990252375 Nobel Elem School 9 150162990252374 Nixon Elem School 9 150162990252381 Oglesby Elem School 9 150162990252382 Okeeffe Elem School 9 150162990252383 Okeeffe Elem School 9	150162990252337		4
150162990252341 McCormick Elem School 1 150162990252346 McKay Elem School 9 150162990252352 Melody Elem School 9 150162990252354 Molison Elem School 1 150162990252355 Monroe Elem School 9 150162990252356 Moore Elem School 9 150162990252356 Moore Elem School 9 150162990252367 Morrill Elem Math & Sci School 9 150162990252362 Mount Vernon Elem School 9 150162990252363 Mozart Elem School 9 150162990252368 Nash Elem School 9 150162990252373 Nightingale Elem School 9 150162990252374 Nixon Elem School 9 150162990252375 Nobel Elem School 9 150162990252381 Oglesby Elem School 9 150162990252382 Okceffe Elem School 9 150162990252385 Piccolo Elem School 9 150162990252386 Overton Elem School 9 150162990252387 Otoole Elem School 9 150162990252391 Palmer Elem School 2		•	9
150162990252346McKay Elem School9150162990252349McPherson Elem School9150162990252352Melody Elem School1150162990252354Mollison Elem School9150162990252355Monroe Elem School9150162990252356Moos Elem School9150162990252357Morrill Elem Math & Sci School9150162990252362Mount Vernon Elem School9150162990252363Mozart Elem School9150162990252364Nash Elem School915016290252365Nash Elem School915016290252368Nash Elem School915016290252373Nightingale Elem School915016290252374Nixon Elem School915016290252375Nobel Elem School915016290252381Oglesby Elem School915016290252382Okceffe Elem School915016290252385Piccolo Elem Specialty School915016290252386Overton Elem School915016290252387Otoole Elem School915016290252381Palmer Elem School915016290252391Palmer Elem School215016290252392Parker Elem Community Academy915016290252393Park Manor Elem School915016290252394Park Manor Elem School915016290252395Parkside Elem Community Academy615016290252394Park Manor Elem School115016290252395Parkside Elem Comounity Academy615016290			
150162990252349 McPherson Elem School 9 150162990252352 Melody Elem School 1 150162990252354 Mollison Elem School 9 150162990252355 Moore Elem School 9 150162990252356 Moos Elem School 9 150162990252357 Morrill Elem Math & Sci School 9 150162990252362 Mount Vernon Elem School 9 150162990252363 Mozart Elem School 9 150162990252364 Nash Elem School 9 150162990252365 Neil Elem School 9 150162990252373 Nightingale Elem School 9 150162990252374 Nixon Elem School 9 150162990252375 Nobel Elem School 9 150162990252381 Oglesby Elem School 9 150162990252385 Piccolo Elem School 9 150162990252385 Okeeffe Elem School 9 150162990252385 Okeeffe Elem School 9 150162990252385 Okeeffe Elem School 9 150162990252385 Overton Elem School 9 150162990252390 Paderewski Elem Learning Academy			
150162990252352 Melody Elem School 9 150162990252354 Mollison Elem School 1 150162990252355 Moore Elem School 9 150162990252356 Moos Elem School 9 150162990252357 Morrill Elem Math & Sci School 9 150162990252362 Mount Vernon Elem School 9 150162990252363 Mozart Elem School 9 150162990252363 Mozart Elem School 9 150162990252363 Nash Elem School 9 150162990252364 Nash Elem School 9 150162990252373 Nightingale Elem School 9 150162990252374 Nixon Elem School 9 150162990252381 Oglesby Elem School 9 150162990252382 Okeeffe Elem School 9 150162990252385 Piccolo Elem School 9 150162990252384 Overton Elem School 9 150162990252385 Paker Elem School 5 150162990252390 Pakerewski Elem Learning Academy 9 150162990252391 Palmer Elem School		•	
150162990252354 Mollison Elem School 9 150162990252355 Monroe Elem School 9 150162990252356 Moos Elem School 9 150162990252357 Morrill Elem Math & Sci School 9 150162990252362 Mount Vernon Elem School 9 150162990252363 Mozart Elem School 9 150162990252368 Nash Elem School 9 150162990252369 Neil Elem School 4 150162990252373 Nightingale Elem School 9 150162990252374 Nixon Elem School 9 150162990252375 Nobel Elem School 9 150162990252381 Oglesby Elem School 9 150162990252382 Okeeffe Elem School 9 150162990252385 Piccolo Elem School 9 150162990252380 Overton Elem School 9 150162990252391 Palmer Elem School 9 150162990252392 Parker Elem Community Academy 9 150162990252393 Parkman Elem School 9 150162990252394 Park Manor Elem School 9 150162990252395 Parkside Elem Community Acad			
150162990252355 Monroe Elem School 9 150162990252356 Moose Elem School 9 150162990252357 Morrill Elem School 9 150162990252357 Mount Vernon Elem School 9 150162990252363 Mozart Elem School 9 150162990252368 Nash Elem School 9 150162990252368 Nash Elem School 9 150162990252374 Nightingale Elem School 9 150162990252375 Nobel Elem School 9 150162990252374 Nixon Elem School 9 150162990252375 Nobel Elem School 9 150162990252381 Oglesby Elem School 9 150162990252382 Okeeffe Elem School 9 150162990252385 Piccolo Elem School 9 150162990252384 Overton Elem School 9 150162990252390 Paderewski Elem Learning Academy 9 150162990252391 Palmer Elem School 2 150162990252392 Parker Elem Community Academy 9 150162990252393 Parkman Elem School		•	
150162990252356 Moos Elem School 9 150162990252357 Morrill Elem Math & Sci School 9 150162990252362 Mount Vernon Elem School 9 150162990252363 Mozart Elem School 9 150162990252364 Nash Elem School 9 150162990252365 Neart Elem School 9 150162990252369 Neil Elem School 9 150162990252373 Nightingale Elem School 9 150162990252374 Nixon Elem School 9 150162990252375 Nobel Elem School 9 150162990252381 Oglesby Elem School 9 150162990252382 Okeeffe Elem School 9 150162990252385 Piccolo Elem School 9 150162990252386 Overton Elem School 9 150162990252387 Otoole Elem School 9 150162990252390 Paderewski Elem Learning Academy 9 150162990252391 Palmer Elem School 2 150162990252392 Parker Elem Community Academy 9 150162990252393 Parkman Elem School 9 150162990252394 Park Manor Elem Schoo			
150162990252357Morrill Elem Math & Sci School9150162990252362Mount Vernon Elem School9150162990252363Mozart Elem School9150162990252368Nash Elem School9150162990252369Neil Elem School4150162990252373Nightingale Elem School9150162990252374Nixon Elem School9150162990252375Nobel Elem School9150162990252381Oglesby Elem School9150162990252382Okeeffe Elem School9150162990252385Piccolo Elem School9150162990252386Overton Elem School9150162990252387Otoole Elem School9150162990252380Paderewski Elem Learning Academy9150162990252391Palmer Elem School2150162990252392Parker Elem Community Academy9150162990252393Parkman Elem School9150162990252394Park Manor Elem School9150162990252395Parkside Elem Community Academy9150162990252394Park Manor Elem School9150162990252395Parkside Elem Community Academy6150162990252396Pasteur Elem School7150162990252398Peck Elem School7150162990252399Peirce Elem Intl Studies School6150162990252390Pen Elem School6150162990252391Pen Elem School7150162990252392Parkside Elem Community Academy6150162990252393Parkside Elem Co			
150162990252362Mount Vernon Elem School9150162990252363Mozart Elem School9150162990252368Nash Elem School9150162990252369Neil Elem School4150162990252373Nightingale Elem School9150162990252374Nixon Elem School9150162990252375Nobel Elem School9150162990252374Oglesby Elem School9150162990252375Nobel Elem School9150162990252381Oglesby Elem School9150162990252385Piccolo Elem School9150162990252385Piccolo Elem School9150162990252386Overton Elem School9150162990252380Paderewski Elem Learning Academy9150162990252391Palmer Elem School2150162990252392Parkman Elem School9150162990252393Parkman Elem School9150162990252394Park Manor Elem School9150162990252395Parkside Elem Community Academy9150162990252396Park Manor Elem School9150162990252395Parkside Elem Community Academy6150162990252396Parkside Elem School7150162990252398Peck Elem School7150162990252399Peirce Elem Intl Studies School6150162990252399Peirce Elem Intl Studies School6150162990252390Penn Elem School6			9
150162990252363Mozart Elem School9150162990252368Nash Elem School4150162990252369Neil Elem School9150162990252373Nightingale Elem School9150162990252374Nixon Elem School1150162990252375Nobel Elem School9150162990252381Oglesby Elem School9150162990252382Okeeffe Elem School9150162990252385Piccolo Elem School9150162990252385Piccolo Elem School9150162990252387Otoole Elem School9150162990252388Overton Elem School9150162990252390Paderewski Elem Learning Academy9150162990252391Palmer Elem School2150162990252392Parker Elem Community Academy9150162990252393Park Manor Elem School9150162990252394Park Manor Elem School9150162990252395Parkside Elem Community Academy6150162990252396Pasteur Elem School7150162990252398Peck Elem School7150162990252399Peirce Elem Intl Studies School6150162990252399Peirce Elem Intl Studies School6	150162990252357	Morrill Elem Math & Sci School	9
150162990252368 Nash Elem School 9 150162990252369 Neil Elem School 4 150162990252373 Nightingale Elem School 9 150162990252374 Nixon Elem School 1 150162990252375 Nobel Elem School 9 150162990252381 Oglesby Elem School 9 150162990252382 Okeeffe Elem School 9 150162990252385 Piccolo Elem Specialty School 9 150162990252387 Otoole Elem School 9 150162990252387 Otoole Elem School 9 150162990252387 Otoole Elem School 9 150162990252388 Overton Elem School 9 150162990252390 Paderewski Elem Learning Academy 9 150162990252391 Palmer Elem School 2 150162990252392 Parker Elem Community Academy 9 150162990252393 Parkman Elem School 9 150162990252395 Parkside Elem Community Academy 6 150162990252395 Parkside Elem Community Academy 6 150162990252395 Parkside Elem School 1 150162990252395 <t< td=""><td>150162990252362</td><td>Mount Vernon Elem School</td><td>9</td></t<>	150162990252362	Mount Vernon Elem School	9
150162990252369 Neil Elem School 4 150162990252373 Nightingale Elem School 9 150162990252374 Nixon Elem School 1 150162990252375 Nobel Elem School 9 150162990252381 Oglesby Elem School 9 150162990252382 Okeeffe Elem School 9 150162990252385 Piccolo Elem Specialty School 9 150162990252385 Piccolo Elem School 9 150162990252385 Otoole Elem School 9 150162990252385 Overton Elem School 9 150162990252385 Overton Elem School 9 150162990252380 Paderewski Elem Learning Academy 9 150162990252391 Palmer Elem School 2 150162990252392 Parker Elem Community Academy 9 150162990252393 Parkman Elem School 9 150162990252394 Park Manor Elem School 9 150162990252395 Parkside Elem Community Academy 6 150162990252396 Pasteur Elem School 1 150162990252396 Pasteur Elem School 1 150162990252398 Pec	150162990252363	Mozart Elem School	9
150162990252373 Nightingale Elem School 9 150162990252374 Nixon Elem School 1 150162990252375 Nobel Elem School 9 150162990252381 Oglesby Elem School 9 150162990252382 Okeeffe Elem School 9 150162990252385 Piccolo Elem Specialty School 9 150162990252387 Otoole Elem School 9 150162990252388 Overton Elem School 9 150162990252390 Paderewski Elem Learning Academy 9 150162990252391 Palmer Elem School 2 150162990252392 Parker Elem Community Academy 9 150162990252393 Parkman Elem School 9 150162990252394 Park Manor Elem School 9 150162990252395 Parkside Elem Community Academy 9 150162990252396 Pasteur Elem School 9 150162990252398 Peck Elem School 7 150162990252398 Peck Elem School 7 150162990252399 Peirce Elem Intl Studies School 6 150162990252400 Penn Elem School 9	150162990252368	Nash Elem School	9
150162990252374 Nixon Elem School 1 150162990252375 Nobel Elem School 9 150162990252381 Oglesby Elem School 9 150162990252382 Okeeffe Elem School 9 150162990252385 Piccolo Elem Specialty School 9 150162990252387 Otoole Elem School 9 150162990252388 Overton Elem School 9 150162990252390 Paderewski Elem Learning Academy 9 150162990252391 Palmer Elem School 2 150162990252392 Parker Elem Community Academy 9 150162990252393 Parkman Elem School 9 150162990252394 Park Manor Elem School 9 150162990252395 Parkside Elem Community Academy 9 150162990252395 Parkside Elem Community Academy 6 150162990252396 Pasteur Elem School 1 150162990252398 Peck Elem School 7 150162990252398 Peck Elem School 7 150162990252399 Peirce Elem Intl Studies School 6 150162990252390 <td>150162990252369</td> <td>Neil Elem School</td> <td>4</td>	150162990252369	Neil Elem School	4
150162990252374 Nixon Elem School 1 150162990252375 Nobel Elem School 9 150162990252381 Oglesby Elem School 9 150162990252382 Okeeffe Elem School 9 150162990252385 Piccolo Elem Specialty School 9 150162990252387 Otoole Elem School 9 150162990252388 Overton Elem School 9 150162990252390 Paderewski Elem Learning Academy 9 150162990252391 Palmer Elem School 2 150162990252392 Parker Elem Community Academy 9 150162990252393 Parkman Elem School 9 150162990252394 Park Manor Elem School 9 150162990252395 Parkside Elem Community Academy 9 150162990252395 Parkside Elem Community Academy 6 150162990252396 Pasteur Elem School 1 150162990252398 Peck Elem School 7 150162990252398 Peck Elem School 7 150162990252399 Peirce Elem Intl Studies School 6 150162990252390 <td>150162990252373</td> <td>Nightingale Elem School</td> <td>9</td>	150162990252373	Nightingale Elem School	9
150162990252375 Nobel Elem School 9 150162990252381 Oglesby Elem School 9 150162990252382 Okeeffe Elem School 9 150162990252385 Piccolo Elem Specialty School 9 150162990252387 Otoole Elem School 9 150162990252388 Overton Elem School 9 150162990252390 Paderewski Elem Learning Academy 9 150162990252391 Palmer Elem School 2 150162990252392 Parker Elem Community Academy 9 150162990252393 Parkman Elem School 9 150162990252394 Park Manor Elem School 9 150162990252395 Parkside Elem Community Academy 9 150162990252395 Parkside Elem Community Academy 6 150162990252395 Parkside Elem Community Academy 6 150162990252396 Pasteur Elem School 1 150162990252398 Peck Elem School 7 150162990252399 Peice Elem Intl Studies School 6 150162990252400 Penn Elem School 9			
150162990252381Oglesby Elem School9150162990252382Okeeffe Elem School9150162990252385Piccolo Elem Specialty School9150162990252387Otoole Elem School9150162990252388Overton Elem School5150162990252380Paderewski Elem Learning Academy9150162990252391Palmer Elem School2150162990252392Parker Elem Community Academy9150162990252393Parkman Elem School9150162990252394Park Manor Elem School9150162990252395Parkside Elem Community Academy6150162990252396Pasteur Elem School1150162990252398Peck Elem School7150162990252399Peirce Elem Intl Studies School6150162990252390Penn Elem School9			-
150162990252382Okeeffe Elem School9150162990252385Piccolo Elem Specialty School9150162990252387Otoole Elem School9150162990252388Overton Elem School5150162990252390Paderewski Elem Learning Academy9150162990252391Palmer Elem School2150162990252392Parker Elem Community Academy9150162990252393Parkman Elem School9150162990252394Park Manor Elem School9150162990252395Parkside Elem Community Academy6150162990252396Pasteur Elem School1150162990252398Peck Elem School7150162990252399Peirce Elem Intl Studies School6150162990252400Penn Elem School9			
150162990252385Piccolo Elem Specialty School9150162990252387Otoole Elem School9150162990252388Overton Elem School5150162990252390Paderewski Elem Learning Academy9150162990252391Palmer Elem School2150162990252392Parker Elem Community Academy9150162990252393Parkman Elem School9150162990252394Park Manor Elem School9150162990252395Parkside Elem Community Academy6150162990252396Pasteur Elem School1150162990252398Peck Elem School7150162990252399Peirce Elem Intl Studies School6150162990252400Penn Elem School9			
150162990252387Otoole Elem School9150162990252388Overton Elem School5150162990252390Paderewski Elem Learning Academy9150162990252391Palmer Elem School2150162990252392Parker Elem Community Academy9150162990252393Parker Elem Community Academy9150162990252394Park Manor Elem School9150162990252395Parkside Elem Community Academy6150162990252396Pasteur Elem School1150162990252398Peck Elem School7150162990252399Peirce Elem Intl Studies School6150162990252400Penn Elem School9			
150162990252388Overton Elem School5150162990252390Paderewski Elem Learning Academy9150162990252391Palmer Elem School2150162990252392Parker Elem Community Academy9150162990252393Parkman Elem School9150162990252394Park Manor Elem School9150162990252395Parkside Elem Community Academy6150162990252396Pasteur Elem School1150162990252398Peck Elem School7150162990252399Peirce Elem Intl Studies School6150162990252400Penn Elem School9			
150162990252390Paderewski Elem Learning Academy9150162990252391Palmer Elem School2150162990252392Parker Elem Community Academy9150162990252393Parkman Elem School9150162990252394Park Manor Elem School9150162990252395Parkside Elem Community Academy6150162990252396Pasteur Elem School1150162990252398Peck Elem School7150162990252399Peirce Elem Intl Studies School6150162990252400Penn Elem School9			
150162990252391 Palmer Elem School 2 150162990252392 Parker Elem Community Academy 9 150162990252393 Parkman Elem School 9 150162990252394 Park Manor Elem School 9 150162990252395 Parkside Elem Community Academy 6 150162990252396 Parkside Elem Community Academy 6 150162990252396 Pasteur Elem School 1 150162990252398 Peck Elem School 7 150162990252399 Peirce Elem Intl Studies School 6 150162990252399 Peirce Elem Intl Studies School 9	150162990252388		
150162990252392 Parker Elem Community Academy 9 150162990252393 Parkman Elem School 9 150162990252394 Park Manor Elem School 9 150162990252395 Parkside Elem Community Academy 6 150162990252396 Pasteur Elem School 1 150162990252398 Peck Elem School 7 150162990252399 Peirce Elem Intl Studies School 6 150162990252400 Penn Elem School 9	150162990252390	Paderewski Elem Learning Academy	9
150162990252393 Parkman Elem School 9 150162990252394 Park Manor Elem School 9 150162990252395 Parkside Elem Community Academy 6 150162990252396 Pasteur Elem School 1 150162990252398 Peck Elem School 7 150162990252399 Peirce Elem Intl Studies School 6 150162990252400 Penn Elem School 9	150162990252391	Palmer Elem School	2
150162990252394 Park Manor Elem School 9 150162990252395 Parkside Elem Community Academy 6 150162990252396 Pasteur Elem School 1 150162990252398 Peck Elem School 7 150162990252399 Peirce Elem Intl Studies School 6 150162990252390 Penn Elem School 9	150162990252392	Parker Elem Community Academy	9
150162990252395 Parkside Elem Community Academy 6 150162990252396 Pasteur Elem School 1 150162990252398 Peck Elem School 7 150162990252399 Peirce Elem Intl Studies School 6 150162990252390 Penn Elem School 9	150162990252393	Parkman Elem School	9
150162990252396 Pasteur Elem School 1 150162990252398 Peck Elem School 7 150162990252399 Peirce Elem Intl Studies School 6 150162990252400 Penn Elem School 9	150162990252394	Park Manor Elem School	9
150162990252396 Pasteur Elem School 1 150162990252398 Peck Elem School 7 150162990252399 Peirce Elem Intl Studies School 6 150162990252400 Penn Elem School 9	150162990252395	Parkside Elem Community Academy	6
150162990252398 Peck Elem School 7 150162990252399 Peirce Elem Intl Studies School 6 150162990252400 Penn Elem School 9			
150162990252399 Peirce Elem Intl Studies School 6 150162990252400 Penn Elem School 9			
150162990252400 Penn Elem School 9			
100102990202401 Washington, H Elem School 4			
	100102990202401	vvasinigion, n Elem School	4

150162990252404	Pickard Elem School	9
150162990252409	Portage Park Elem School	4
150162990252411	Price Lit & Writing Elem School	9
150162990252413	Pulaski Elem Fine Arts Academy	9
150162990252414	Pullman Elem School	9
150162990252416	Ravenswood Elem School	1
		-
150162990252419	Reavis Elem Math & Sci Spec Schl	9
150162990252420	Reed Elem School	9
150162990252421	Reilly Elem School	9
150162990252422	Reinberg Elem School	1
150162990252423	Revere Elem School	9
150162990252427	Ross Elem School	9
150162990252428	Ruggles Elem School	1
150162990252429	Ryder Elem Math & Sci Spec School	9
150162990252432	Ryerson Elem School	9
150162990252435	Sawyer Elem School	6
150162990252437	Ashe Elem School	9
150162990252438	Scammon Elem School	6
150162990252439	Songhai Elem Learning Institute	9
150162990252443	Schneider Elem School	9
150162990252444	Schubert Elem School	1
150162990252446	Seward Elem Communication Arts Ac	2
150162990252447	Sexton Elem School	9
150162990252452	Mireles Elem Academy	9
150162990252453	Sherman Elem School	9
150162990252454	Sherwood Elem School	1
150162990252455	Shields Elem School	9
150162990252457	Shoop Math-Sci Tech Elem Academy	9
150162990252460	Smyth, J Elem School	9
150162990252462	Spencer Elem Math & Sci Academy	9
150162990252464	Stagg Elem School	9
150162990252465	Stevenson Elem School	3
150162990252466	Stewart Elem School	9
150162990252469	Spry Elem Community School	9
150162990252472	Stowe Elem School	6
150162990252474	Sullivan Elem School	9
150162990252480	Taylor Elem School	1
150162990252487	Tilton Elem School	10
150162990252488	Tonti Elem School	5
150162990252492	Lavizzo Elem School	9
150162990252494	Volta Elem School	4
150162990252495	Von Humboldt Elem School	9
150162990252498	Wadsworth Elem School	9
150162990252500	Walsh Elem School	2
150162990252504	Waters Elem School	9
	Webster Flem School	9
150162990252505		
150162990252506	Wentworth Elem School	9
150162990252507	Westcott Elem School	9
150162990252509	West Pullman Elem School	9
150162990252512	Whistler Elem School	9
150162990252513	Whitney Elem School	9
150162990252514	Whittier Elem School	9
150162990252521	Woodson South Elem School	1
150162990252522	Yale Elem School	9
150162990252525	Young Elem School	6
150162990252542	Yates Elem School	9
150162990252605	DePriest Elem School	9
150162990252618	Foster Park Elem School	9
150162990252634	McNair Elem School	9 6
100102000202004		U

150162990252636	Hay Elem Community Academy	9
150162990252703	Lee Elem School	4
150162990252704	Copernicus Elem School	9
150162990252726	Hanson Park Elem School	2
150162990252766	Till Elem Math & Science Academy	6
150162990252768	Smith W Elem School	9
150162990252771	Bontemps Elem School	5
150162990252783	Cardenas Elem School	9
150162990252785	Powell Elem Paideia Comm Academy	9
150162990252799	Curtis Elem School	9
150162990252804	Metcalfe Elem Community Academy	3
150162990252806	Kanoon Elem Magnet School	9
150162990252807	Randolph Elem School	9
150162990252812	Goodlow Elem Magnet School	9
150162990252823	Ninos Heroes Elem Academic Ctr	9
150162990252825	De Diego Elem Community Academy	6
150162990252829	Saucedo Elem Scholastic Academy	3
150162990252837	Daley Elem Academy	1
150162990252838	Madero Middle School	9
150162990252844		10
150162990252862	Casals Elem School	9
150162990252864	Perez Elem School	1
150162990252867	Ruiz Elem School	1
150162990252869		9
150162990252870	Roque De Duprey Elem School Brighton Park Elem School	9
150162990252873	Evergreen Academy Elem School	9
150162990252876	Carson Elem School	3
150162990252877	McAuliffe Elem School	3
150162990252878	Galileo Elem Math & Sci Schol Acd	3
150162990252882	Marshall Middle School	9
150162990252886	Chavez Elem Multicultural Acad Ct	9
150162990252889	Jordan Elem Community School	9
150162990252893	Finkl Elem School	1
150162990252896	Little Village Elem School	9
150162990252897	Zapata Elem Academy	2
150162990252898	Ortiz De Dominguez Elem School	2
150162990252900	Lara Elem Academy	9
150162990252900	Telpochcalli Elem School	9
150162990252904	Christopher Elem School	9
	West Park Elem Academy	
150162990252908	Ames Middle School	9 9
150162990252912		9 9
150162990252913	Fairfield Elem Academy	
150162990252914	Sandoval Elem School Northwest Middle School	1
150162990252915		9
150162990252916	Hampton Elem Fine & Perf Arts Sch	7
150162990252919	Columbia Explorers Elem Academy	4
150162990252923	Belmont-Cragin Elem School	1
150162990252924	National Teachers Elem Academy	5 1
150162990252926	Talman Elem School	1
150162990252928	Williams Multiplex Elem School	1
150162990252930	New Field Elem School	3
150162990252933	Durkin Park Elem School	1
150162990252936	Claremont Academy Elem School	3
150162990252937	Doolittle Elem School	1
150162990252943	Tarkington Elem School	2

Comm Cons SD 59			
	140160590042014	John Jay Elem School	1
	140160590042019	Salt Creek Elem School	1
Cook County SD 130			
	140161300021001	Everett F Kerr Middle School	5
	140161300021002	Nathan Hale Middle School	6
	140161300021003	Veterans Memorial Middle Sch	6
	140161300022008	Paul Revere Intermediate School	2
	140161300022010	Whittier Elementary School	3
		Lincoln Elem School	
	140161300022011	Lincoin Elem School	1
Country Club Hills SD 160			
	140161600021001	Southwood Middle School	F
			5
	140161600022003	Zenon J Sykuta School	1
Crystal Lake CCSD 47			
Crystal Lake CCSD 47	440630470042001	Contorbury Flom School	1
	440630470042001	Canterbury Elem School	I
CUSD 300			
CO3D 300	310453000261001	Carpentersville Middle School	9
		-	
	310453000262012	Golfview Elem School	1
	310453000262016	Meadowdale Elem School	1
	310453000262021	Perry Elementary School	1
	310453000262022	Lakewood School	6
Danville CCSD 118			
	540921180242019	Meade Park Elem School	1
Decatur SD 61			
	390550610251030	Thomas Jefferson Middle School	8
	390550610251034	Stephen Decatur Middle School	7
	390550610252019	Parsons Accelerated School	1
DeKalb CUSD 428			
	160194280262005	Jefferson Elem School	1
DePue USD 103			
	280061030222001	DePue Elem School	1
Dolton SD 148			
	140161480022002	Riverdale School	1
	140161480022006	Washington Elem School	8
Dolton SD 149			
	140161490021003	Dirksen Middle School	9
	140161490022005	Caroline Sibley Elem School	1
	140161490022006	Berger-Vandenberg Elem School	2
	140161490022009	Carol Moseley Braun School	1
Dongola USD 66			
	020910660220001	Dongola High School	4
	020910660221001	Dongola Jr High School	1
DuPage HSD 88			
	190220880160002	Willowbrook High School	6
Duquoin CUSD 300			
	300733000262002	Duquoin Middle School	3
East Alton-Wood River CHSD 14			
	410570140160001	East Alton-Wood River High Sch	7

East Maine SD 63			
	140160630022008	Stevenson School	1
	140160630022012	Apollo Elem School	1
			•
East Peoria CHSD 309			
	530903090160001	East Peoria High School	3
East St Louis SD 189			
East St Louis SD 109	50082189022001C	SIU Charter Sch of East St Louis	2
	500821890220043	East St Louis Senior High School	7
	500821890221007	Mason/Clark Middle Sch	9
	500821890221025	Wyvetter Younge Middle Sch	6
	500821890221036	East St Louis-Lincoln Middle Sch	9
	500821890222049	Donald McHenry Elementary School	5
	500821890222053	Vernice G Neely School	2
	500821890222054	Katie Harper-Wright Elem	2
	500821890222055	Gordon Bush Elementary	2
Egyptian CUSD 5	0000005000004		_
	020020050260001	Egyptian Sr High School	5
Eldorado CUSD 4			
	200830040262004	Eldorado Elem School	1
ESD 159			
	140161590021001	Colin Powell Middle Sch	1
Everates COOD CE			
Evanston CCSD 65	140160650042020	Washington Elem School	1
	140100030042020		1
Evanston Twp HSD 202			
	140162020170001	Evanston Twp High School	6
Fairfield Comm H S Dist 225	200062250460004	Foirfield Comm Wich School	4
	200962250160001	Fairfield Comm High School	1
Fairmont SD 89			
	560990890022002	Fairmont School	1
Fenton CHSD 100	(0000)000		
	190221000160001	Fenton High School	6
Ford Heights SD 169			
	140161690021001	Cottage Grove Upper Grade Center	9
Forest Park SD 91			
	140160910021001	Forest Park Middle School	6
Frankfort CUSD 168			
	210281680262004	Frankfort Intermediate School	1
	210201000202001		
Gavin SD 37			
	340490370021001	Gavin South Jr High School	2
	340490370022003	Gavin Central School	1
Can Caargo Botton CD 132			
Gen George Patton SD 133	140161330022001	Can George Datton Flom School	9
	140101330022001	Gen George Patton Elem School	9
Girard CUSD 3			
	400560030260001	Girard Jr/Sr High School	1

Glenbard Twp HSD 87

	190220870170001	Glenbard East High School	6
Granite City CUSD 9			
	410570090262022	Prather Elementary School	1
Grant CHSD 124			
	340491240160001	Grant Community High School	1
Gurnee SD 56			
	340490560022001	O Plaine School	1
Hall HSD 502			
	280065020170001	Hall High School	2
Harmony Emge SD 175			
Hamony Enge of 175	500821750021001	Emge Junior High School	2
Harvard CUSD 50			
Harvard COSD 50	440630500262003	Jefferson Elem School	6
	440630500262004	Central Elem School	1
Harvey SD 152			
	140161520021001	Brooks Middle School	9
	140161520022005	Lowell-Longfellow Elem School	1
Herrin CUSD 4			
	211000040262010	Herrin C U S D 4 Elem School	1
Hillside SD 93			
	140160930022001	Hillside Elem School	3
Hinsdale Twp HSD 86			
	190220860170002	Hinsdale South High School	6
J S Morton HSD 201	140162010170002	J Sterling Morton West High Sch	3
		5 5	
Joliet PSD 86	560990860051002	Gompers Junior High School	9
	560990860051003	Hufford Junior High School	9
	560990860051004	Washington Jr High & Academy Prgm	9
	560990860052002	M J Cunningham Elem Sch	1
	560990860052007	Edna Keith Elem School	1
	560990860052011	A O Marshall Elem School	3
	560990860052022	Woodland Elem School	2
	560990860052025	Lynne Thigpen Elem School	1
Joliet Twp HSD 204			
	560992040170001	Joliet Central High School	7
	560992040170003	Joliet West High School	7
Kankakee SD 111			
	320461110251008	Kankakee Junior High School	9
	320461110252015	John Kennedy Middle Grade School	5
	320461110252016	King Middle Grade School	9
Keeneyville SD 20			
	190220200021001	Spring Wood Middle School	2
	190220200022003	Greenbrook Elem School	3
La Salle-Peru Twp HSD 120			
	350501200170001	La Salle-Peru Twp High School	3

Lake Park CHSD 108	190221080160001	Lake Park High School	6
Leyden CHSD 212			
	140162120160001	East Leyden High School	5
	140162120160002	West Leyden High School	5
		, ,	
Limestone CHSD 310	400702400460004	Limestane Community High School	2
	480723100160001	Limestone Community High School	2
Lyons SD 103			
	140161030022007	Washington Middle School	5
Madison CUSD 12			
	410570120260001	Madison Senior High School	5
	410570120262004	Harris Elem School	3
	410570120262006	Bernard Long Elem School	8
	410570120262007	Madison Middle School	9
Maine Township HSD 207	140162070170001	Maine East High School	6
	140102070170001	Maine East High School	0
Mannheim SD 83			
	140160830021003	Mannheim Middle School	6
	140160830022004	Roy Elem School	2
Marengo CHSD 154			
	440631540160001	Marengo High School	1
Marquardt SD 15	190220150021004	Marguardt Middla Sabaal	1
	190220150021004	Marquardt Middle School	I
Maywood-Melrose Park-Broadview 89			
	140160890022003	Garfield Elem School	9
	140160890022004	Irving Elem School	9
	140160890022005	Lexington Elem School	9
	140160890022006	Lincoln Elem School	1
	140160890022007	Melrose Park Elem School	9
	140160890022010	Stevenson Elem School	2
McHenry CCSD 15			
· ···· / · · · · · · ·	440630150042005	Riverwood Elementary School	1
McLean County USD 5	170640050262015	Pepper Ridge Elementary School	1
	170040000202010	r opper maye Liementary School	I
Mendota Twp HSD 280			
	350502800170001	Mendota Twp High School	1
Meridian CUSD 101			
	020771010260001	Meridian High School	7
	020771010262005	Meridian Elementary School	5
Midlothian SD 143	140161430022001	Central Park Elem School	c
	140101430022001	Gential Faik Eletti School	6
Morris CHSD 101			
	240321010160001	Morris Community High School	1
Mount Vernon SD 80			
	250410800022002	J L Buford Intermediate Ed Ctr	2
	250410800022008	Mt Vernon Dist 80 Primary Center	2
		,	

Mt Vernon Twp HSD 201	250412010170001	Mount Vernon High School	3
	230412010170001		5
Mundelein Cons HSD 120	340491200130001	Mundelein Cons High School	3
Murphysboro CUSD 186			
	300391860260001 300391860261002	Murphysboro High School Murphysboro Middle School	2 6
Niles Twp CHSD 219	140162190170002	Niles North High School	6
	140162190170002	Niles North High School	0
North Chicago SD 187	24040407000004	Narth Obicana Community Llink Cab	7
	340491870260001 340491870261003	North Chicago Community High Sch	7
	340491870262001	Neal Math Science Academy Marjorie P Hart Elem School	1 2
	340491870262003	Greenbay Elem School	2
	340491870262008	A J Katzenmaier Elem School	5
	340491870262008	North Elementary School	5
	540491670202009		5
North Shore SD 112	24040440000007		4
	340491120022007	Oak Terrace Elem School	1
Northfield Twp HSD 225			
	140162250170002	Glenbrook South High School	1
O Fallon Twp HSD 203			
	500822030170001	O Fallon High School	2
Oak Lawn CHSD 229			
	140162290160001	Oak Lawn Comm High School	2
Ook Park Diver Forest CD 200			
Oak Park - River Forest SD 200	140162000130001	Oak Park & River Forest High Sch	6
		j - i - i - i - i - j	
Oakwood CUSD 76	540920760262003	Oakwood Grade School	1
	540920700202005	Carwood Grade School	I
Oblong CUSD 4			
	120170040262002	Oblong Elem School	3
Ottawa Twp HSD 140			
	350501400170001	Ottawa Township High School	3
Palatine CCSD 15			
	140160150042001	Jane Addams Elem School	1
	140160150042015	Virginia Lake Elem School	1
Paris-Union SD 95			
Falis-Uliuli SD 33	110230950250001	Paris High School	2
			_
Pekin CSD 303	520002020400000	Dalia Oceanovitallista October	-
	530903030160002	Pekin Community High School	5
Pekin PSD 108			
	530901080021012	Broadmoor Junior High School	1
Peoria Heights CUSD 325			
·	480723250262005	Peoria Heights Grade School	1
Desite SD 150			
Peoria SD 150	480721500250023	Manual High School	7
	10072100020020		'

	480721500251002	Sterling Middle School	9
	480721500251007	Columbia Middle School	2
	480721500251012	Trewyn Middle School	9
	480721500251014	Lincoln Middle School	9
	480721500252005	Tyng Primary School	3
	480721500252033	Garfield Primary School	9
	480721500252034	Glen Oak Primary School	2
	480721500252036	Harrison Primary School	4
	480721500252038	Irving Primary School	2
	480721500252042	Kingman Primary School	2
	400721500252042	Kingman Phinary School	Z
Pikeland CUSD 10			
	010750100262010	Pikeland Community School	6
Deptice Two USD 00			
Pontiac Twp HSD 90	170530900170001	Pontiac High School	2
	170550500170001	i under nyn School	2
Posen-Robbins ESD 143-5			
	140161435021003	Kellar School	9
	140161435022006	Posen Elem School	6
Prairie-Hills ESD 144	440404440004000		^
	140161440021002	Prairie-Hills Junior High School	9
Princeton HSD 500			
	280065000150001	Princeton High School	1
			•
Proviso Twp HSD 209			
	140162090170001	Proviso East High School	7
	140162090170002	Proviso West High School	1
Queen Bee SD 16	40000040004004	Classida Middle Cabaal	2
	190220160021004	Glenside Middle School	3
Ramsey CUSD 204			
	030262040262001	Ramsey Elem School	2
			_
Rantoul City SD 137			
	090101370022001	Broadmeadow Elem School	1
Reavis Twp HSD 220	140460000470004	Doguio High School	A
	140162200170001	Reavis High School	1
Rhodes SD 84-5			
	140160845022001	Rhodes Elem School	1
Rich Twp HSD 227			
	140162270170001	Rich East Campus High School	7
	140162270170002	Rich Central Campus High School	4
	140162270170003	Rich South Campus High School	7
Ridgewood CHSD 234	140460240460004	Bidgowood Comm Llink School	0
	140162340160001	Ridgewood Comm High School	2
Rochelle CCSD 231			
	470712310042003	Lincoln Elem School	1
Rochelle Twp HSD 212			
	470712120170001	Rochelle Twp High School	3
Pock Falls Two HSD 201			
Rock Falls Twp HSD 301	550983010170001	Rock Falls Township High School	2
	00000010170001		2

Rock Island SD 41			
	490810410251003	Edison Jr High School	3
	490810410251005	Washington Jr High School	3
	490810410252008	Earl H Hanson Elem School	1
	490810410252012	R I Primary Academy	2
Rockford SD 205			
	041012050251009	Abraham Lincoln Middle School	2
	041012050251010	Kennedy Middle School	3
	041012050252014	Barbour Two-Way Lang Immersion	1
	041012050252016	Beyer Elem School	2
	041012050252022	Conklin Elem School	2
	041012050252024	Ellis Arts Academy	9
	041012050252037	Swan Hillman Elem School	1
	041012050252038	Jackson Elem School	1
	041012050252040	Kishwaukee Elem School	1
	041012050252041	Julia Lathrop Elem School	9
	041012050252043	McIntosh Science and Tech Magnet	5
	041012050252046	Wm Nashold Elem School	9
	041012050252047	John Nelson Elem School	1
	041012050252051	Riverdahl Elem School	1
	041012050252057	Stiles Investigative Lrning Magnt	9
	041012050252058	Summerdale Elem School	9
	041012050252062	Walker Elem School	1
	041012050252064	West View Elem School	2
	041012050252066	Whitehead Elem School	2
	041012050252082	Marsh Elementary School	1
	041012050252084	Lewis Lemon Elementary	3
	041012050252086	Rockford Envrnmntl Science Acad	3
Round Lake CUSD 116			
	340491160262001	Raymond Ellis Elem School	1
	340491160262002	Indian Hill Elem School	1
	340491160262004	Round Lake Beach Elem School	1
Roxana CUSD 1			
	410570010261001	Roxana Junior High School	3
Salem CHSD 600			
	130586000160001	Salem Community High School	1
SD 45 DuPage County	100220450022010	North Elem School	1
	190220450022010 190220450022011	Schafer Elem School	1
	190220430022011		I
SD U-46			
	310450460222011	Channing Memorial Elem School	1
	310450460222015	Garfield Elem School	1
	310450460222020	Highland Elem School	1
	310450460222021	Hillcrest Elem School	1
	310450460222022	Huff Elem School	1
	310450460222024	Laurel Hill Elem School	1
	310450460222029	Parkwood Elem School	1
	310450460222032	Sheridan Elem School	1
	310450460222036	Washington Elem School	1
	310450460222044	Lords Park Elem School	1
Skokie SD 69			
	140160690022004	Madison Elem School	1
			•

	130584010261001	South Central Middle School	1
South Holland SD 151	140161510021001	Caalidaa Middla Sabaal	9
	140161510021001	Coolidge Middle School Madison School	3
	140101010022004	Wadison School	5
Sparta CUSD 140			
	450791400260001	Sparta High School	1
Springfield SD 186	540044000054000	Markinster Middle Oak al	2
	510841860251009 510841860252013	Washington Middle School Black Hawk Elem School	3
	510841860252015	Enos Elem School	1 9
	510841860252028	McClernand Elem School	2
	510841860252043	Feitshans Academy	1
	510841860252044	Harvard Park Elem School	1
	510841860252045	Edwin A Lee Elementary School	1
	010011000202010		
St Anne CHSD 302			
	320463020160001	St Anne Comm High School	10
St Charles CUSD 303	240452020202000	Diskmond Flam Cabaal	4
	310453030262006	Richmond Elem School	1
Streator Twp HSD 40			
	350500400170001	Streator Twp High School	2
Summit SD 104			
	140161040022003	Otis P Graves Elem School	1
Currenter all CD 474			
Sunnybrook SD 171	140161710021001	Heritage Middle School	4
	140101710021001	Tientage Mildule School	4
Thornton Fractional Twp HSD 215			
	140162150170001	Thornton Fractnl No High School	4
Thornton Twp HSD 205	440400050470004		-
	140162050170001	Thornton Township High School	7
	140162050170002	Thornridge High School	7
	140162050170003	Thornwood High School	7
Twp HSD 113			
	340491130170002	Highland Park High School	6
United Twp HSD 30			
	490810300170001	United Twp High School	7
Valley View CUSD 365U			
Valley View COSD 5050	56099365U261006	Hubert H Humphrey Middle School	1
	56099365U262002	Irene King Elem School	2
	56099365U262003	Bernard J Ward Elem School	- 1
	56099365U262006	John R Tibbott Elem School	1
Vandalia CUSD 203			
	030262030261002	Vandalia Junior High School	3
	030262030262008	Vandalia Elementary School	1
Venice CUSD 3			
	410570030262002	Venice Elem School	9
			J
Vienna HSD 133			
	020441330170001	Vienna High School	1

W Harvey-Dixmoor PSD 147			
	140161470021001	Rosa L Parks Middle School	9
	140161470022004	Lincoln Elem School	2
			-
Wabash CUSD 348			
	200933480262005	North Intermediate Ctr of Educ	2
Warren Twp HSD 121			
	340491210170001	Warren Township High School	5
Wauconda CUSD 118	340491180262001	Wauconda Grade School	1
	340491160262001	Wauconda Grade School	I
Waukegan CUSD 60			
Hadnogan 0002 00	340490600261001	Jack Benny Middle School	9
	340490600261002	Thomas Jefferson Middle School	6
	340490600261003	Daniel Webster Middle School	9
	340490600261004	Robert E Abbott Middle School	9
	340490600261005	Miguel Juarez Middle School	9
	340490600262004	Carman-Buckner Elem School	1
	340490600262007	Clearview Elem School	9
	340490600262008	Glen Flora Elem School	9
	340490600262011	Hyde Park Elem School	1
	340490600262013	Little Fort Elem School	6
	340490600262014	Lyon Magnet Elementary School	1
	340490600262016	North Elem School	1
	340490600262017	Oakdale Elem School	1
	0101000020201011		·
Webber Twp HSD 204			
	250412040170001	Webber Twp High School	2
West Chicago ESD 33	(
	190220330022001	Gary Elementary School	1
	190220330022004	Pioneer Elem School	1
	190220330022005	Turner Elem School	1
	190220330022006	Currier Elementary School	1
Woodstock CUSD 200			
WOODSLOCK COSD 200	440632000262008	Mary Endres Elementary School	1
	440032000202000	Mary Endres Elementary School	I
Zeigler-Royalton CUSD 188			
	210281880260001	Zeigler-Royalton High School	2
Zion ESD 6			
	340490060021001	Central Jr High School	1
	340490060022008	Elmwood Elem School	1
Zion-Benton Twp HSD 126		T D J T J J H D J	•
	340491260170001	Zion-Benton Twnshp Hi Sch	6

FEDERAL DISTRICT IMPROVEMENT STATUS

Below is a list of the Title I funded districts in the State that are in Federal Improvement Status as defined by the federal No Child Left Behind Act of 2001. Out of 869 districts statewide, 820 are Title I districts of which 184 districts or 21.2 percent (of all the districts) are in Federal Improvement Status.

District Name	District ID	Years in Improvement
Addison SD 4	190220040	6
Alton CUSD 11	410570110	6
Anna Jonesboro CHSD 81	020910810	2
Argo CHSD 217	140162170	2
Armstrong Twp HSD 225	540922250	2
Auburn CUSD 10	510840100	6
Aurora East USD 131	310451310	6
Aurora West USD 129	310451290	6
Beardstown CUSD 15	460090150	6
Belleville Twp HSD 201	500822010	6
Bellwood SD 88	140160880	6
Belvidere CUSD 100	040041000	6
Benton Cons HSD 103	210281030	1
Berkeley SD 87	140160870	6
Berwyn North SD 98	140160980	3
Bethalto CUSD 8	410570080	1
Bloom Twp HSD 206	140162060	6
Bloomington SD 87	170640870	6
Bradley Bourbonnais CHSD 307	320463070	1
Bremen CHSD 228	140162280	6
Brooklyn UD 188	500821880	6
Brookwood SD 167	140161670	6
Bushnell Prairie City CUSD 170	260621700	1
Cahokia CUSD 187	500821870	6
Cairo USD 1	020020010	6
Calumet City SD 155	140161550	6
Canton Union SD 66	220290660	1
Carbondale CHSD 165	300391650	6
Carmi-White County CUSD 5	200970050	6
CCSD 168	140161680	2
Central CUSD 4	320380040	6
Centralia HSD 200	130582000	6
Champaign CUSD 4	090100040	6
Chester CUSD 139	450791390	6
Chicago Heights SD 170	140161700	6
CHSD 117	340491170	6
CHSD 218	140162180	6

CHSD 94	190220940	2
Cicero SD 99	140160990	6
City of Chicago SD 299	150162990	6
Collinsville CUSD 10	410570100	6
Cook County SD 130	140161300	6
Country Club Hills SD 160	140161600	6
Crete Monee CUSD 201U	56099201U	6
CUSD 300	310453000	1
Danville CCSD 118	540921180	6
Decatur SD 61	390550610	6
DeKalb CUSD 428	160194280	1
Dixon USD 170	470521700	1
Dolton SD 148	140161480	6
Dolton SD 149	140161490	6
DuPage HSD 88	190220880	6
East Alton SD 13	410570130	6
East Alton-Wood River CHSD 14	410570140	6
East Moline SD 37	490810370	1
East Peoria CHSD 309	530903090	3
East St Louis SD 189	500821890	6
Egyptian CUSD 5	020020050	6
Eldorado CUSD 4	200830040	6
Eureka CUD 140	431021400	6
Evanston CCSD 65	140160650	1
Evanston Twp HSD 202	140162020	6
Fairfield Comm H S Dist 225	200962250	1
Fairmont SD 89	560990890	1
Fenton CHSD 100	190221000	6
Flossmoor SD 161	140161610	6
Galesburg CUSD 205	330482050	6
Gen George Patton SD 133	140161330	6
Geneseo CUSD 228	280372280	6
Georgetown-Ridge Farm CUD 4	540920040	6
Gillespie CUSD 7	400560070	6
Glenbard Twp HSD 87	190220870	6
Granite City CUSD 9	410570090	6
Grant CHSD 124	340491240	1
Hall HSD 502	280065020	2
Hamilton Co CUSD 10	250330100	1
Harlem UD 122	041011220	6
Harvard CUSD 50	440630500	6
Harvey SD 152	140161520	6
Havana CUSD 126	380601260	6
Highland CUSD 5	410570050	6

-

Hillside SD 93	140160930	3
Hinsdale Twp HSD 86	190220860	6
Hoopeston Area CUSD 11	540920110	1
Illini Central CUSD 189	380601890	6
Indian Springs SD 109	140161090	6
J S Morton HSD 201	140162010	6
Jasper County CUD 1	120400010	6
Johnston City CUSD 1	211000010	6
Joliet PSD 86	560990860	6
Joliet Twp HSD 204	560992040	6
Kankakee SD 111	320461110	6
Keeneyville SD 20	190220200	6
La Salle-Peru Twp HSD 120	350501200	3
Lake Park CHSD 108	190221080	6
Lansing SD 158	140161580	6
Leyden CHSD 212	140162120	4
Limestone CHSD 310	480723100	2
Lincoln Way CHSD 210	560992100	6
Madison CUSD 12	410570120	6
Maine Township HSD 207	140162070	6
Mannheim SD 83	140160830	6
Marengo CHSD 154	440631540	1
Marquardt SD 15	190220150	1
Massac UD 1	020610010	6
Maywood-Melrose Park-Broadview 89	140160890	6
McHenry CCSD 15	440630150	1
McHenry CHSD 156	440631560	6
Mendota Twp HSD 280	350502800	1
Meridian CUSD 101	020771010	1
Midlothian SD 143	140161430	6
Midwest Central CUSD 191	380601910	6
Moline USD 40	490810400	6
Morris CHSD 101	240321010	1
Mount Vernon SD 80	250410800	6
Mt Vernon Twp HSD 201	250412010	3
Mundelein Cons HSD 120	340491200	3
Murphysboro CUSD 186	300391860	6
Niles Twp CHSD 219	140162190	6
North Chicago SD 187	340491870	4
North Greene CUSD 3	400310030	6
Northfield Twp HSD 225	140162250	2
O Fallon Twp HSD 203	500822030	2
Oak Lawn CHSD 229	140162290	2
Oak Park - River Forest SD 200	140162000	3
		-

Oswego CUSD 308	240473080	6
Ottawa ESD 141	350501410	6
Ottawa Twp HSD 140	350501400	4
Palatine CCSD 15	140160150	1
Paxton-Buckley-Loda CUD 10	090270100	6
Pekin CSD 303	530903030	4
Peoria Heights CUSD 325	480723250	6
Peoria SD 150	480721500	6
Plano CUSD 88	240470880	6
Pontiac Twp HSD 90	170530900	2
Posen-Robbins ESD 143-5	140161435	6
Prairie-Hills ESD 144	140161440	6
Princeton ESD 115	280061150	6
Princeton HSD 500	280065000	1
Prophetstown-Lyndon-Tampico CUSD3	550980030	6
Proviso Twp HSD 209	140162090	6
Putnam County CUSD 535	430785350	6
Queen Bee SD 16	190220160	6
Rantoul City SD 137	090101370	4
Reavis Twp HSD 220	140162200	1
Rhodes SD 84-5	140160845	1
Rich Twp HSD 227	140162270	6
Ridgewood CHSD 234	140162340	2
River Bend CUSD 2	550980020	6
Rochelle Twp HSD 212	470712120	3
Rock Falls Twp HSD 301	550983010	2
Rock Island SD 41	490810410	6
Rockford SD 205	041012050	6
Round Lake CUSD 116	340491160	6
Roxana CUSD 1	410570010	6
Salem CHSD 600	130586000	1
SD U-46	310450460	6
Seneca Twp HSD 160	350501600	1
Sesser-Valier CUSD 196	210281960	6
Sherrard CUSD 200	490812000	6
South Holland SD 151	140161510	6
Sparta CUSD 140	450791400	6
Springfield SD 186	510841860	6
St Anne CHSD 302	320463020	6
Streator Twp HSD 40	350500400	2
Thornton Fractional Twp HSD 215	140162150	4
Thornton Twp HSD 205	140162050	6
Trico CUSD 176	300391760	6
Twp HSD 113	340491130	6
•		•

United Twp HSD 30	490810300	6
Urbana SD 116	090101160	6
Valley View CUSD 365U	56099365U	6
Vandalia CUSD 203	030262030	6
Venice CUSD 3	410570030	6
Vienna HSD 133	020441330	1
W Harvey-Dixmoor PSD 147	140161470	6
Warren Twp HSD 121	340491210	4
Waukegan CUSD 60	340490600	6
Webber Twp HSD 204	250412040	2
West Chicago ESD 33	190220330	6
Wood River-Hartford ESD 15	410570150	6
Woodstock CUSD 200	440632000	2
Zion ESD 6	340490060	1
Zion-Benton Twp HSD 126	340491260	6