

Paid Lunch Equity (PLE)



ISBE Nutrition Division SNP Back to School Conference July 23-24, 2019



Mike Gogerty Principal Consultant

Illinois State Board of Education

Nutrition Division

217-782-2491 or 800-545-7892



- Section 205 of the Healthy, Hunger-Free Kids Act of 2010 requires SFA's participating in the NSLP to provide the same level of support for lunches served to students who are not eligible for free or reduced price lunches as they are for lunches served to students eligible for free lunches.
 - USDA does not want School Food Authorities subsidizing paid lunches with free student reimbursements.
 - USDA expects lunch prices to balance between free and paid students

Claim Rates		
⊢Rates———		
Category	Meal Rate	Rate
* School Lunch & Supper Program - Less than 60% Eligible	Free	3.3700
* School Lunch & Supper Program - Less than 60% Eligible	Reduced	2.9700
* School Lunch & Supper Program - Less than 60% Eligible	Paid	0.3700
School Breakfast Program - Non-Severe Need	Free	1.7900
School Breakfast Program - Non-Severe Need	Reduced	1.4900
School Breakfast Program - Non-Severe Need	Paid	0.3100
Illinois Free Breakfast & Lunch	Free	0.0400
*National School Lunch rate includes an extra 6 cents.		



PLE — When Not to Use the Tool

At or above the USDA Target Rate

Submitted and Approved for Exemptions

In Community Eligibility Provision (CEP)



- USDA Target Price for Paid Student Lunches
 - Free reimbursement is \$3.37 and paid reimbursement is \$0.37 (2018-19 rates).
 - Target rate has historically been free minus paid reimbursements
 - \$3.37 \$0.37 = \$3.00 for 2019-20 Reimbursement
 - Charging \$3.00 or higher will ensure you are not subsidizing and not required to complete tool.



- Examples:
- Charging \$2.70 weighted average price for lunches
 - Adding in the \$0.37 from reimbursement, you receive \$3.07 per meal
 - Receiving \$3.37 for the free reimbursement.
- Charging the Target Price
 - Adding \$0.37 to the \$3.00 gives you \$3.37
 - Receiving \$3.37 for the free reimbursement



Paid Lunch Equity Exemptions

 Raising Lunch prices based on tool result in noncompliance of Net Cash Resources

• USDA Memo SP 27-2019 states in Section 760 of the Consolidated Appropriations Act, 2019 (Public Law 116-6) that School Food Authorities with a positive or zero balance in its nonprofit food service account as of December 31, 2018, are exempt from the PLE requirements found in 7 CFR 210.14(e) for SY2019-20. School Food Authorities with a negative balance in the nonprofit school food service account as of December 31, 2018 must follow the PLE requirements when establishing their prices for paid lunches in SY2019-20



Paid Lunch Equity Exemptions

• PLEexemption@isbe.net

School Food Authority (District/School Name):	Agreement/RCDT# (00-000-000-00):
School Food Additiontly (Bistifety School Hame).	ABreement Neb III (00 000 00).
Contact Darcon:	Contact Phone:
Contact Person:	Contact Phone:
City:	Contact Email:
5.01	Contact Linear

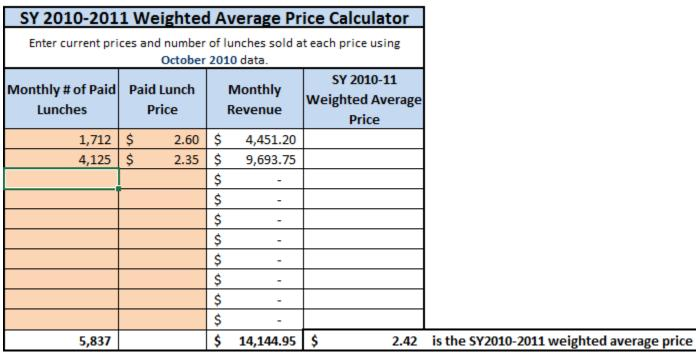
1. Provide the balance in the nonprofit food service account as of December 31, 2018

Balance as of December 31, 2018:



- IF YOU ARE CHARGING AT OR ABOVE THE TARGET PRICE (\$3.00), NO **TOOL NECESSARY FOR 2019-20**
- The Paid Lunch Equity tool and Requirements
 - 2010-11 lunch Prices or Previous Year Completed Tool
 - Review Year PLE Tool
 - Current Lunch Prices
- Your options
 - Raise Lunch
 - Contribute Non Federal funds



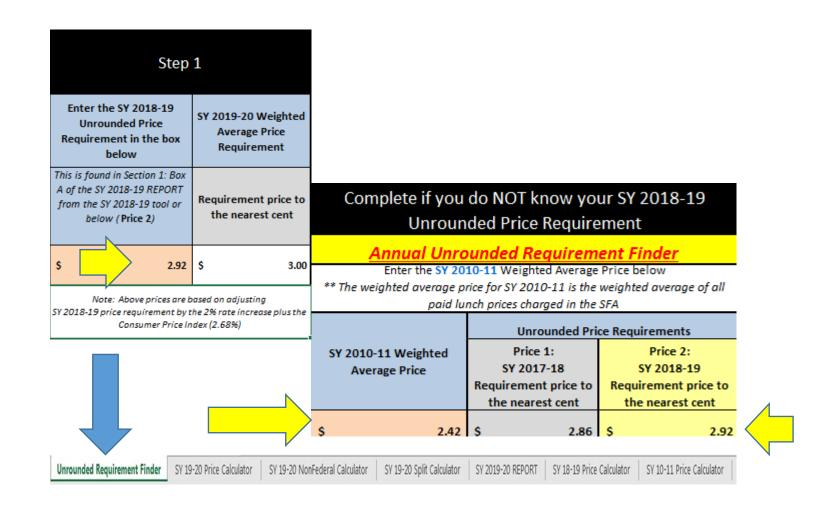




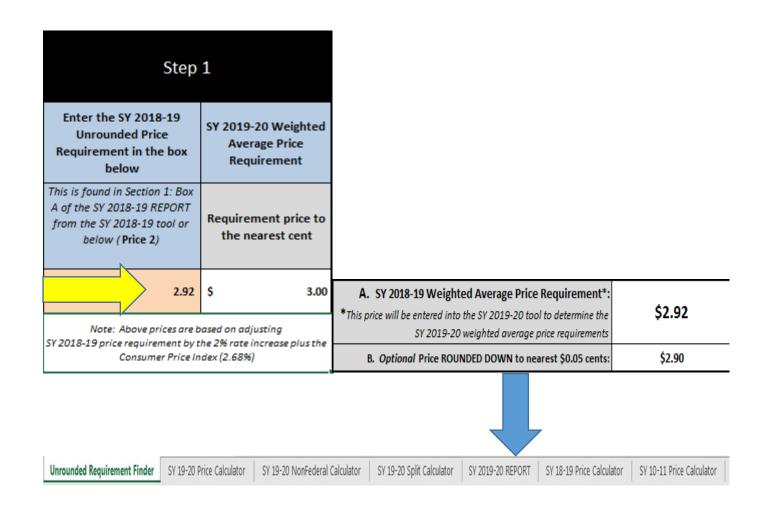
Unrounded Requirement Finder SY 19-20 Price Calculator SY 19-20 NonFederal Calculator SY 19-20 Split Calculator SY 2019-20 REPOR

SY 10-11 Price Calculator

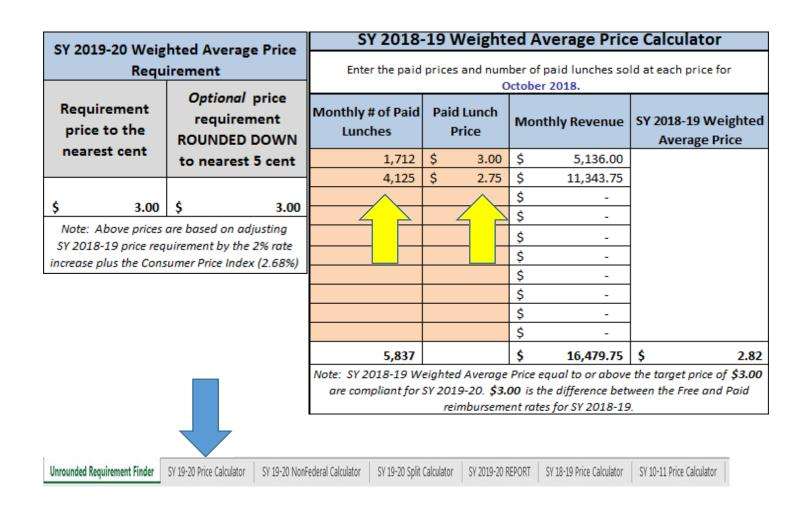
















Required price increase for SY 2019-20 (with 10 cent cap) 2.92

Remaining increase carried forward to SY 2020-21 0.08

Remaining credit carried forward to SY 2020-21

OPTIONS:

Raise \$0.10 to become compliant

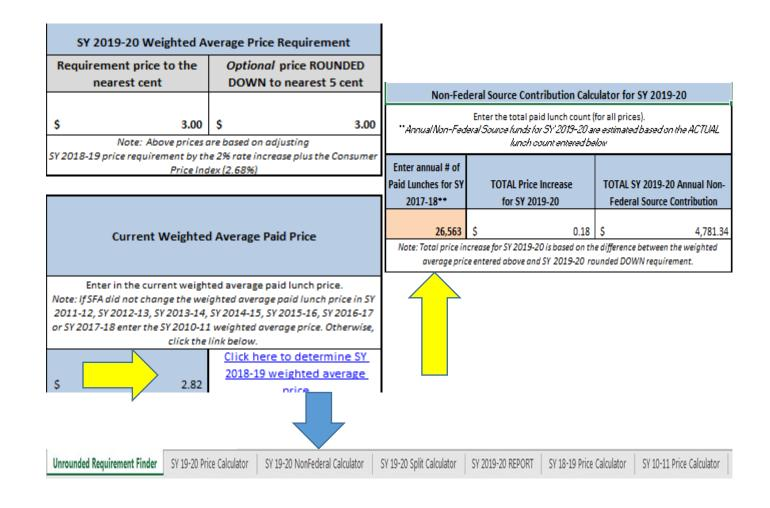
Or

Contribute Nonfederal Funds

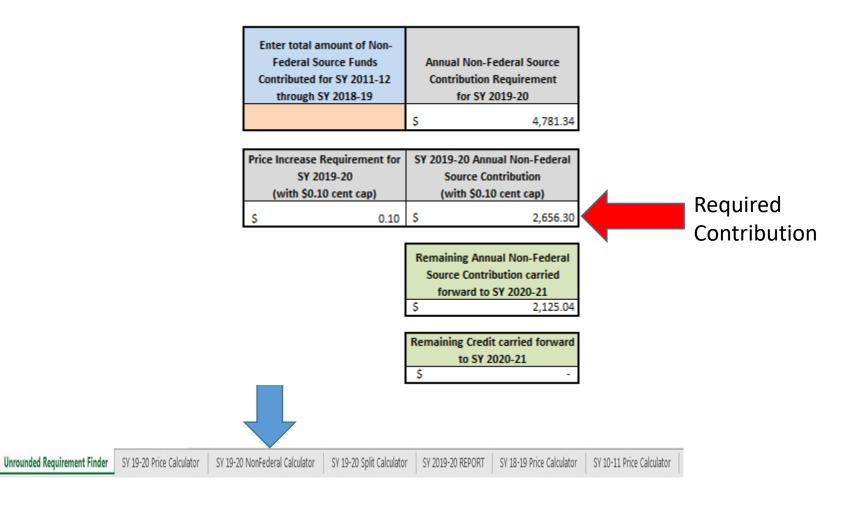


SY 19-20 NonFederal Calculator SY 19-20 Split Calculator SY 2019-20 REPORT SY 18-19 Price Calculator











Non Federal Fund Contributions

Allowable

- School Related Organizations
- Per-Lunch Reimbursements (State Funds only)
- State Revenue Matching Funds
- Donations from District families

Unallowable

- Breakfast Program Funds
- Free/Reduced Price Meal revenues



Paid Lunch Equity - Recap

- USDA does not want paid lunches to be supplemented by free reimbursement
- Charge at or above Target Price and you will not have to do the tool
- If below target price on your tool, only REQUIRED to raise \$0.10 for compliance
- You may raise the \$0.10 for compliance, raise to target, or contribute non Federal funds



Paid Lunch Equity - \$0.10 Increase

- If below target price on your tool, only REQUIRED to raise \$0.10 for compliance
- \$0.10 Increase is a requirement, but only a minimum requirement, raise above \$0.10 at your discretion
- \$0.10 increase ONLY applies to PAID LUNCHES
- Reduced Price to Students MAX is \$0.40 (Lunch) and \$0.30 (Breakfast)



Questions

- Mike Gogerty
 - mgogerty@isbe.net
 - 217-782-2491 or 800-545-7892
- Christina Smith
 - csmith@isbe.net
- Toby Turek
 - rturek@isbe.net

Illinois State Board of Education

Revenue from Nonprogram foods



ISBE Nutrition Division SNP Back to School Conference July 23-24, 2019



Revenue from Nonprogram Foods

Mike Gogerty Principal Consultant

Illinois State Board of Education

Nutrition Division

217-782-2491 or 800-545-7892



Illinois State Board of Education

Revenue from Nonprogram foods

- The Healthy Hunger Free Kids Act requires that School Food Authorities (SFAs) charge prices for Non Program Foods at or above cost to purchase the non program foods.
- Non Program Foods are any foods that are not reimbursed to the program

Illinois State Board of Education

Revenue from Nonprogram foods

- Non Reimbursable Foods
 - Vending Machines
 - A la Carte Items
 - Second Meals/entrees
 - Snacks
 - Adult Meals
 - Catered Meals
 - Generally to other programs within district that do not prepare their own food
 - Events within the district that Food Services purchases the food



Revenue from Nonprogram foods

- Tools to determine compliance for self operation and Food Service Management (FSMC)
 - Self Operation
 - Revenue from Nonprogram Foods Tool
 - 5 Day Tool
 - Other
 - Spreadsheet covering cost, sales, production, and profits
 - Food Service Management Companies
 - Contract with FSMC
 - Original Bid Summary FSMC responded to.



FOOD AND NUTRITION SERVICE			
Nonprogram Revenue Calculator			
Enter the cost for reimbursable meal, cost of nonprogram food and total revenue			
Cost for Reimbursable Meal Food	\$	203,630	
Cost of Newscare Food	6	76 111	
Cost of Nonprogram Food	\$	76,111	
Total Food Costs	\$	279,741	
Total Nonprogram Food Revenue	\$	126,131	
Total Revenue	\$	266,728	
Minimum portion of revenue from nonprogram funds		27%	
Minimum Revenue Required from the Sale of Nonprogram Foods	\$	72,571	
Additional Revenue Needed to Comply	\$	_	



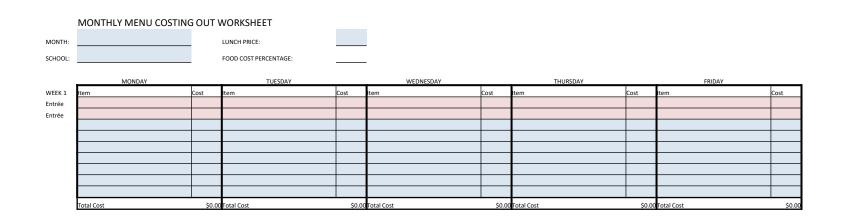
	FINAL	RETAI	#						
Short Description	COST	L	SOLD	COS	ST 15-16	SA	LES 15-16	PR	OFIT
BAKERY ITEM	\$ 0.20	\$ 0.25	19133	\$	3,826.60	\$	4,783.25	\$	956.65
BAGEL/CREAM CHE	\$ 0.79	\$ 0.75	387	\$	305.73	\$	290.25	پ (15	.48)
BIS & GRAVY	\$ 0.42	\$ 1.25	379	\$	159.18	\$	473.75	\$	314.57
BREAKFAST PIZZA	\$ 0.34	\$ 1.25	312	\$	106.08	\$	390.00	\$	283.92
BREAKFAST SAND	\$ 1.35	\$ 1.25	1121	\$	1,513.35	\$	1,401.25	ֆ (11	2.10)
BAKED POTATO	\$ 0.97	\$ 1.50	149	\$	144.53	\$	223.50	\$	78.97
BREADSTICK/BOSCO	\$ 0.27		664	\$	179.28	\$	_	\$ (17	9.28)
CHEESEBURGER	\$ 0.17	\$ 1.25	551	\$	93.67	\$	688.75	\$	595.08
COTT. CHEESE	\$ 0.34	\$ 0.50	313	\$	106.42	\$	156.50	\$	50.08
CORN DOG/MINI	\$ 0.57	\$ 1.50	968	\$	551.76	\$	1,452.00	\$	900.24
CEREAL BOWL/BAR	\$ 0.26	\$ 0.75	526	\$	136.76	\$	394.50	\$	257.74
CEREAL BAR	\$ 0.39	\$ 0.75	270	\$	105.30	\$	202.50	\$	97.20
CHEESE BOWL	\$ 0.21	\$ 0.50	560	\$	117.60	\$	280.00	\$	162.40
CHEF SALAD	\$ 0.67	\$ 1.75	504	\$	337.68	\$	882.00	\$	544.32
CHIPS	\$ 0.38	\$ 0.50	18494	\$	7,027.72	\$	9,247.00	\$	2,219.28
CHEESE STICK	\$ 0.24	\$ 0.50	1137	\$	272.88	\$	568.50	\$	295.62
CHICKEN ALFREDO	\$ 1.05	\$ 1.50	48	\$	50.40	\$	72.00	\$	21.60
CHICKEN NOODLES	\$ 0.79	\$ 1.50	55	\$	43.45	\$	82.50	\$	39.05
CHICKEN SAND	\$ 0.56	\$ 1.50	1507	\$	843.92	\$	2,260.50	\$	1,416.58
CHICKEN WINGS HOT/BBQ	\$ 0.44	\$ 1.50	439	\$	195.21	\$	658.50	\$	463.29
CHICKEN NUGGETS	\$ 0.38	\$ 1.50	2473	\$	939.74	\$	3,709.50	\$	2,769.76
CINNAMON ROLL	\$ 0.31	\$ 1.00	426	\$	132.06	\$	426.00	\$	293.94
CRACKERS	\$ 0.36	\$ 0.50	512	\$	184.32	\$	256.00	\$	71.68
DONUT GLAZED	\$ 0.47	\$ 1.00	2868	\$	1,347.96	\$	2,868.00	\$	1,520.04
DELI SANDWICH	\$ 0.78	\$ 1.50	4957	\$	3,882.28	\$	7,435.50	\$	3,553.22
EGG OMELET	\$ 0.32	\$ 1.25	106	\$	33.92	\$	132.50	\$	98.58
FR. FRIES	\$ 0.17	\$ 0.75	256	\$	43.52	\$	192.00	\$	148.48

	_			_		_		_	
FRUIT CUP/FRESH	\$ 0.46	\$ 0.50	6396	\$	2,933.85	\$	3,198.00	\$	264.15
FRUIT SNACK/FRUIT ROLL UP	\$ 0.25	\$ 0.50	4466	\$	1,116.50	\$	2,233.00	\$	1,116.50
GATORADE	\$ 1.06	\$ 1.50	4134	\$	4,382.04	\$	6,201.00	\$	1,818.96
GRANOLA BAR	\$ 0.26	\$ 0.50	5115	\$	1,329.90	\$	2,557.50	\$	1,227.60
HAMBURGER	\$ 0.58	\$ 1.00	428	\$	248.24	\$	428.00	\$	179.76
HASH BROWN CASS	\$ 0.52	\$ 1.25	244	\$	126.88	\$	305.00	\$	178.12
HASH BROWN PATY	\$ 0.36	\$ 0.50	131	\$	47.16	\$	65.50	\$	18.34
HOT DOG	\$ 0.70	\$ 1.00	432	\$	302.40	\$	432.00	\$	129.60
ICE CREAM	\$ 0.47	\$ 0.50	1116	\$	524.52	\$	558.00	\$	33.48
IZZE DRINK/SWITCH	\$ 0.52	\$ 1.00	4321	\$	2,246.92	\$	4,321.00	\$	2,074.08
JOHNNY RIB	\$ 0.68	\$ 1.50	608	\$	413.44	\$	912.00	\$	498.56
LARGE JUICE	\$ 1.06	\$ 1.25	2807	\$	2,975.42	\$	3,508.75	\$	533.33
LARGE MILK	\$ 0.76	\$ 1.00	5564	\$	4,228.64	_	5,564.00	\$	1,335.36
MAC & CHEESE	\$ 0.71	\$ 1.50	44	\$	31.24	\$	66.00	\$	34.76
LARGE MUFFIN	\$ 0.71	\$ 1.00	121	\$	85.91	\$	121.00	\$	35.09
MILK	\$ 0.25	\$ 0.30	16892	\$	4,223.00	\$	5,067.60	\$	844.60
SMALL MUFFIN	\$ 0.30	\$ 0.50	420	\$	126.00	\$	210.00	\$	84.00
MASHED POTATOES	\$ 0.12	\$ 0.75	172	\$	20.64	\$	129.00	\$	108.36
NACHOS	\$ 0.48	\$ 1.00	592	\$	284.16	\$	592.00	\$	307.84
ORANGE CHICKEN	\$ 0.79	\$ 1.50	117	\$	92.43	\$	175.50	\$	83.07
OATMEAL CREME PIE	\$ 0.12	\$ 0.50	2257	\$	270.84	\$	1,128.50	\$	857.66
PROPEL	\$ 0.96	\$ 1.50	3972	\$	3,813.12	\$	5,958.00	\$	2,144.88
FRENCH TOAST STICKS	\$ 0.29	\$ 1.25	226	\$	65.54	\$	282.50	\$	216.96
PBJ SAND	\$ 0.53	\$ 1.00	3379	\$	1.790.87	\$	3,379.00	\$	1,588.13
POPCORN CHICKEN	\$ 0.38	\$ 1.50	11	\$	4.18	\$	16.50	\$	12.32
PIZZA SLICE	\$ 0.77	\$ 1.50	6702	\$	5,160.54	\$	10,053.00	\$	4,892.46
PACKAGED COOKIE	\$ 0.26	\$ 0.75	3034	\$	788.84	\$	2,275.50	\$	1,486.66
PRETZEL	\$ 0.27	\$ 1.00	223	\$	60.21	\$	223.00	\$	162.79



POP TART	\$ 0.31	\$ 0.75	1495	\$ 463.45	\$ 1,121.25	\$ 657.80
PUDDING CUP	\$ 1.06	\$ 0.50	244	\$ 258.64	\$ 122.00	\$ (136.64)
PANCKE WRP SAUS	\$ 0.40	\$ 1.25	242	\$ 96.80	\$ 302.50	\$ 205.70
QUESADILLA	\$ 0.46	\$ 1.50	39	\$ 17.94	\$ 58.50	\$ 40.56
SAUSAGE PATTY	\$ 0.26	\$ 0.50	66	\$ 17.16	\$ 33.00	\$ 15.84
SCRMBL EGG BAKE	\$ 0.32	\$ 1.25	108	\$ 34.56	\$ 135.00	\$ 100.44
SMALL JUICE	\$ 0.11	\$ 0.30	337	\$ 37.07	\$ 101.10	\$ 64.03
SOUP	\$ 0.96	\$ 1.50	816	\$ 783.36	\$ 1,224.00	\$ 440.64
SPAGHETTI & MEA	\$ 0.82	\$ 1.50	23	\$ 18.86	\$ 34.50	\$ 15.64
SALISBURY STEAK	\$ 0.68	\$ 1.50	26	\$ 17.68	\$ 39.00	\$ 21.32
BOTTLED TEA	\$ 1.10	\$ 1.50	1437	\$ 1,580.70	\$ 2,155.50	\$ 574.80
HARD SHELL TACO (2)	\$ 0.71	\$ 1.50		\$ -	\$ -	\$ -
SOFT SHELL TACO (2)	\$ 0.63	\$ 1.50	295	\$ 185.85	\$ 442.50	\$ 256.65
VITA SPKL WATER	\$ 0.89	\$ 1.50	3893	\$ 3,464.77	\$ 5,839.50	\$ 2,374.73
VEG. BOWL	\$ 0.44	\$ 0.50	548	\$ 241.12	\$ 274.00	\$ 32.88
WATER	\$ 0.44	\$ 0.75	17264	\$ 7,596.16	\$ 12,948.00	\$ 5,351.84
WAFFLE STICKS	\$ 0.35	\$ 1.25	112	\$ 39.20	\$ 140.00	\$ 100.80
WL NACHOS	\$ 0.74	\$ 1.50	637	\$ 471.38	\$ 955.50	\$ 484.12
WALKING TACO	\$ 0.50	\$ 1.50	26	\$ 13.00	\$ 39.00	\$ 26.00
YOGURT	\$ 0.28	\$ 0.50	1090	\$ 305.20	\$ 545.00	\$ 239.80
YOGURT PARFAIT	\$ 0.70	\$ 1.00	134	\$ 93.80	\$ 134.00	\$ 40.20
				\$ 76,111.45	\$ 126,131.45	\$ 50,020.00







Revenue from Nonprogram foods with Food Service Management Company



Revenue from Nonprogram foods with Food Service Management Company

PER MEAL RAT					AS IF						
NO USDA FOODS WILL BE RECEIVED											
		Projected		Rate	E	stimated					
		nnual Units		Per Unit		Total**					
Reimbursable Breakfasts (with	1.	66,864	1.		1.						
milk)											
Reimbursable Lunches* (with	2.	260,568	2.		2.						
milk)											
Management Fee Per School	3.	327,432	3.		3.						
Meal (breakfasts and lunches)											
4. A la Carte Equivalents Fee*	4.	63,130	4.		4.						
A la Carte Management Fee	5.	XXXXXXX	5.		5.						
Reimbursable After-School	6.	XXXXXXX	6.		6.						
Snacks											
7. Special Milk	7.	XXXXXXX	7.		7.						
8. Summer Breakfast	8.	6,522	8.		8.						
9. Summer Lunch	9.	100	9.		9.						
*D:J		Total Estima	ited An	nount of Bio	d** \$						

Equivalency Factor for 2019-20 is 3.7525



Revenue from Nonprogram foods with Food Service Management Company

- A la Carte Equivalency Factor must be higher than the A la Carte Equivalency Fee
- Formula used
 - Total Dollars in A la Carte Sales/ Factor = Equivalent Meals x Fee = Charges to SFA
 - Invoice will show Equivalent Meals, Fee, and total charges



Revenue from Nonprogram Foods Adult meals

- FNS Instruction 782-5 Rev. 1 Pricing of Adult Meals
- Requirement for Adult Meals will be \$0.40 [PAL (Planned Assistance) Level) + IL Free] above highest student rate (Non CEP Districts) or Free Reimbursement (CEP Districts)
- ISBE Suggested addition \$0.50



Revenue from Nonprogram Foods Adult meals

- Nonpricing Programs, Community Eligibility Provision (CEP)
 - Free Reimbursement + PAL = Minimum price to charge adults
 - \$3.29 + \$0.40 = \$3.69 (Federal Regulation)
 - \$3.29 + \$0.50 = \$3.79 (ISBE Suggestion)
- Pricing Programs (District sets lunch prices per PLE Tool)
 - Highest paid student price + PAL = Minimum price charged to adults
 - \$2.90 + \$0.40 = \$3.30
 - \$2.90 + \$0.50 = \$3.40



Revenue from Nonprogram Foods Adult meals

- FNS Instruction 782-5 Rev. 1
 - "Meals served to adults who are directly involved in the operation and administration of the school nutrition programs may, at the discretion of the SFA, be furnished at no charge."
 - Cost are still incurred by the district
 - Use Discretion



Questions

- Mike Gogerty
 - mgogerty@isbe.net
 - 217-782-2491 or 800-545-7892
- Christina Smith
 - csmith@isbe.net
- Toby Turek
 - rturek@isbe.net