

Illinois State Board of Education

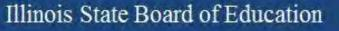
Identification and Screening of English learners

Division of English Language Learning



Webinar Module Sequence

- Module 1: Federal Rules and Regulations
- Module 2: Identification and Screening of English learners
- Module 3: Transitional Bilingual Education (TBE) and Transitional Program of Instruction (TPI) Requirements
- Module 4: Educator Licensure Requirements
- Module 5: Grants and Funding
- Module 6: Accountability and Compliance Monitoring




Overview

- Home Language Survey
- English Language Proficiency Screening
- Screening Instruments and Procedures
- Eligibility Scores
- Notification of Placement
- Program Duration and Annual Assessment
- English Proficient Students

How does the school know who is an EL?

- Home Language Survey (HLS) must be available in English and in the home language to all students entering the district for the first time:
- 1. Is a language other than English spoken in your home?
- 2. Does your child speak a language other than English?



District must screen the student's English language proficiency within 30 days. (All K students have to be screened regardless of their screening results in preK)

Illinois State Board of Education

Home Language Survey Example

Home Language Survey

The state requires the district to collect a Home Language Survey for every new student. This information is used to count the students whose families speak a language other than English at home. It also helps to identify the students who need to be assessed for English language proficiency.

Please answer the questions below and return this survey to your child's school.

Student's Name:

1. Is a language other than English spoken in your home?

Yes No _____

What language?

2. Does your child speak a language other than English?

Yes No ____

What language?

If the answer to either question is yes, the law requires the school to assess your child's English language proficiency.

Parent/Legal Guardian Signature

Date

Exceptions for ELP Screening (228.15)

- If ACCESS results from the last school year are available
- If MODEL or W-APT screener results from the last 12 months are available
- If student was previously screened with MODEL or W-APT and was English proficient; or met state exit requirements on ACCESS
- If the student, in a previous district:
 - Has not been identified as an EL and was enrolled in the general program of instruction; AND
 - Met/exceeded state standards in reading & math on the most recent state assessment or a nationally normed assessment if Illinois assessment not available

Preschool Screening Procedures

Preschool procedures should:

- Be age and developmentally appropriate
- Be culturally and linguistically appropriate for the children being screened
- Include one or more observations
- Use multiple measures and methods
- Involve family by seeking information and insight to help guide the screening process
- Involve staff who are knowledgeable about preschool education, child development, and first and second language acquisition
- Pre-IPT frequently used

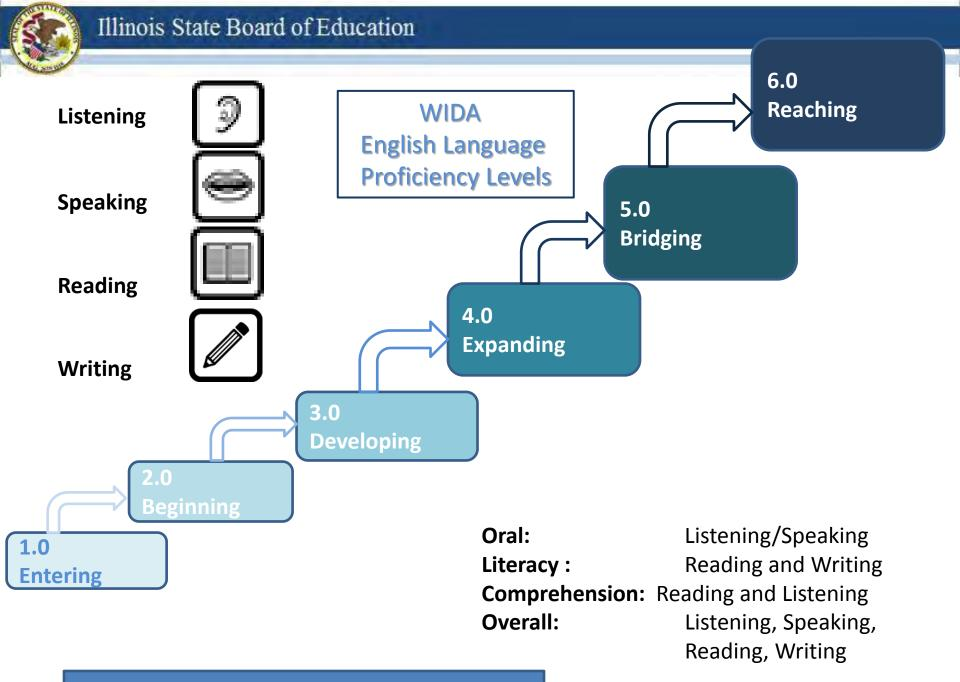
Screening Instruments

Kindergarten-1st semester of 1st grade

 MODEL[™] (Measure of Developing English Language)

2nd semester of 1st grade-12th grade

- W-APT[™] (WIDA ACCESS Placement Test)
- MODEL[™] (Measure of Developing English Language)



https://www.wida.us/standards/PerfDefs.pdf

Determining ELP using screeners

Screener		Domains				Cut score
		L	S	R	W	
MODEL	K (1 st semester)	\checkmark	\checkmark			Oral composite 5.0
MODEL	K (2 nd semester)-1 st grade (1 st semester)	\checkmark	✓	\checkmark	\checkmark	Overall Composite 5.0 Literacy (R+W) 4.2
W-APT	1 st grade (2 nd semester)-12 th grade	\checkmark	\checkmark	\checkmark	\checkmark	Overall Composite 5.0 Literacy (R+W) 4.2

Notification of Placement

Notice of enrollment sent to parents within 30 days after beginning of school year (14 days after enrollment during the school year)

- In English and home language
- Examples available on the DELL website (include both "parent letter" and "Program Description")

http://www.isbe.net/bilingual/TPETPILetters/parent_notification.htm

 Parents have a right to withdraw student from the program or choose different EL services if offered by the district (Students still have to take the annual ELP assessment)



Duration of the Program

- Students should remain in the program until they reach English Language Proficiency defined by the state
- State rules require at least three years of service
 - Pre-K and K do not count when calculating total years in the program
 - Districts may not exit students who achieve English Language Proficiency prior to three years without parental permission (letter in the file)
 - Students continue in the program beyond three years until they reach proficiency with parental permission (letter in the file)
 - Section 228.27: district has to create a plan for how they will comply with federal requirements for serving ELs if a district decides to not provide TBE/TPI services to ELs who have not reached proficiency within three years

Annual Assessment for English language proficiency

- All ELs, including those not in the TBE/TPI program, must be annually assessed until they demonstrate English language proficiency on the annual assessment
- ACCESS for ELLs[®] information available at: <u>http://www.wida.us/assessment/ACCESS/</u>
- ACCESS for ELLs[®] 2.0 information available at: <u>https://www.wida.us/assessment/ACCESS20.aspx</u>

ACCESS for ELLs Teacher Report

ACCESS for ELLS® English Language Proficiency Test Teacher Report District: Student: School: State ID: Grade: Tier:

Report Purpose: This report provides information regarding the levels of social and academic English language proficiency the student has attained. Social language is used to communicate for everyday purposes. Academic language is used to communicate the content of language arts, mathematics, science, and social studies. This report can be used to monitor progress from year to year and to help determine instructional strategies by content areas and standards. Please refer to the ACCESS for ELLs[®] Interpretive Summary for more information on the meaning and use of these scores. You may also refer to the complete Interpretive Guide for Score Reports at www.wida.us for more detailed information.

Student's level of English proficiency by language domains

Language Domain	Scale Score	Confidence Band See Interpretive Summary for definitions						Proficiency Level
	(Possible 100 · 600)	100	200	300	400	500	600	(Possible 1.0 - 6.0)
Listening								-
Speaking								a production of the
Reading								
Writing								
Oral Language ^A								1. 1
Literacy ^B								
Comprehension ^c								
Overall Score [®] (Composite)								

A - Oral Language - 50% Listening + 50% Speaking

B - Literacy - 50% Reading + 50% Writing

NA - Not Attempted - Student Booklet is marked with a Non-Scoring Code of Absent, Invalidate, Declined or Deferred Special Education/504 C - Comprehension - 70% Reading + 30% Listening

D - Overall Score - 35% Reading + 35% Writing + 15% Listening + 15% Speaking

Overall Scores are computed when all 4 domains have been completed

Student's performance by WIDA English Language Development Standards

Due to varying numbers of items and their levels of difficulty, raw scores should be used with caution. See the Interpretive Guide for Score Reports for details.

COMPREHENSION (Listening and Reading)

English Language Development Standards	# of Items Correct	Total # of Items
Social & Instructional Language		2
Language of Language Arts		· · · · · ·
Language of Mathematics		2
Language of Science		1
Language of Social Studies		1

SPEAKING TASKS		
English Language Development Standards Score based on # of tasks student met or exceeded	Raw Score	Total # of Items
Social & Instructional		
Language Arts/Social Studies	······	·
Mathematics/Science	1	

WRITING TASKS

Post A Longitude	Linguistic Complexity		Vocabulary Usage		Language Control	
English Language Development Standards Scores based on writing rubric	Raw Score	Total Possible Points	Raw Score	Total Possible Points	Raw Score	Total Possible Points
Social & Instructional	10		-			
Language Arts		3			-	
Mathematics & Science			-			
Language Arts & Social Studies	10	l		· · · · · · · · · · · · · · · · · · ·	· · · · · ·	· · · · · · · · · · · · · · · · · · ·

Description of Proficiency Levels

- 1 Entering Knows and uses minimal social language and minimal academic language with visual and graphic support
- 2 Emerging Knovys and uses some social English and general
- academic language with visual and graphic support • 3 Developing – Knows and uses social English and some
- specific academic language with visual and graphic support
- 4 Expanding Knows and uses social English and some technical academic language
- 5 Bridging Knows and uses social English and academic language working with grade level material
- 6 Reaching Knows and uses social and academic language at the highest level measured by this test

https://www.wida.us/assessment/ACCESS/

ACCESS for ELLs Parent Report



ACCESS for ELLs [®]English Language Proficiency Test

Parent/Guardian Report

District:	Student:			
School:	State ID:	District ID:		
Grade:	Birth Date:			

Report Purpose: This report gives information about your child's level of social and academic English language proficiency. Social language is used to communicate for everyday purposes. Academic language is used to communicate the content of language arts, mathematics, science, and social studies.

Student's English Language Proficiency Level

Test Section	1 – Entering	2 – Emerging	3 – Developing	4 - Expanding	5 – Bridging					
Listening 🦻						1				
Speaking 👄										
Reading					· · · · · · ·					
Writing					1	6 - R				
Oral Language ^A (Listening and Speaking			· · · · · · · · · · · · · · · · · · ·			Reaching				
Literacy ^B (Reading and Writing)					- 1	<u> </u>				
Comprehension ^C (Listening and Reading)	<u> </u>			ī	1					
Overall Score ^D (Listening, Speaking, Reading, and Writing)	· I									
Proficiency Level		Description of	English Language	Proficiency Leve	ls	-				
1 - Entering	Knows and uses minin	nal social language and r	nin imal a cademic languag	e with visual support	1					
2 – Emerging	Knows and uses some	social English and gene	ral a cademic language wi	th visual support						
3 - Developing	Knows and uses social English and some specific academic language with visual support									
4 - Expanding	Knows and uses socia	Knows and uses social English and some technical academic language								
5 - Bridging	Knows and uses socia	Knows and uses social and academic language working with grade level material								
6 - Reaching	Knows and uses social and academic language at the highest level measured by this test									
Other Information	Test Section Is Blank – If the student was absent for this Section of the test A - Oral Language - 50% Listening + 50% Speaking - will be blank if student was absent for one or both of the Sections B - Literacy - 50% Reading + 50% Writing - will be blank if student was absent for one or both of the Sections C - Comprehension Score - 70% Reading + 30% Listening - will be blank if student was absent for one or both of the Sections D - Overall Score - 35% Reading + 35% Writing + 15% Listening * 15% Speaking - will be blank if student was absent for one or more of the Sections									



When will the student be considered English language proficient?

- In Illinois, students are "English Language Proficient" if they meet or exceed the cut off score on the annual ACCESS assessment :
 - Overall 5.0 and
 - -4.2 Reading, and
 - -4.2 Writing

English Language Proficient Students

- Parents receive ACCESS results
- "Exit" letter
 - If the student received fewer than 3 years of TBE/TPI services (not counting preK and K), the parents have to give a written permission to "exit"
- Monitoring student progress for two years after the "exit"



Division of English Language Learning

http://www.isbe.net/bilingual/default.htm

(312) 814-3850

dell@isbe.net